2009 MEDICAID MANAGED CARE ENROLLMENT REPORT SUMMARY STATISTICS AS OF JUNE 30, 2009

This report is composed annually by the Finance, Systems, and Budget Group (FSBG) of the Centers for Medicare & Medicaid Services (CMS). The Enrollment Report profiles Medicaid managed care programs on a plan-specific basis as of June 30, 2009. County level data is not collected. The information was collected from State Medicaid agencies and CMS Regional Offices. Data is presented for all States, the District of Columbia, Puerto Rico, and the Virgin Islands. Data is not presented for the following territories: Guam, Northern Mariana Islands, and American Somoa. Special Thanks to Loan Swisher and Carolyn Lawson of DSG for developing this publication and Joseph Del Pilar of DSG for designing this publication.

Please Contact Carolyn Lawson at 410-786-0704; E-mail: <u>carolyn.lawson@cms.hhs.gov</u> or Loan Swisher at 410-786-4650; E-mail: <u>loan.swisher@cms.hhs.gov</u>, if you have any questions concerning this report.

Table of Contents

Managed Care Trends (2000-2009) and National Breakout of Managed Care Entities and Enrollment charts Page	1
Total Medicaid Population (in percentages) Distribution by Year: Managed Care versus "Other" from 2004-2009 Page	2
Total Medicaid Population (in millions) Distribution by Year: Managed Care versus "Other" from 2004-2009 Page	3
Medicaid Managed Care Penetration Rates by StatePage	4
Managed Care Entity Type Enrollment by StatePage	5
Number of Managed Care Entities by State Page	6
Top 20 Medicaid Managed Care States Page	7
Regional Breakout of Medicaid Managed Care Enrollment & States with Comprehensive Health Care Reform Demonstrations Page	8
Prepaid Ambulatory Health Plans (PAHPs) and Enrollment by State Page	9
Prepaid Inpatient Health Plans (PIHPs) and Enrollment by State Page	10
Medicaid Dual Eligible Enrollment by StatePage	11
Dual Eligible Enrollment by Managed Care Entity Type Page	12
Dual Eligible Enrollment by Plan Page	13
Medicaid Managed Care Enrollment Plan level data by State Page	22
Facts Sheet (Major changes from 6/30/2008-6/30/2009)Page	75
New Medicaid Managed Care PlansPage	77
Terminated Medicaid Managed Care PlansPage	79
GlossaryPage	80

NATIONAL SUMMARY OF MEDICAID MANAGED CARE PROGRAMS AND ENROLLMENT AS OF JUNE 30, 2009

MANAGED CARE TRENDS										
YEAR	TOTAL MEDICAID POPULATION	MANAGED CARE POPULATION	OTHER POPULATION	% MANAGED CARE ENROLLMENT						
2009	50,471,859	36,202,281	14,269,578	71.73%						
2008	47,142,791	33,427,582	13,715,209	70.91%						
2007	45,962,271	29,463,098	16,499,173	64.10%						
2006	45,652,642	29,830,406	15,822,236	65.34%						
2005	45,392,325	28,575,585	16,816,740	62.95%						
2004	44,355,955	26,913,570	17,442,385	60.68%						
2003	42,740,719	25,262,873	17,477,846	59.11%						
2002	40,147,539	23,117,668	17,029,871	57.58%						
2001	36,562,567	20,773,813	15,788,754	56.82%						
2000	33,690,364	18,786,137	14,904,227	55.76%						

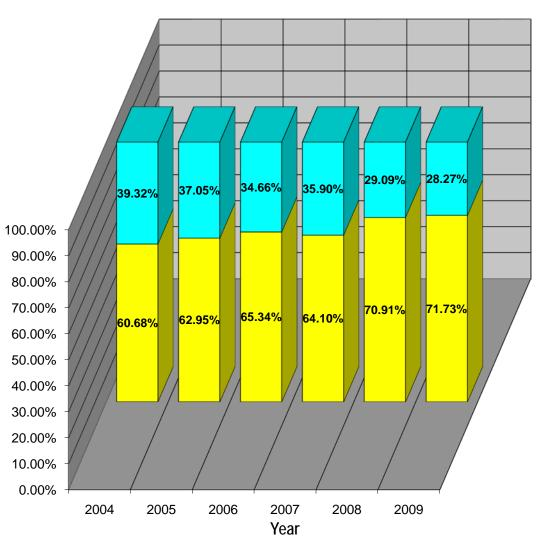
These figures represent point-in-time enrollment as of June 30th for each reporting year.

The **unduplicated** managed care enrollment figures include enrollees receiving comprehensive benefits and limited benefits. This table also provides **unduplicated** national figures for the Total Medicaid population and Other population. The statistics also include individuals enrolled in State health care reform programs that expand eligibility beyond traditional Medicaid eligibility standards.

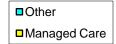
NATIONAL BREAKOUT OF MANAGED CARE ENTITIES AND ENROLLMENT AS OF JUNE 30, 2009							
MANAGED CARE ENTITY TYPE	# OF PLANS	# OF ENROLLEES					
Health Insuring Organization	4	601,662					
Commercial Managed Care Organization	159	10,284,082					
Medicaid-only Managed Care Organization	159	13,176,581					
Primary Care Case Management	36	7,275,241					
Prepaid Inpatient Health Plan	152	8,593,773					
Prepaid Ambulatory Health Plan	60	7,866,947					
Program of ALL-inclusive Care for the Elderly	67	17,091					
Other	9	2,113,534					
TOTAL	646	49,928,911					

This table provides **duplicated** figures by plan type. The total number of enrollees include 13,726,630 individuals who were individuals individuals who were enrolled in more than one managed care plan. It also includes individuals enrolled in State health care reform programs that expand eligibility beyond traditional Medicaid eligibility standards.

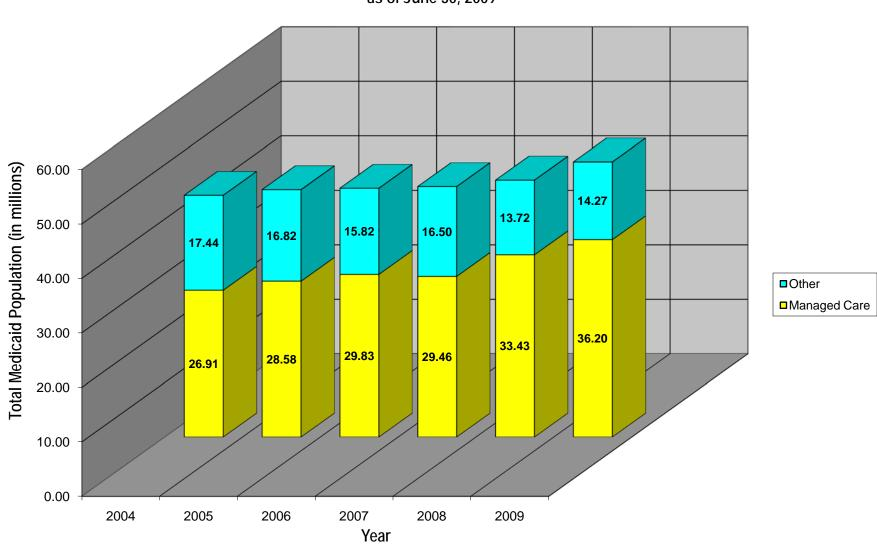
NATIONAL SUMMARY OF MEDICAID MANAGED CARE PROGRAMS AND ENROLLMENT



Total Annual Medicaid Population Distribution by Year: Managed Care v. Other as of June 30, 2009



NATIONAL SUMMARY OF MEDICAID MANAGED CARE PROGRAMS AND ENROLLMENT



3

Total Annual Medicaid Population Distribution by Year: Managed Care v. Other as of June 30, 2009

* Note: Numbers may not add up to totals due to rounding.

ROW	STATE	MEDICAID	MANAGED CARE	PERCENT IN
NUMBER		ENROLLMENT	ENROLLMENT	MANAGED CARI
1	ALABAMA	812,220	540,093	66.50%
2	ALASKA	101,702	0	0.00%
3	ARIZONA	1,223,271	1,096,365	89.63%
4	ARKANSAS	645,389	511,014	79.18%
5	CALIFORNIA	6,955,761	3,632,547	52.22%
6	COLORADO	467,556	444,819	95.14%
7	CONNECTICUT	455,878	342,784	75.19%
8	DELAWARE	170,562	126,089	73.93%
9	DISTRICT OF COLUMBIA	170,302	120,089	97.81%
10	FLORIDA	2,426,010	1,600,550	
10	GEORGIA	1,385,721	1,000,330	65.97%
11	HAWAII	235,203	228,174	92.00%
12	IDAHO	198,000	166,524	97.01%
13	ILLINOIS	2,320,700	1,278,200	84.10%
14				55.08%
	INDIANA	961,986	711,636 329,897	73.98%
16 17	IOWA KANSAS	397,823	,	82.93%
		297,290	257,464 638,083	86.60%
18 19	KENTUCKY LOUISIANA	768,777	638,083 692,048	83.00%
		1,006,842	/	68.73%
20	MAINE	280,148	178,353	63.66%
21	MARYLAND	787,366	620,024	78.75%
22	MASSACHUSETTS	1,227,109	731,123	59.58%
23	MICHIGAN	1,629,959	1,447,373	88.80%
24	MINNESOTA	675,149	426,009	63.10%
25	MISSISSIPPI	673,630	512,796	76.12%
26	MISSOURI	895,077	883,423	98.70%
27	MONTANA	84,785	56,434	66.56%
28	NEBRASKA	214,699	179,512	83.61%
29	NEVADA	213,440	178,711	83.73%
30	NEW HAMPSHIRE	124,498	96,553	77.55%
31	NEW JERSEY	968,598	725,614	74.91%
32	NEW MEXICO	464,852	344,977	74.21%
33	NEW YORK	4,422,121	2,926,950	66.19%
	NORTH CAROLINA	1,442,396	1,012,474	70.19%
35	NORTH DAKOTA	60,111	40,605	67.55%
36	OHIO	1,951,511	1,374,520	70.43%
37	OKLAHOMA	625,546	553,385	88.46%
38	OREGON	474,835	418,096	88.05%
39	PENNSYLVANIA	1,920,134	1,576,523	82.10%
40	PUERTO RICO	1,013,486	977,648	96.46%
41	RHODE ISLAND	177,981	110,584	62.13%
42	SOUTH CAROLINA	763,225	763,225	100.00%
43	SOUTH DAKOTA	107,196	85,476	79.74%
44	TENNESSEE	1,230,750	1,230,750	100.00%
45	TEXAS	3,343,241	2,161,210	64.64%
46	UTAH	238,358	204,793	85.92%
47	VERMONT	156,503	137,385	87.78%
48	VIRGIN ISLANDS	7,728	0	0.00%
49	VIRGINIA	814,820	520,773	63.91%
50	WASHINGTON	1,103,291	949,263	86.04%
51	WEST VIRGINIA	325,653	149,694	45.97%
52	WISCONSIN	1,004,704	606,509	60.37%
53	WYOMING	64,489	0	0.00%

The unduplicated Medicaid enrollment figures include individuals in State health care reform programs that expand eligibility beyond traditional Medicaid eligibility standards. The unduplicated managed care enrollment figures includes enrollees receiving comprehensive and limited benefits.

NUMBER OF MANAGED CARE ENTITY ENROLLEES BY STATE AS OF JUNE 30, 2009

		Commercial	Medicaid-only					
STATE	ню	мсо	мсо	PCCM	PIHP	РАНР	PACE	OTHER
Alabama	0	0	0	443,327	540,093	0	0	0
Alaska	0	0	0	0	0	0	0	0
Arizona	0	0	1,096,365	0	104,101	0	0	0
Arkansas	0	0	0	411,351	0	451,863	21	0
California	601,662	2,996,873	7,507	0	157	447,661	2,311	0
Colorado	0	0	44,247	22,426	463,464	0	1,421	0
Connecticut	0	83,069	259,547	168	0	0	0	0
Delaware	0	0	117,602	0	0	0	0	8,487
Dist of Columbia	0	0	96.639	0	3,593	50,174	0	0
Florida	0	684,903	249,331	455,877	700,431	341,100	329	9,392
Georgia	0	0	838,344	108,619	0	1,274,823	0	0
Hawaii	0	160,120	68,037	0	0	0	17	0
Idaho	0	0	0	166,524	0	130,338	0	0
Illinois	0	133,200	44,700	1,100,300	0	0	0	0
Indiana	0	455,565	191,413	64,189	0	0	0	469
lowa	0	0	0	170,659	329,897	0	55	0
Kansas	0	0	141,000	24,050	243,352	243,352	227	0
Kentucky	0	0	159,005	304,973	0	638,083	0	0
Louisiana	0	0	0	729,219	0	0	119	0
Maine	0	0	0	178,353	0	0	0	0
Maryland	0	0	589,540	0	0	30,346	138	0
Massachusetts	0	147,546	288,628	284,404	304,821	0	2,178	0
Michigan	0	0	1,088,815	0	1,447,373	0	387	0
Minnesota	0	375,046	50,963	0	0	0	0	0
Mississippi	0	0	0	0	0	512,796	0	0
Missouri	0	0	401,314	0	0	481,926	183	0
Montana	0	0	0	371	0	368	24	0
Nebraska	0	36,119	0	38,623	0	0	0	179,512
Nevada	0	59,381	46,921	0	0	178,711	0	0
New Hampshire	0	0	0	0	0	96,553	0	0
New Jersey	0	268,734	456,880	0	0	0	31	0
New Mexico	0	275,942	69,035	0	312,498	0	376	0
New York	0	862,624	2,013,976	16,639	24,353	0	3,210	6,148
North Carolina	0	0	0	998,909	72,734	0	50	0,140
North Dakota	0	0	0	29,339	0	2,427	25	0
Ohio	0	0	1,373,828	0	0	0	692	0
Oklahoma	0	0	0	412,473	0	553,385	49	0
Oregon	0	35,501	303,046	12,207	399,545	410,448	555	0
Pennsylvania	0	965,188	0	262,583	1,442,729	457,520	1,637	0
Puerto Rico	0	959,059	0	0	505,302	0	0	0
Rhode Island	0	46,216	74,027	0	0	41,717	164	0
South Carolina	0	0	341,782	90,136	0	763,367	407	0
South Dakota	0	0	0	85,476	0	0	0	0
Tennessee	0	0	1,159,089	0	143,322	0	309	1,909,526
Texas	0	210,066	1,218,036	732,219	306,513	54,794	889	0
Utah	0	0	0	58,484	273,016	176,036	0	0
Vermont	0	0	137,385	0	0	0	76	0
Virgin Islands	0	0	0	0	0	0	0	0
Virginia	0	312,878	153,794	54,101	0	520,773	315	0
Washington	0	581,587	0	4,495	949,263	8,386	313	0
West Virginia	0	149,694	0	14,747	0	0	0	0
Wisconsin	0	484,771	95,785	0	27,216	0	577	0
Wyoming	0	0	0	0	0	0	0	0
TOTALS			-	-	-	-		
TOTALS	601,662	10,284,082	13,176,581	7,275,241	8,593,773	7,866,947	17,091	2,113,534

This table provides duplicated figures that include enrollees receiving comprehensive and limited benefits. Total number of enrollees includes those who were enrolled in more than one managed care plan. Figures also include individuals enrolled in State health care reform programs that expand eligibility beyond traditional Medicaid eligibility standards.

NUMBER OF MANAGED CARE ENTITIES BY STATE AS OF JUNE 30, 2009

STATE	ню	Commercial MCO	Medicaid-only MCO	РССМ	PIHP	РАНР	PACE	OTHER
Alabama	0	0	0	1	2	0	0	0
Alaska	0	0	0	0	0	0	0	0
Arizona	0	0	29	0	1	0	0	0
Arkansas	0	0	0	1	0	1	1	0
California	4	23	2	0	1	13	5	0
Colorado	0	0	2	1	6	0	3	0
Connecticut	0	1	2	1	0	0	0	0
Delaware	0	0	2	0	0	0	0	1
Dist of Columbia	0	0	3	0	1	1	0	0
Florida	0	22	5	1	26	10	2	3
Georgia	0	0	3	1	0	1	0	0
Hawaii	0	4	1	0	0	0	1	0
Idaho	0	0	0	1	0	2	0	0
Illinois	0	1	2	1	0	0	0	0
Indiana	0	4	1	2	0	0	0	1
Iowa	0	0	0	1	1	0	1	0
Kansas	0	0	2	1	1	1	2	0
Kentucky	0	0	1	1	0	1	0	0
Louisiana	0	0	0	1	0	0	1	0
Maine	0	0	0	1	0	0	0	0
Maryland	0	0	7	0	0	5	1	0
Massachusetts	0	2	2	1	1	0	6	0
Michigan	0	0	14	0	18	0	4	0
Minnesota	0	6	3	0	0	0	0	0
Mississippi	0	0	0	0	0	1	0	0
Missouri	0	0	6	0	0	1	1	0
Montana	0	0	0	1	0	1	1	0
Nebraska	0	1	0	1	0	0	0	1
Nevada	0	1	1	0	0	1	0	0
New Hampshire	0	0	0	0	0	1	0	0
New Jersey	0	2	3	0	0	0	2	0
New Mexico	0	5	1	0	1	0	1	0
New York	0	21	13	4	17	0	5	1
North Carolina	0	0	0	2	1	0	2	0
North Dakota	0	0	0	1	0	1	1	0
Ohio	0	0	7	0	0	0	2	0
Oklahoma	0	0	0	2	0	1	1	0
Oregon	0	2	13	1	9	8	1	0
Pennsylvania	0	11	0	1	38	2	10	0
Puerto Rico	0	10	0	0	2	0	0	0
Rhode Island	0	2	1	0	0	1	1	0
South Carolina	0	0	6	1	0	3	2	0
South Dakota	0	0	0	1	0	0	0	0
Tennessee	0	0	6	0	2	0	1	2
Texas	0	6	13	1	1	1	2	0
Utah	0	0	0	1	11	1	0	0
Vermont	0	0	1	0	0	0	1	0
Virgin Islands	0	0	0	0	0	0	0	0
Virginia	0	3	2	1	0	1	4	0
Washington	0	8	0	1	1	1	1	0
West Virginia	0	3	0	1	0	0	0	0
Wisconsin	0	21	5	0	11	0	1	0
Wyoming	0	0	0	0	0	0	0	0
TOTALS	4	159	159	36	152	60	67	9

MEDICAID MANAGED CARE ENROLLMENT AS OF 6/30/09

STATES 1-10

Rank	States	Waiver Type	Managed Care Enrollment
1	California	1915(b), 1932(a), 1915(a), PACE	3,632,547
2	New York	1115(a), 1915(a), PACE	2,926,950
3	Texas	1915(b), 1932(a), 1915(a), 1915(b)/(c), PACE	2,161,210
4	Florida	1915(b), 1115(a), 1915(b)/(c), 1915(a)/(c), PACE	1,600,550
5	Pennsylvania	1915(b), 1915(a), 1902(a)(70), PACE	1,576,523
6	Michigan	1915(b), PACE	1,447,373
7	Ohio	1932(a), PACE	1,374,520
8	Illinois	1932(a), 1915(a)	1,278,200
9	Georgia	1932(a), 1902(a)(70)	1,274,823
10	Tennessee	1115(a), PACE	1,230,750
	Subtotal		18,503,446
	National Managed Car	e Grand Total	36,202,143
	Percentage		51.11%

STATES 11-20

11	Arizona	1115(a)	1,096,365
12	North Carolina	1915(b)/(c), 1932(a), PACE	1,012,474
13	Puerto Rico	1915(a)	977,648
14	Washington	1915(b), 1932(a), PACE	949,263
15	Missouri	1915(b), 1902(a)(70), PACE	883,423
16	South Carolina	1915(b), 1932(a), 1902(a)(70), PACE	763,225
17	Massachusetts	1115(a), PACE	731,123
18	New Jersey	1915(b), 1932(a), PACE	725,614
19	Indiana	1915(b), 1115(a)	711,636
20	Louisiana	1932(a), PACE	692,048
	Subtotal		8,542,819
	National Managed	Care Grand Total	36,202,143
	Percentage		23.60%

The **unduplicated** managed care enrollment figures include enrollees receiving comprehensive benefits and limited benefits.

REGIONAL BREAK-OUT OF MEDICAID MANAGED CARE ENROLLMENT AS OF JUNE 30, 2009

REGION	MEDICAID ENROLLMENT	MANAGED CARE ENROLLMENT	% REGION BENEFICIARIES ENROLLED IN MANAGED CARE	% NATIONAL MANAGED CARE ENROLLMENT
I - Boston	2,422,117	1,596,782	65.93%	4.41%
ll - New York	6,411,933	4,630,212	72.21%	12.79%
III - Philadelphia	4,172,314	3,143,509	75.34%	8.68%
IV - Atlanta	9,502,729	7,572,794	79.69%	20.92%
V - Chicago	8,544,009	5,844,247	68.40%	16.14%
VI - Dallas	6,085,870	4,262,634	70.04%	11.77%
VII - Kansas City	1,804,889	1,650,296	91.43%	4.56%
VIII - Denver	1,022,495	832,127	81.38%	2.30%
IX - San Francisco	8,627,675	5,135,797	59.53%	14.19%
X - Seattle	1,877,828	1,533,883	81.68%	4.24%
TOTALS	50,471,859	36,202,281	71.73%	100.00%
The unduplicated man	aged care enrollmen	t figures include enrollee	s receiving comprehensive benefits and lim	ited benefits.
This table also provide	s unduplicated Med	caid enrollment figures b	by region. The enrollment figures include ir	ndividuals
enrolled in State healt	h care reform proarc	ms that expand eliaibilit	y beyond traditional Medicaid eligibility s	tandards.

STATES WITH COMPREHENSIVE HEALTH CARE REFORM DEMONSTRATIONS AS OF JUNE 30, 2009

STATE	MEDICAID	EXPANSION	MANAGED CARE	% ENROLLED		
	ENROLLMENT	ENROLLMENT	ENROLLMENT	IN MANAGED CARE		
Arizona	1,223,271	183,789	1,096,365	89.63%		
Arkansas	645,389	3,376	511,014	79.18%		
Delaware	170,562	24,550	126,089	73.93%		
Florida	2,426,010	225,749	1,600,550	65.97%		
Hawaii	235,203	26,277	228,174	97.01%		
Indiana	961,986	44,828	711,636	73.98%		
Kentucky	768,777	0	638,083	83.00%		
Maryland	787,366	30,346	620,024	78.75%		
Massachusetts	1,227,109	115,929	731,123	59.58%		
Minnesota	675,149	68,557	426,009	63.10%		
New York	4,422,121	383,247	2,926,950	66.19%		
Oklahoma	625,546	0	553,385	88.46%		
Oregon	474,835	25,374	418,096	88.05%		
Rhode Island	177,981	20,428	110,584	62.13%		
Tennessee	1,230,750	30,667	1,230,750	100.00%		
Utah	238,358	24,022	204,793	85.92%		
Vermont	156,503	41,967	137,385	87.78%		
TOTALS	16,446,916	1,249,106	12,271,010	74.61%		

The unduplicated managed care enrollment figures include enrollees receiving comprehensive benefits and limited benefits.

This table also provides unduplicated Medicaid and Expansion enrollment figures. The enrollment figures include

individuals enrolled in State health care reform programs that expand eligibility beyond traditional Medicaid eligibility

standards.

		Number of	f Prepaie	d Ambulat	ory Health P	lans (PAHPs)	and Er	rollment	by State as of .	June 30, 2009		
State	Medical- only	Medical- only Enrollees	Mental Health	Mental Health Enrollees	Substance Use Disorders	Substance Use Disorders Enrollees	Dental	Dental Enrollees	Transportation	Transportation Enrollees	Disease Management	Disease Management Enrollees
Arkansas									1	451,863		
California							13	447,661				
District of Columbia									1	50,174		
Florida	2	71,107					2	182,199	1	70,965	5	16,829
Georgia									1	1,274,823		
Idaho	1	1,030					1	129,308				
Kansas			1	243,352								
Kentucky									1	638,083		
Maryland	5	30,346										
Montana											1	368
Mississippi									1	512,796		
Missouri									1	481,926		
Nevada									1	178,711		
New Hampshire											1	96,553
North Dakota											1	2,427
Oklahoma									1	553,385		
Oregon					1	15,615	7	394,833				
Pennsylvania						· · · ·			1	406,732	1	50,788
Rhode Island							1	41,717				
South Carolina	1	142							2	763,225		
Texas											1	54,794
Utah									1	176,036		· · ·
Virginia									1	520,773		
Washington											1	8,386
Totals	9	102,625	1	243,352	1	15,615	24	1,195,718	14	6,079,492	11	230,145

	Number of Prepaid Inpatient Health Plans (PIHPs) and Enrollment by State as of June 30, 2009											
State	# of Medical- only PIHPs	Medical-only Enrollees	# of Mental Health (MH) PIHPs	MH PIHP Enrollees	# of MH & SUD PIHPs	MH & SUD Enrollees	# of SUD PIHPs	SUD Enrollees	# of Long Term Care PIHPs	Long Term Care Enrollees		
Alabama	2	540,093										
Arizona					1	104,101						
California			1	157								
Colorado	1	15,157	5	448,307								
District of Columbia	1	3,593										
Florida	6	115,980	5	569,329					15	15122		
Iowa					1	329,897						
Kansas							1	243,352				
Massachusetts					1	304,821						
Michigan			18	1,447,373								
New Mexico			1	312,498								
New York									17	24,353		
North Carolina					1	72,734						
Oregon			9	399,545								
Pennsylvania	4	203			34	1,442,526						
Puerto Rico					2	505,302						
Tennessee	1	71,661			1	71,661						
Texas					1	306,513						
Utah	2	71,454	9	201,562								
Washington			1	949,263								
Wisconsin					2	905			9	26,311		
Totals	17	818,141	49	4,328,034	44	3,138,460	1	243,352	41	65,786		

State	Medicaid Dual Eligibles
Alabama	185,738
Alaska	12,501
Arizona	137,195
Arkansas	107,520
California	981,725
Colorado	68,718
Connecticut	83,246
Delaware	25,437
District of Columbia	19,462
Florida	544,958
Georgia	234,817
Hawaii	28,476
Idaho	25,000
Illinois	516,032
Indiana	128,779
Iowa	72,528
Kansas	64,358
Kentucky	152,054
Louisiana	162,278
Maine	84,539
Maryland	94,159
Massachusetts	233,181
Michigan	228,609
Minnesota	116,451
Mississippi	147,884
Missouri	160,535
Montana	18,904
Nebraska	32,875
Nevada	32,873
New Hampshire	24,891
New Jersey	184,158
New Mexico	60,067
New York	643,204
North Carolina	279,230
North Dakota	13,385
Ohio	267,085
Oklahoma	98,219
Oregon	
Pennsylvania	82,148
Puerto Rico	367,192 217,652
Rhode Island	
South Carolina	34,461 128,711
South Dakota	
Tennessee	17,914
Texas	257,156
Utah	559,954
Vermont	23,136
Virginia	32,384
Washington	154,209
	136,149
West Virginia Wisconsin	69,065
	160,867
Wyoming	9,050
National Total	8,520,568

DUAL ELIGIBLE ENROLLMENT AS OF JUNE 30, 2009

This table provides an unduplicated number of Medicaid dual eligibles receiving full or partial Medicaid benefits.

	MANAGED CARE ENTITY TYPES						
STATE	HIO	МСО	PCCM	PIHP	PAHP	PACE	OTHER
Arizona		93,768					
Arkansas					45,645	19	
California	113,960	82,215			14,886	2,068	
Colorado		2,788	4,786	53,278		1,356	
Dist. of Columbia		251		17	11,048		
Florida		21,668		16,776	95	319	294
Georgia					129,559		
Hawaii		25,313				13	
Idaho			15,822		1,030		
Iowa				32,222		3	
Kansas				33,252	33,252	225	
Kentucky		12,557			88,914		
Louisiana						97	
Maryland						129	
Massachusetts		153				2,047	
Michigan						370	
Minnesota		49,553					
Missouri						152	
Mississippi					69,166		
Nebraska							19,557
Nevada					38,060		
New Jersey		20,271				28	
New Mexico		31,345				355	
New York		5,291	1,019	20,917		2,626	
North Carolina			46,957	13,241		28	
North Dakota						20	
Ohio						579	
Oklahoma					98,219	46	
Oregon		30,569	905	52,344	48,956	555	
Pennsylvania		2,581	626	188,192	50,955	1,540	
Puerto Rico		216,417		33,498			
Rhode Island						153	
South Carolina			8,337		128,711	395	
Tennessee		187,246		11,056		309	193,121
Texas		86,354		1,017		826	
Utah			4,621	20,789	14,534		
Vermont		14,832				72	
Virginia					106,372	296	
Washington		519		97,637		304	
Wisconsin		9,958		36,316		499	
TOTALS	113,960	893,649	83,073	610,552	879,402	15,429	212,972

This table provides duplicated figures that include enrollees receiving comprehensive and limited benefits. Total number of enrollees includes those who were enrolled in more than one managed care plan. Figures also include invididuals enrolled in State health care reform programs that expand eligibility beyond traditional Medicaid eligibility standards.

DUAL ELIGIBLE ENROLLMENT BY PLAN AS OF 6/30/2009

State	Plan	Managed Care Entity	Enrollment
AR	Total Life Healthcare	PACE	19
AR	Non-Emergency Transportation	Transportation PAHP	45,645
AZ	AZ Physicians IPA (HP)	Medicaid-only MCO	15,360
AZ	Bridgeway Health Solution (HP)	Medicaid-only MCO	1,665
AZ	Bridgeway Health Solution (PC)	Medicaid-only MCO	2,173
AZ	Care 1st Health Plan	Medicaid-only MCO	2,834
AZ	Cochise Co. Dept. of Health Services (PC)	Medicaid-only MCO	844
	Department of Economic Security/Division of Developmental		
AZ	Disabilities (PC)	Medicaid-only MCO	4,773
AZ	Evercare Select (PC)	Medicaid-only MCO	3,117
AZ	Health Choice Arizona (HP)	Medicaid-only MCO	12,019
AZ	Maricopa County Health Plan (HP)	Medicaid-only MCO	3,250
AZ	Mercy Care Plan (HP)	Medicaid-only MCO	19,107
AZ	Mercy Care Plan (PC)	Medicaid-only MCO	6,658
AZ	Phoenix Health Plan/Community Connection (HP)	Medicaid-only MCO	9,741
AZ	Pima Health System (HP)	Medicaid-only MCO	137
AZ	Pima Health System (PC)	Medicaid-only MCO	3,559
AZ	Pinal County Long Term Care (PC)	Medicaid-only MCO	1,241
AZ	SCAN	Medicaid-only MCO	2,396
AZ	University Family Care (HP)	Medicaid-only MCO	3,983
AZ	Yavapai County Long Term Care (PC)	Medicaid-only MCO	911
CA	Access Dental Plan-LA	Dental PAHP	1,886
CA	Access Dental Plan-Sacramento	Dental PAHP	2,039
CA	Alameda Alliance for Health	Commercial MCO	3,972
CA	AltaMed Health Services Corporation	PACE	492
CA	American Health Guard-Dental Plan-LA	Dental PAHP	411
CA	Anthem Blue Cross Partnership Plan - Sacramento	Commercial MCO	2,207
CA	Anthem Blue Cross Partnership Plan-TPMP	Commercial MCO	7,880
CA	Caloptima-Orange	HIO	67,165
CA	Care 1st Health Plan/San Diego	Commercial MCO	154
CA	Care 1st Health Plan-Dental-LA	Dental PAHP	733
CA	Central Coast Alliance For Health	ню	15,153
	Coalition of Elders Independence dba Center for Elders		
CA	Independence	PACE	358
CA	Community Dental Services/Sacramento	Dental PAHP	361
CA	Community Dental Services-LA	Dental PAHP	196
CA	Community Eldercare of San Diego dba St. Paul's PACE	PACE	64
CA	Community Health Group Partnership Plan-San Diego	Commercial MCO	2,206
CA	Contra Costa Health Plan	Commercial MCO	2,129
CA	Health Net Community Solutions, Inc Sacramento	Commercial MCO	724
CA	Health Net Community Solutions, IncSan Diego	Commercial MCO	491
CA	Health Net Community Solutions, IncTPMP	Commercial MCO	7,188
CA	Health Net of CA-Dental-LA	Dental PAHP	1,097
CA	Health Net of CA-Dental-Sacramento	Dental PAHP	211
CA	Health Plan of San Joaquin	Commercial MCO	1,461
CA	Health Plan of San Mateo	*MCO/COHS	14,945

CA	Inland Empire Health Plan	Commercial MCO	5,699
CA	Kern Family Health Care	Commercial MCO	1,771
CA	KP Cal, LLC	Commercial MCO	362
CA	KP Cal, LLC - Sacramento	Commercial MCO	1,840
CA	KP Cal, LLC-San Diego	Commercial MCO	1,139
CA	LA Care Health Plan	Commercial MCO	10,856
CA	Liberty Dental Plan of CA/Sacramento	Dental PAHP	949
CA	Liberty Dental Plan of CA-LA	Dental PAHP	328
CA	Molina Healthcare of California Partner Plan, Inc Sacramento	Commercial MCO	595
CA	Molina Healthcare of California Partner Plan, Inc San Diego	Commercial MCO	903
CA	Molina Healthcare of California Partner Plan, IncTPMP	Commercial MCO	665
CA	On Lok Senior Health Services dba On Lok Lifeways	PACE	958
CA	Partnership Health Plan	HIO	16,835
CA	Positive Healthcare/AHF Healthcare Centers	Medicaid-only MCO	250
CA	Safeguard Dental-LA	Dental PAHP	1,654
CA	San Francisco Health Plan	Commercial MCO	1,457
CA	Santa Barbara San luis Obispo Regional Health Authority	HIO	14,807
CA	Santa Clara Family Health Plan	Commercial MCO	5,491
CA	Senior Care Action Network (SCAN)	Medicaid-only MCO	6,920
CA	Sutter Health sacramento Sierra dba Sutter Senior Care	PACE	196
CA	Western Dental Services-LA	Dental PAHP	2,315
CA	Western Dental Services-Sacramento	Dental PAHP	2,706
CA CO	Western Health Advantage Community Health Plan-Sacramento Access Behavioral Care	Commercial MCO Mental Health (MH) PIHP	910 9,155
co	Behavioral Healthcare, Inc.	Mental Health (MH) PIHP	9,421
co	Colorado Health Partnerships	Mental Health (MH) PHP	19,627
co	Denver Health and Hospital Authority	Medicaid-only MCO	2,788
co	Foothills Behavioral Health Partners	Mental Health (MH) PIHP	6,906
co	Northeast Behavioral Health Partnership	Mental Health (MH) PIHP	6,285
co	Primary Care Physician Program	PCCM Provider	4,786
co	Rocky Mountain Health Plan Authority	Medical-only PIHP	1,884
co	Rocky Mountain PACE	PACE	23
co	Total Long Term Care	PACE	1,215
co	VOANS PACE, Inc	PACE	118
DC	DC Chartered Health Plan, Incorporated	Medicaid-only MCO	113
DC	Health Right Incorporated	Medicaid-only MCO	42
DC	Health Services For Children with Special Needs	Medical-only PIHP	42
DC	Medical Transportation Management	Transportation PAHP	11,048
DC	Unison Health Plan of the Capital Area	Medicaid-only MCO	36
FL	Access Health Solutions (Reform)	Medical-only PIHP	467
FL	Access Health Solutions (Reform) Alzheimer's Waiver Service Provider	*Community Care for the Elderly	294
FL	And American Eldercare	Long Term Care PIHP	3,821
FL		Commercial MCO	4,765
FL	Amerigroup Amerigroup (NHD)	Long Term Care PIHP	
FL	Amerigroup (NHD) Amerigroup (Reform)	Commercial MCO	2,301 121
FL	Atlantic Dental, Inc.	Dental PAHP	94
ΓL			94

FL	Better Health (Reform)	Medical-only PIHP	25
FL	Buena Vista	Commercial MCO	469
FL	Children's Medical Services (Reform)	Medical-only PIHP	12
FL	Citrus (NHD)	Long Term Care PIHP	1,226
FL	Citrus Health Care	Commercial MCO	488
FL	First Coast Advantage (Reform)	Medical-only PIHP	570
FL	Florida PACE Centers	PACE	221
FL	Freedom Health Plan	Commercial MCO	24
FL	Freedom Health Plan (Reform)	Commercial MCO	9
FL	HealthEase	Medicaid-only MCO	3,724
FL	HealthEase (Reform)	Commercial MCO	78
FL	Healthy Palm Beaches	Medicaid-only MCO	2
FL	Hope Life Care	Long Term Care PIHP	203
FL	Hope Select Care	PACE	98
FL	Humana Family	Commercial MCO	1,584
FL	Humana Family (Reform)	Commercial MCO	172
FL	Humana Medical Plan	Long Term Care PIHP	605
FL	Humana Senior's Choice	Long Term Care PIHP	303
FL	JMH Health Plan	Commercial MCO	571
FL	Little Havana Activities and Nutrition Centers	Long Term Care PIHP	847
FL	Managed Care of North America	Dental PAHP	1
FL	Molina Health Care of Florida	Medicaid-only MCO	234
FL	Molina Health Care of Florida (Reform)	Commercial MCO	32
FL	Neighborly Care Network	Long Term Care PIHP	522
FL	NetPass (Reform)	Medical-only PIHP	251
FL	Preferred Medical Plan	Commercial MCO	416
FL	Preferred Medical Plan (Reform)	Commercial MCO	31
FL	Project Independence at Home	Long Term Care PIHP	105
FL	South Florida Community Care Network (Reform)	Medical-only PIHP	329
FL	StayWell	Commercial MCO	3,725
FL	Sunshine State Health Plan	Medicaid-only MCO	150
FL	Total Health Choice	Commercial MCO	70
FL	Total Health Choice (Reform)	Commercial MCO	199
FL	United Evercare	Commercial MCO	1,940
FL	United Health Care	Commercial MCO	2,092
FL	United Health Care (NHD)	Long Term Care PIHP	2,198
FL	United Health Care (Reform)	Commercial MCO	29
FL	United Home Care Services	Long Term Care PIHP	918
FL	Universal Health Care	Commercial MCO	285
FL	Universal Health Care (NHD)	Long Term Care PIHP	682
FL	Universal Health Care (Reform)	Commercial MCO	86
FL	Urban Jacksonville	Long Term Care PIHP	96
FL	Vista Health Plan of South Florida	Commercial MCO	372
FL	Vista Independence Plan	Long Term Care PIHP	1,233
FL	YourCare Brevard	Long Term Care PIHP	62
GA	Non-Emergency Transportation Brokerage Program	Transportation PAHP	129,559
Hi	Evercare	Commercial MCO	12,450

HI	Maui PACE	PACE	13
HI	Ohana	Commercial MCO	12,863
IA	Iowa Plan For Behavioral Health	MH/SUD PIHP	32,222
IA	Siouxland PACE	PACE	3
ID	Healthy Connections	PCCM Provider	15,822
ID	Medicare-Medicaid Coordinated Plan	Medical-only PAHP	1,030
KS	Kansas Health Solutions	Mental Health (MH) PAHP	33,252
KS	Midland Care Services	PACE	53
KS	ValueOptions-Kansas	Substance Use Disorders (SUD) PIHP	33,252
KS	Via Christi Healthcare Outreach Programs for Elders	PACE	172
KY	Human Service Transportation	Transportation PAHP	88,914
КҮ	Passport Health Plan	Medicaid-only MCO	12,557
LA	Greater New Orleans	PACE	97
MA	Elder Service Plan of Cambridge Health Alliance	PACE	178
MA	Elder Service Plan of East Boston	PACE	277
MA	Elder Service Plan of Harbor Health Services, Inc.	PACE	284
MA	Elder Service Plan of the North Shore, Inc.	PACE	595
MA	Neighborhood Health Plan	Commercial MCO	153
MA	Summit Elder Care	PACE	578
MA	Uphams Elder Service Plan	PACE	135
MD	Hopkins Elder Plus	PACE	129
MI	Care Resources	PACE	146
MI	Comprehensive Senior Care Corporation	PACE	14
MI	Henry Ford Health System-Center for Senior Independence	PACE	189
MI	Life Circles	PACE	21
MN	Blue Plus	Commercial MCO	12,801
MN	First Plan Blue	Commercial MCO	1,450
MN	Health Partners	Commercial MCO	3,845
MN	Itasca Medical Care	Medicaid-only MCO	614
MN	Medica	Commercial MCO	12,266
MN	Metropolitan Health Plan	Commercial MCO	1,371
MN	PrimeWest Health System	Medicaid-only MCO	3,319
MN	South Country Health Alliance	Medicaid-only MCO	3,544
MN	UCARE	Commercial MCO	10,343
MO	Alexian Brothers Community Services	PACE	152
MS	LogistiCare Soultions, LLC	Transportation PAHP	69,166
NC	Carolina Access	PCCM Provider	6,623
NC	Community Care of North Carolina (Access II/III)	PCCM Provider	40,334
NC	Piedmont Cardinal Health Plan	MH/SUD PIHP	13,241
NC	Piedmont Senior Care	PACE	4
NC	Elderhaus	PACE	24
ND	Northland PACE	PACE	20
NE	Magellan Behavioral Health	*Specialty Physician Case	19,557
NJ	AmeriChoice of New Jersey, Inc.	Commercial MCO	5,853
NJ	AMERIGROUP New Jersey, Inc.	Medicaid-only MCO	2,184
NJ	Health Net of New Jersey, Inc.	Medicaid-only MCO	1,490

NJ	Horizon NJ Health	Medicaid-only MCO	9,394
NJ	LIFE St. Francis	PACE	14
NJ	LIFE at Lourdes	PACE	14
NJ	University Health Plans, Inc.	Commercial MCO	1,350
NM	AMERIGROUP Community Care of New Mexico, Inc.	Commercial MCO	16,250
NM	Evercare of New Mexico	Commercial MCO	15,095
NM	Total Community Care (PACE)	PACE	355
NV	Logisticare	Transportation PAHP	38,060
NY	Affinity/Medicaid Advantage	Commercial MCO	81
NY	Amerigroup Community Connections	Long Term Care PIHP	355
NY	Broome County MC	PCCM Provider	11
NY	CCM Select	Long Term Care PIHP	1,017
NY	Comprehensive Care Management (CCM)	PACE	1,986
NY	Eddy Senior Care	PACE	97
NY	GHI/Medicaid Advantage	Commercial MCO	904
NY	Guildnet	Long Term Care PIHP	5,402
NY	GuildNet/Medicaid Advantage Plus	Long Term Care PIHP	160
NY	Health Advantage/Elant Choice	Long Term Care PIHP	129
NY	Health Now/Medicaid Advantage	Commercial MCO	165
NY	HHH Choices	Long Term Care PIHP	617
NY	HIP Health Plan/Medicaid Advantage	Commercial MCO	1,949
NY	HomeFirst	Long Term Care PIHP	2,975
NY	Independent Care Systems	Long Term Care PIHP	722
NY	Independent Living For Seniors	PACE	219
NY	Liberty Health Advantage/Medicaid Advantage	Commercial MCO	610
NY	Managed Health Inc/Medicaid Advantage	Commercial MCO	51
NY	MetroPlus/Medicaid Advantage	Commercial MCO	8
NY	Neighborhood Health Provider/Medicaid Advantage	Commercial MCO	193
NY	NYS Catholic Health Plan/Fidelis/Medicaid Advantage	Commercial MCO	229
NY	PACE CNY	PACE	309
NY	Partners In Community Care	Long Term Care PIHP	245
NY	Physician Case Management Program	PCCM Provider	1,000
NY	Senior Health Partners	Long Term Care PIHP	1,371
NY	Senior Network Health	Long Term Care PIHP	355
NY	Senior Whole Health Medicaid Advantage Plus	Long Term Care PIHP	135
NY	Senior Whole Health/ Medicaid Advantage	Commercial MCO	593
NY	Southern Tier Priority	PCCM Provider	8
NY	Total Aging in Place	Long Term Care PIHP	135
NY	Total Senior Care	PACE	15
NY	Touchstone/Prestige/Medicaid Advantage	Commercial MCO	508
NY	VNS Choice	Long Term Care PIHP	6,904
NY	VNS Choice Plus/Medicaid Advantage Plus	Long Term Care PIHP	21
NY	WellCare Advantage Plus/Medicaid Advantage Plus	Long Term Care PIHP	123
NY	WellCare Advocate	Long Term Care PIHP	251
ОН	Concordia Care	PACE	204
ОН	TriHealth Senior Link	PACE	375
OK	Cherokee Elder Care	PACE	46

ОК	SoonerRide	Transportation PAHP	98,219
OR	Accountable Behavioral Health	Mental Health (MH) PIHP	3,427
OR	Capitol Dental Care Inc.	Dental PAHP	13,921
OR	Care Oregon	Medicaid-only MCO	10,229
OR	Cascade Comprehensive Care	Medicaid-only MCO	690
OR	Central Oregon Independent Health Solutions	Medicaid-only MCO	911
OR	Clackamas County Mental Health	Mental Health (MH) PIHP	3,959
		Substance Use Disorder (SUD)	
OR	Deschutes County CDO	РАНР	2,300
OR	Doctors of the Oregon Coast South	Medicaid-only MCO	1,113
OR	Douglas County IPA	Commercial MCO	1,333
OR	FamilyCare (Mental Health)	Mental Health (MH) PIHP	995
OR	FamilyCare Health Plans	Commercial MCO	1,861
OR	Greater Oregon Behavioral Health, Inc.	Mental Health (MH) PIHP	6,206
OR	Hayden Family Dentistry	Dental PAHP	5,305
OR	Inter-Community Health Network	Medicaid-only MCO	1,893
OR	Jefferson Behavioral Health	Mental Health (MH) PIHP	7,494
OR	Kaiser Permanente Oregon Plus	Medicaid-only MCO	706
OR	Lane Care MHO	Mental Health (MH) PIHP	5,464
OR	Lane Individual Practice Association	Medicaid-only MCO	2,945
OR	Managed Dental Care of Oregon	Dental PAHP	968
OR	Marion Polk Community Health Plan	Medicaid-only MCO	3,958
OR	Mid Valley Behavioral Care Network	Mental Health (MH) PIHP	8,979
OR	Mid-Rogue Independent Practice Assoc.	Medicaid-only MCO	1,346
OR	Multicare Dental	Dental PAHP	2,438
OR	Multnomah County Verity	Mental Health (MH) PIHP	11,313
OR	Northwest Dental Services	Dental PAHP	6,498
OR	ODS Community Health Inc.	Medicaid-only MCO	300
OR	Oregon Dental Service	Dental PAHP	10,064
OR	Oregon Health Management Service	Medicaid-only MCO	433
OR	PCCM	PCCM Provider	905
OR	Providence Elder Place	PACE	555
OR	Providence Health Assurance	Medicaid-only MCO	2,040
OR	Tuality Health Care	Medicaid-only MCO	811
OR	Washington County Health (Mental Health)	Mental Health (MH) PIHP	4,507
OR	Willamette Dental	Dental PAHP	7,462
PA	Access Plus Program	PCCM Provider	626
PA	Albright LIFE	Medical-only PIHP	44
PA	AmeriChoice of Pennsylvania	Commercial MCO	271
PA	AmeriHealth HMO, Inc./AmeriHealth Mercy Health Plan	Commercial MCO	255
PA	AmeriHealth HMO, Inc./AmeriHealth Mercy Health Plan - VOL	Commercial MCO	5
PA	Community Care Behavioral Health - North Central	MH/SUD PIHP	18,939
PA	Community Care Behavioral Health - Northeast	MH/SUD PIHP	11,562
PA	Community LIFE	PACE	283
PA	Counties of Armstrong/Indiana - Value Behavioral Health of PA	MH/SUD PIHP	2,863

DUAL ELIGIBLE ENROLLMENT BY PLAN AS OF 6/30/2009

	Counties of Bedford/Somerset - Community Behavioral Healthcare		
PA	Network of Pennsylvania	MH/SUD PIHP	2,275
	Counties of Carbon/Monroe/Pike - Community Care Behavioral		
PA	Health	MH/SUD PIHP	3,401
			,
PA	Counties of Crawford/Mercer/Venango - Value Behavioral Health	MH/SUD PIHP	5,378
	Counties of Franklin/Fulton - Community Behavorial Healthcare		
PA	Network of Pennsylvania	MH/SUD PIHP	1,838
	Counties of Lycoming/Clinton - Community Behavioral Healthcare		
PA	Network of Pennsylvania	MH/SUD PIHP	2,752
PA	County of Adams - Community Care Behavioral Health	MH/SUD PIHP	849
PA	County of Allegheny - Community Care Behavioral Health	MH/SUD PIHP	19,370
PA	County of Beaver - Value Behavioral Health of PA	MH/SUD PIHP	2,841
PA	County of Berks - Community Care Behavioral Health	MH/SUD PIHP	5,020
	County of Blair County - Community Behavioral Healthcare		
PA	Network of PA	MH/SUD PIHP	2,654
PA	County of Bucks - Magellan Behavioral Health	MH/SUD PIHP	5,074
PA	County of Butler - Value Behavioral Health of PA	MH/SUD PIHP	1,991
PA	County of Cambria - Value Behavioral Health	MH/SUD PIHP	2,756
PA	County of Chester - Community Care Behavioral Health	MH/SUD PIHP	2,999
	County of Cumberland - Community Behavioral Healthcare		
PA	Network of PA, Inc.	MH/SUD PIHP	1,711
	County of Dauphin - Community Behavioral Healthcare Network of		
PA	PA, Inc.	MH/SUD PIHP	3,470
PA	County of Delaware - Magellan Behavioral Health	MH/SUD PIHP	6,516
PA	County of Erie - Value Behavioral Health	MH/SUD PIHP	4,506
PA	County of Fayette - Value Behavioral Health of PA	MH/SUD PIHP	3,776
	County of Lancaster - Community Behavioral Healthcare Network		
PA	of PA, Inc.	MH/SUD PIHP	5,288
PA	County of Lawrence - Value Behavioral Health of PA	MH/SUD PIHP	1,819
	County of Lebanon - Community Behavioral Healthcare Network of		
PA	PA, Inc.	MH/SUD PIHP	1,485
PA	County of Lehigh - Magellan Behavioral Health	MH/SUD PIHP	4,965
PA	County of Montgomery - Magellan Behavioral Health	MH/SUD PIHP	5,900
PA	County of Northampton - Magellan Behavioral Health	MH/SUD PIHP	3,333
	County of Perry - Community Behavioral Healthcare Network of		
PA	PA, Inc.	MH/SUD PIHP	456
PA	County of Philadelphia - Community Behavioral Health	MH/SUD PIHP	38,630
PA	County of Washington - Value Behavioral Health of PA	MH/SUD PIHP	3,081
PA	County of Westmoreland - Value Behavioral Health of PA	MH/SUD PIHP	5,387
PA	County of York - Community Care Behavioral Health	MH/SUD PIHP	4,265
PA	Everyday LIFE	PACE	4
PA	Gateway Health Plan, Inc.	Commercial MCO	504
PA	Gateway Health Plan, IncVOL	Commercial MCO	42
PA	Health Partners of Philadelphia	Commercial MCO	351
PA	Keystone Mercy Health Plan	Commercial MCO	526
PA	LIFE - Beaver County	PACE	114

PA	LIFE - Geisinger	PACE	96
PA	LIFE - Pittsburgh	PACE	303
PA	LIFE - University of Pennsylvania	PACE	314
PA	LIFE at Home	PACE	51
PA	LIFE Butler County	Medical-only PIHP	15
PA	LIFE Lutheran Services	PACE	14
PA	LIFE NWPA	Medical-only PIHP	27
PA	Logisticare Solutions, LLC	Transportation PAHP	50,942
PA	McKesson Health Solutions	Disease Management PAHP	13
PA	Mercy LIFE	PACE	221
PA	New Courtland LIFE	Medical-only PIHP	100
PA	Senior LIFE Johnstown	PACE	140
PA	Unison Health Plan / MedPLUS	Commercial MCO	280
PA	Unison Health Plan/MedPlus - VOL	Commercial MCO	63
PA	UPMC Health Plan, Inc./UPMC for You	Commercial MCO	277
PA	UPMC Health Plan, Inc./UPMC for You - VOL	Commercial MCO	7
PA	Value Behavioral Health of PA (Greene County)	MH/SUD PIHP	856
PR	American Health Medicare	Commercial MCO	14,134
PR	APS Healthcare	MH/SUD PIHP	22,054
PR	FHC Healthcare	MH/SUD PIHP	11,444
PR	Humana Health Plans of Puerto Rico, Inc.	Commercial MCO	14,065
PR	Humana Puerto Rico	Commercial MCO	8,338
PR	MCS Advantage	Commercial MCO	40,124
PR	MCS Health Management Options, Inc.	Commercial MCO	16,382
PR	MMM Healthcare Inc.	Commercial MCO	48,755
PR	PMC Medicare Choice	Commercial MCO	32,093
PR	Salud Dorada con Medicare	Commercial MCO	3,292
PR	Triple S	Commercial MCO	18,405
PR	Triple-S, Inc.	Commercial MCO	20,829
RI	PACE Organization of Rhode Island	PACE	153
SC	Logisticare	Transportation PAHP	128,711
SC	Palmetto SeniorCare (PACE)	PACE	367
SC	South Carolina Solutions	PCCM Provider	8,337
SC	The Oaks PACE	PACE	28
ΤN	Alexian Brothers Community Services	PACE	309
ΤN	AmeriChoice - East TN	Medicaid-only MCO	34,401
ΤN	AmeriChoice - Middle TN	Medicaid-only MCO	27,960
ΤN	AmeriChoice - West TN	Medicaid-only MCO	24,883
ΤN	AmeriGroup Community Care	Medicaid-only MCO	28,086
ΤN	Doral Dental of Tennessee, LLC	Dental Benefit Manager	347
ΤN	Premier Behavioral Systems of TN	MH/SUD PIHP	5,528
ΤN	SXC Health Solution Corperation	Pharmacy Benefit Manager	192,774
TN	Volunteer State Health Plan (Bluecare) - East	Medicaid-only MCO	45,569
TN	Volunteer State Health Plan (Bluecare) - West	Medicaid-only MCO	26,347
TN	Volunteer State Health Plan (TennCare Select)	*PIHP	5,528
ТΧ	Amerigroup (STAR+PLUS)	Medicaid-only MCO	27,021
ТΧ	Bienvivir Senior Health Service	PACE	700

ТΧ	Evercare	Medicaid-only MCO	32,312
ТΧ	Jan Werner Adult Day Care Center	PACE	126
ТΧ	Molina (STAR+Plus)	Medicaid-only MCO	10,087
ТΧ	Superior HealthPlan (STAR+Plus)	Medicaid-only MCO	16,934
ТΧ	ValueOptions	MH/SUD PIHP	1,017
UT	Bear River Mental Health	Mental Health (MH) PIHP	715
UT	Central Utah Counseling Center	Mental Health (MH) PIHP	631
UT	Davis Behavioral Health	Mental Health (MH) PIHP	1,106
UT	Four Corners Community Behavioral Health	Mental Health (MH) PIHP	488
UT	Healthy U	Medical-only PIHP	2,855
UT	Molina Healthcare of Utah (Molina)	Medical-only PIHP	2,797
UT	Non-Emergency Medical Transportation	Transportation PAHP	14,534
UT	Northeastern Counseling Center	Mental Health (MH) PIHP	366
UT	Select Access	PCCM Provider	4,621
UT	Southwest Behavioral Health Services	Mental Health (MH) PIHP	1,205
UT	Valley Mental Health	Mental Health (MH) PIHP	6,825
UT	Wasatch Mental Health	Mental Health (MH) PIHP	1,938
UT	Weber Human Services	Mental Health (MH) PIHP	1,863
VA	AllCare for Seniors	PACE	26
VA	LogistiCare Solutions	Transportation PAHP	106,372
VA	Mountain Empire	PACE	45
VA	Riverside Peninsula	PACE	104
VA	Sentara Senior Community Care	PACE	121
VT	Global Committment to Health	Medicaid-only MCO	14,832
VT	Vermont PACE	PACE	72
WA	Molina Healthcare (WMIP)	Commercial MCO	519
WA	Providence ElderPlace - Seattle	PACE	304
WA	Regional Support Network	Mental Health (MH) PIHP	97,637
WI	Abri Health Plan Medicaid HMO	Commercial MCO	8
WI	Abri Health Plan SSI	Commercial MCO	373
WI	Care Wisconsin First, Inc.	Long Term Care PIHP	2,243
WI	Care Wisconsin Health Plan, Inc. (Partnership)	Medicaid-only MCO	977
WI	Children's Community Health Plan - Medicaid HMO	Commercial MCO	1
WI	CHP-LTS, Inc.	Long Term Care PIHP	704
WI	Community Care Health Plan, Inc.	Commercial MCO	1,006
WI	Community Care, Inc.	Long Term Care PIHP	2,916
WI	Community Care of Central Wisconsin	Long Term Care PIHP	2,434
WI	Community Care Organization (PACE)	PACE	499
WI	Community Health Partnership Partnership	Commercial MCO	247
WI	Compcare (formerly Atrium Health Plan) Medicaid HMO	Commercial MCO	18
WI	Dean Health Plan Medicaid HMO	Commercial MCO	6
WI	Family Care	Long Term Care PIHP	16,912
WI	Group Health Cooperative Of Eau Claire Medicaid HMO	Commercial MCO	13
WI	Group Health Cooperative of Eau Claire County SSI	Commercial MCO	101
WI	Group Health Cooperative Of South Central WI Medicaid HMO	Commercial MCO	1
WI	Gundersen Lutheran Health Plan - Medicaid HMO	Commercial MCO	5

DUAL ELIGIBLE ENROLLMENT BY PLAN AS OF 6/30/2009

Total			2,809,037
WI	Western Wisconsin Cares	Long Term Care PIHP	2,439
WI	Unity Health Insurance Medicaid HMO	Commercial MCO	16
WI	UnitedHealthcare of WI SSI	Commercial MCO	880
WI	UnitedHealthcare of WI Medicaid HMO	Commercial MCO	111
WI	Southern Family Care Alliance	Long Term Care PIHP	771
WI	Security Health Plan Medicaid HMO	Commercial MCO	27
WI	Partnership Health Plan Inc.	Commercial MCO	1,667
WI	Northern Bridges	Long Term Care PIHP	739
WI	Network Health Plan - SSI	Commercial MCO	403
WI	Network Health Plan Medicaid HMO	Commercial MCO	40
WI	Milwaukee County Dept. on Aging	Long Term Care PIHP	6,295
WI	MercyCare Insurance Company Medicaid HMO	Commercial MCO	8
WI	Managed Health Services SSI	Medicaid-only MCO	928
WI	Managed Health Services Medicaid HMO	Medicaid-only MCO	31
WI	Lakeland Care District	Long Term Care PIHP	863
WI	Independent Care Health Plan SSI	Medicaid-only MCO	3,077
WI	Independent Care (iCare) - Medicaid HMO	Medicaid-only MCO	9
WI	Health Tradition Health Plan Medicaid HMO	Commercial MCO	5

June 30, 2009

State	Plan	Managed Care Entity	Reimbursement Arrangement	Operating Authority	Geographic Area Served	Number of Enrollees
AL	Maternity Care Program	Medical-only PIHP	Risk-based Capitation	1915(b)	Statewide	21,324
AL	Partnership Hospital Program	Medical-only PIHP	Risk-based Capitation	1915(a) - 1902(a)(4)	Statewide	518,769
AL	Patient 1st	PCCM	Fee-For-Service	1915(b)	Statewide	443,327
AR	Connect Care	PCCM	Fee-For-Service	1115	Statewide	411,351
AR	Non-Emergency Transportation	Transp PAHP	Risk-based Capitation	1915(b)	Statewide	451,863
AR	Total Life Healthcare	PACE	Risk-based Capitation	PACE	72315, 72319, 72324, 72354, 72365, 72373, 72387, 72396, 72401, 72404, 72411, 72414, 72416, 72417, 72419, 72421, 72427, 72432, 72433, 72437, 72438, 72442, 72447, 72450, 72455, 72465, 72467, 72472, 72476	21
AZ	AZ Physicians IPA (Family Planning Extension)	Medicaid MCO	Risk-based Capitation	1115	La Paz, Maricopa, Pima, Yuma	604
AZ	AZ Physicians IPA (HP)	Medicaid MCO	Risk-based Capitation	1115	LaPaz, Maricopa, Pima, Yuma	220,485
AZ	Bridgeway (Family Planning Extension)	Medicaid MCO	Risk-based Capitation	1115	Yavapai	56
AZ	Bridgeway Health Solution (HP)	Medicaid MCO	Risk-based Capitation	1115	LaPaz, Maricopa, Yuma	16,182
AZ	Bridgeway Health Solution (PC)	Medicaid MCO	Risk-based Capitation	1115	Yavapai	2,405
AZ	Care 1st Health Plan	Medicaid MCO	Risk-based Capitation	1115	Maricopa	49,355
AZ	Care 1st Health Plan (Family Planning Extension)	Medicaid MCO	Risk-based Capitation	1115	Maricopa	208
AZ	Cochise Co. Dept. of Health Services (PC)	Medicaid MCO	Risk-based Capitation	1115	Cochise, Graham, Greenlee	938
AZ	Department of Economic Security/Childrens Medical and Dental Program (Family Planning Extension)	Medicaid MCO	Risk-based Capitation	1115	Statewide	0

Blank or 0 "Number of Enrollees" indicates Plan had not been implemented as of 6/30/2009

June 30, 2009

State	Plan	Managed Care Entity	Reimbursement Arrangement	Operating Authority	Geographic Area Served	Number of Enrollees
AZ	Department of Economic Security/Childrens Medical and Dental Program (HP)	Medicaid MCO	Risk-based Capitation	1115	Statewide	9,533
AZ	Department of Economic Security/Division of Developmental Disabilities (PC)	Medicaid MCO	Risk-based Capitation	1115	Statewide	21,753
AZ	Department of Health Services (Behavioral Health)	MH/SUD PIHP	Risk-based Capitation	1115	Apache, Cochise, Coconino, Gila, Graham, Greenlee, LaPaz, Maricopa, Mohave, Navajo, Pima, Pinal, Santa Cruz, Yavapai, Yuma	104,101
AZ	Evercare Select (PC)	Medicaid MCO	Risk-based Capitation	1115	Apache, Coconino, La Paz, Maricopa, Mohave, Navajo, Yuma	3,647
AZ	Health Choice Arizona (Family Planning Extension)	Medicaid MCO	Risk-based Capitation	1115	Apache, Coconino, LaPaz, Maricopa, Mohave, Navajo, Pima, Santa Cruz, Yuma	791
AZ	Health Choice Arizona (HP)	Medicaid MCO	Risk-based Capitation	1115	Apache, Coconino, LaPaz, Maricopa, Mohave, Navajo, Pima, Santa Cruz, Yuma	177,142
AZ	Maricopa County Health Plan (Family Planning Extension)	Medicaid MCO	Risk-based Capitation	1115	Maricopa	109
AZ	Maricopa County Health Plan (HP)	Medicaid MCO	Risk-based Capitation	1115	Maricopa	51,234
AZ	Mercy Care Plan (Family Planning Extension)	Medicaid MCO	Risk-based Capitation	1115	Cochise, Graham, Greenlee, Maricopa, Pima	994
AZ	Mercy Care Plan (HP)	Medicaid MCO	Risk-based Capitation	1115	Cochise, Graham, Greenlee, Maricopa, Pima	283,456
AZ	Mercy Care Plan (PC)	Medicaid MCO	Risk-based Capitation	1115	Maricopa	8,388
AZ	Phoenix Health Plan/Community Connection (Family Planning Extension)	Medicaid MCO	Risk-based Capitation	1115	Apache, Coconino, Gila, Maricopa, Mohave, Navajo, Pima, Pinal, Yavapai	710
AZ	Phoenix Health Plan/Community Connection (HP)	Medicaid MCO	Risk-based Capitation	1115	Apache, Coconino, Gila, Maricopa, Mohave, Navajo, Pima, Pinal, Yavapai	174,038
AZ	Pima Health System (Family Planning Extension)	Medicaid MCO	Risk-based Capitation	1115	Pima	12
AZ	Pima Health System (HP)	Medicaid MCO	Risk-based Capitation	1115	Pima	2,153

Blank or 0 "Number of Enrollees" indicates Plan had not been implemented as of 6/30/2009

June 30, 2009

State	Plan	Managed Care Entity	Reimbursement Arrangement	Operating Authority	Geographic Area Served	Number of Enrollees
AZ	Pima Health System (PC)	Medicaid MCO	Risk-based Capitation	1115	Pima, Santa Cruz	4,210
AZ	Pinal County Long Term Care (PC)	Medicaid MCO	Risk-based Capitation	1115	Gila, Pinal	1,433
AZ	SCAN	Medicaid MCO	Risk-based Capitation	1115	Maricopa	2,591
AZ	University Family Care (Family Planning Extension)	Medicaid MCO	Risk-based Capitation	1115	Cochise, Gila, Graham, Greenlee, Pima, Pinal, Santa Cruz	159
AZ	University Family Care (HP)	Medicaid MCO	Risk-based Capitation	1115	Cochise, Gila, Graham, Greenlee, Pima, Pinal, Santa Cruz	62,763
AZ	Yavapai County Long Term Care (PC)	Medicaid MCO	Risk-based Capitation	1115	Yavapai	1,016
CA	Access Dental Plan-LA	Dental PAHP	Risk-based Capitation	1915(a)	Los Angeles	104,353
CA	Access Dental Plan-Sacramento	Dental PAHP	Risk-based Capitation	1915(a)	Sacramento	51,946
CA	Alameda Alliance for Health	Commercial MCO	Risk-based Capitation	1915(b), 1932(a)	Alameda	88,767
CA	AltaMed Health Services Corporation	PACE	Risk-based Capitation	PACE	LA	622
CA	American Health Guard-Dental Plan-LA	Dental PAHP	Risk-based Capitation	1915(a)	Los Angeles	16,938
CA	Anthem Blue Cross Partnership Plan - Sacramento	Commercial MCO	Risk-based Capitation	1915(b), 1932(a)	Sacramento	86,166
CA	Anthem Blue Cross Partnership Plan- TPMP	Commercial MCO	Risk-based Capitation	1915(b), 1932(a)	Alameda, Contra Costa, Fresno, San Francisco, San Joaquin, Santa Calra, Stanislaus, Tulare	349,162
CA	Caloptima-Orange	HIO	Risk-based Capitation	1915(b)	Orange	327,163
CA	Care 1st Health Plan/San Diego	Commercial MCO	Risk-based Capitation	1915(b), 1932(a)	San Diego	9,126
CA	Care 1st Health Plan-Dental-LA	Dental PAHP	Risk-based Capitation	1915(a)	Los Angeles	17,632

Blank or 0 "Number of Enrollees" indicates Plan had not been implemented as of 6/30/2009

June 30, 2009

State	Plan	Managed Care Entity	Reimbursement Arrangement	Operating Authority	Geographic Area Served	Number of Enrollees
CA	Central Coast Alliance For Health	HIO	Risk-based Capitation	1915(b)	Monterey, Santa Cruz	96,468
CA	Coalition of Elders Independence dba Center for Elders Independence	PACE	Risk-based Capitation	PACE	Alameda	413
CA	Community Dental Services/Sacramento	Dental PAHP	Risk-based Capitation	1915(b), 1932(a)	Sacramento	12,805
CA	Community Dental Services-LA	Dental PAHP	Risk-based Capitation	1915(a)	Los Angeles	4,889
CA	Community Eldercare of San Diego dba St. Paul's PACE	PACE	Risk-based Capitation	PACE	San Diego	77
CA	Community Health Group Partnership Plan-San Diego	Commercial MCO	Risk-based Capitation	1915(b), 1932(a)	San Diego	86,241
CA	Contra Costa Health Plan	Commercial MCO	Risk-based Capitation	1915(b), 1932(a)	Contra Costa	53,869
CA	Health Net Community Solutions, Inc Sacramento	Commercial MCO	Risk-based Capitation	1915(b), 1932(a)	Sacramento	34,498
CA	Health Net Community Solutions, Inc San Diego	Commercial MCO	Risk-based Capitation	1915(b), 1932(a)	San Diego	30,586
CA	Health Net Community Solutions, Inc TPMP	Commercial MCO	Risk-based Capitation	1915(b), 1932(a)	Fresno, Kern, LA, Stanislaus, Tulare	582,166
CA	Health Net of CA-Dental-LA	Dental PAHP	Risk-based Capitation	1915(a)	Los Angeles	31,247
CA	Health Net of CA-Dental-Sacramento	Dental PAHP	Risk-based Capitation	1915(a)	Sacramento	12,078
CA	Health Plan of San Joaquin	Commercial MCO	Risk-based Capitation	1915(b), 1932(a)	San Joaquin	67,793
CA	Health Plan of San Mateo	*MCO/COHS	Risk-based Capitation	1915(b)	San Mateo	52,908
CA	Inland Empire Health Plan	Commercial MCO	Risk-based Capitation	1915(b), 1932(a)	Riverside, San Bernardino	344,595
CA	Kern Family Health Care	Commercial MCO	Risk-based Capitation	1915(b), 1932(a)	Kern	100,487

Blank or 0 "Number of Enrollees" indicates Plan had not been implemented as of 6/30/2009

June 30, 2009

State	Plan	Managed Care Entity	Reimbursement Arrangement	Operating Authority	Geographic Area Served	Number of Enrollees
CA	KP Cal, LLC	Commercial MCO	Risk-based Capitation	1915(a)	Marin, Sonoma	2,328
CA	KP Cal, LLC - Sacramento	Commercial MCO	Risk-based Capitation	1915(b), 1932(a)	Sacramento	24,405
CA	KP Cal, LLC-San Diego	Commercial MCO	Risk-based Capitation	1915(b), 1932(a)	San Diego	13,085
CA	LA Care Health Plan	Commercial MCO	Risk-based Capitation	1915(b), 1932(a)	Los Angeles	763,736
CA	Liberty Dental Plan of CA/Sacramento	Dental PAHP	Risk-based Capitation	1915(b), 1932(a)	Sacramento	27,192
CA	Liberty Dental Plan of CA-LA	Dental PAHP	Risk-based Capitation	1915(b), 1932(a)	LA	7,095
CA	Molina Healthcare of California Partner Plan, Inc Sacramento	Commercial MCO	Risk-based Capitation	1915(b), 1932(a)	Sacramento	22,791
CA	Molina Healthcare of California Partner Plan, Inc San Diego	Commercial MCO	Risk-based Capitation	1915(b), 1932(a)	San Diego	53,645
CA	Molina Healthcare of California Partner Plan, IncTPMP	Commercial MCO	Risk-based Capitation	1915(b), 1932(a)	Riverside, San Bernardino	89,952
CA	On Lok Senior Health Services dba On Lok Lifeways	PACE	Risk-based Capitation	PACE	San Francisco	995
CA	Partnership Health Plan	HIO	Risk-based Capitation	1915(b)	Napa, Solano, Yolo	94,280
CA	Positive Healthcare/AHF Healthcare Centers	Medicaid MCO	Risk-based Capitation	1915(a)	Los Angeles	587
CA	Safeguard Dental-LA	Dental PAHP	Risk-based Capitation	1915(a)	Los Angeles, Riverside, San Bernardino	21,801
CA	San Francisco City & CO/Family Mosaic	*Emotional and Mental Health Support PIHP	Risk-based Capitation	1915(a)	San Francisco	157
CA	San Francisco Health Plan	Commercial MCO	Risk-based Capitation	1915(b), 1932(a)	San Francisco	34,567
CA	Santa Barbara San luis Obispo Regional Health Authority	HIO	Risk-based Capitation	1915(b)	Santa Barbara	83,751

Blank or 0 "Number of Enrollees" indicates Plan had not been implemented as of 6/30/2009

June 30, 2009

State	Plan	Managed Care Entity	Reimbursement Arrangement	Operating Authority	Geographic Area Served	Number of Enrollees
CA	Santa Clara Family Health Plan	Commercial MCO	Risk-based Capitation	1915(b), 1932(a)	Santa Clara	89,930
CA	Senior Care Action Network (SCAN)	Medicaid MCO	Risk-based Capitation	1915(a)	LA, Riverside, San Barnardino	6,920
CA	Sutter Health sacramento Sierra dba Sutter Senior Care	PACE	Risk-based Capitation	PACE	Sacramento, Yolo	204
CA	Western Dental Services-LA	Dental PAHP	Risk-based Capitation	1915(a)	Los Angeles, Riverside, Sacramento, San Bernardino	55,845
CA	Western Dental Services-Sacramento	Dental PAHP	Risk-based Capitation	1915(b), 1932(a)	Sacramento	83,840
CA	Western Health Advantage Community Health Plan-Sacramento	Commercial MCO	Risk-based Capitation	1915(b), 1932(a)	Sacramento	16,070
СО	Access Behavioral Care	Mental Health PIHP	Risk-based Capitation	1915(b)	Denver	80,507
CO	Behavioral Healthcare, Inc.	Mental Health PIHP	Risk-based Capitation	1915(b)	East Metro Denver	103,730
CO	Colorado Access	Medicaid MCO	Risk-based Capitation	1915(a)	Adams, Arapahoe, Boulder, Broomfield, Denver	2,315
со	Colorado Health Partnerships	Mental Health PIHP	Risk-based Capitation	1915(b)	Alamosa, Archuleta, Baca, Bent, Chaffee, Conejos, Costilla, Crowley, Custer, Delta, Dolores, Eagle, El Paso, Fremont, Garfield, Grand, Gunnison, Hinsdale, Huerfano, Jackson, Kiowa, La Plata, Lake, Las Animas, Mesa, Mineral, Moffat, Montezuma, Montrose, Otero, Ouray, Park, Pitkin, Prowers, Pueblo, Rio Blanco, Rio Grande, Routt, Saguache, San Juan, San Miguel, Summit, Teller	157,160
СО	Denver Health and Hospital Authority	Medicaid MCO	Risk-based Capitation	1915(a)	Adams, Arapahoe, Denver, Jefferson	41,932
СО	Foothills Behavioral Health Partners	Mental Health PIHP	Risk-based Capitation	1915(b)	Boulder, Broomfield, Clear Creek, Gilpin, Jefferson	50,500
СО	Northeast Behavioral Health Partnership	Mental Health PIHP	Risk-based Capitation	1915(b)	Cheyenne, Elbert, Kit Carson, Larimer, Lincoln, Logan, Morgan, Phillips, Sedgwick, Washington, Weld, Yuma	56,410
CO	Primary Care Physician Program	PCCM	Fee-For-Service	1932(a)	Statewide	22,426
СО	Rocky Mountain Health Plan Authority	Medical-only PIHP	Non-risk Capitation	1915(a)	Delta, Mesa, Montrose, Ouray, Rio Blanco, San Miguel	15,157

Blank or 0 "Number of Enrollees" indicates Plan had not been implemented as of 6/30/2009

June 30, 2009

State	Plan	Managed Care Entity	Reimbursement Arrangement	Operating Authority	Geographic Area Served	Number of Enrollees
со	Rocky Mountain PACE	PACE	Risk-based Capitation	PACE	El Paso	37
СО	Total Long Term Care	PACE	Risk-based Capitation	PACE	Adams, Arapahoe, Denver, Jefferson	1,263
CO	VOANS PACE, Inc	PACE	Risk-based Capitation	PACE	Delta, Montrose	121
СТ	Aetna Better Health	Commercial MCO	Risk-based Capitation	1915(b)	Statewide	83,069
СТ	Americhoice by United HealthCare	Medicaid MCO	Risk-based Capitation	1915(b)	Statewide	39,163
СТ	Community Health Network of Connecticut	Medicaid MCO	Risk-based Capitation	1915(b)	Statewide	220,384
СТ	HUSKY Primary Care	PCCM	Fee-For-Service	1915(b)	Greater Waterbury, Greater Windham	168
DC	DC Chartered Health Plan, Incorporated	Medicaid MCO	Risk-based Capitation	1932(a)	Statewide	63,915
DC	Health Right Incorporated	Medicaid MCO	Risk-based Capitation	1932(a)	Statewide	20,356
DC	Health Services For Children with Special Needs	Medical-only PIHP	Risk-based Capitation	1915(a)	Statewide	3,593
DC	Medical Transportation Management	Transp PAHP	Non-risk Capitation	1902(a)(70)	Statewide	50,174
DC	Unison Health Plan of the Capital Area	Medicaid MCO	Risk-based Capitation	1932(a)	Statewide	12,368
DE	Delaware Physicians Care, Inc	Medicaid MCO	Risk-based Capitation	1115	Statewide	78,603
DE	Diamond State Partners	*Fee for Service Model	Fee-For-Service	1115	Statewide	8,487
DE	Unison Health Plan of Delaware, Inc.	Medicaid MCO	Risk-based Capitation	1115	Statewide	38,999
FL	Access Health Solutions	Medical-only PAHP	Non-risk Capitation	1915(b)	Baker, Brevard, Broward, Clay, Duval, Flagler, Hardee, Indian River, Manatee, Martin, Nassau, Okeechobee, Orange, Osceola, Palm Beach, Polk, Seminole, St. Johns, St. Lucie, Volusia	57,539

Blank or 0 "Number of Enrollees" indicates Plan had not been implemented as of 6/30/2009

June 30, 2009

State	Plan	Managed Care Entity	Reimbursement Arrangement	Operating Authority	Geographic Area Served	Number of Enrollees
FL	Access Health Solutions (Reform)	Medical-only PIHP	FFS/Some Risk Capitation	1115	Baker, Broward, Clay, Duval, Nassau	51,260
FL	Adult Day Health Care	*Adult Day Health Care Facility	Fee-For-Service	1915(b)/(c)	Lee, Palm Beach	37
FL	AIDS Healthcare Foundation, Inc.	Disease Management PAHP	Non-risk Capitation	1915(b)	Statewide	6,015
FL	Alternative Medicine Integration	Disease Management PAHP	Non-risk Capitation	1915(b)	Hillsborough, Pasco, Pinellas	428
FL	Alzheimer's Waiver Service Provider	*Community Care for the Elderly Agencies	Fee-For-Service	1915(b)/(c)	Broward, Dade, Palm Beach, Pinellas	310
FL	American Eldercare	Long Term Care PIHP	Risk-based Capitation	1915(a)/(c)	Alachua, Brevard, Broward, Charlotte, Clay, Dade, Duval, Flagler, Hernando, Highlands, Hillsborough, Indian River, Lake, Lee, Manatee, Marion, Martin, Orange, Osceola, Palm Beach, Pasco, Pinellas, Polk, Sarasota, Seminole, St. Johns, St. Lucie, Volusia	3,821
FL	Amerigroup	Commercial MCO	Risk-based Capitation	1915(b)	Brevard, Broward, Dade, Hernando, Hillsborough, Lake, Lee, Manatee, Orange, Osceola, Pasco, Pinellas, Polk, Sarasota, Seminole, Volusia	155,880
FL	Amerigroup (NHD)	Long Term Care PIHP	Risk-based Capitation	1915(a)/(c)	Brevard, Broward, Charlotte, Citrus, Collier, Dade, Duval, Hernando, Hillsborough, Indian River, Lake, Lee, Manatee, Marion, Martin, Orange, Osceola, Palm Beach, Pasco, Pinellas, Polk, Sarasota, Seminole, St. Johns, St. Lucie, Volusia	2,301
FL	Amerigroup (Reform)	Commercial MCO	Risk-based Capitation	1115	Broward	22,262
FL	Atlantic Dental, Inc.	Dental PAHP	Risk-based Capitation	1915(b)	Dade	175,971
FL	Better Health (Reform)	Medical-only PIHP	FFS w/Some Risk Capitation	1115	Broward County	4,410
FL	Buena Vista	Commercial MCO	Risk-based Capitation	1915(b)	Broward, Dade, Gadsden, Hendry, Jefferson, Leon, Liberty, Madison, Wakulla	20,981
FL	Caremark	Disease Management PAHP	Non-risk Capitation	1915(b)	Statewide	85

Blank or 0 "Number of Enrollees" indicates Plan had not been implemented as of 6/30/2009

June 30, 2009

State	Plan	Managed Care Entity	Reimbursement Arrangement	Operating Authority	Geographic Area Served	Number of Enrollees
FL	Children's Medical Services (Reform)	Medical-only PIHP	FFS/Some Risk Capitation	1115	Broward, Duval	5,484
FL	Citrus (NHD)	Long Term Care PIHP	Risk-based Capitation	1915(a)/(c)	Alachua, Brevard, Broward, Citrus, Dade, Duval, Hernando, Hillsborough, Lake, Manatee, Marion, Orange, Osceola, Palm Beach, Pasco, Pinellas, Polk, Sarasota, Seminole, Volusia	1,226
FL	Citrus Health Care	Commercial MCO	Risk-based Capitation	1915(b)	Hillsborough, Lake, Orange, Osceola, Pasco, Pinellas, Polk, Seminole	27,039
FL	Commission for the Transportation of the Disadvantaged	Transp PAHP	Flat Rate per Ride	1915(b)	Statewide	70,965
FL	First Coast Advantage (Reform)	Medical-only PIHP	FFS/Some Risk Capitation	1115	Duval	29,032
FL	Florida Health Partners, Inc.	Mental Health PIHP	Risk-based Capitation	1915(b)	Hillsborough, Lee, Osceola, Pasco	188,934
FL	Florida PACE Centers	PACE	Risk-based Capitation	PACE	33125, 33127, 33128, 33129, 33130, 33131, 33132, 33135, 33136, 33137, 33138, 33139, 33140, 33141, 33142, 33147, 33150, 33154, 33161, 33167, 33168, 33181	231
FL	Freedom Health Plan	Commercial MCO	Risk-based Capitation	1915(b)	Dade, Palm Beach	2,191
FL	Freedom Health Plan (Reform)	Commercial MCO	Risk-based Capitation	1115	Broward	1,022
FL	HealthEase	Medicaid MCO	Risk-based Capitation	1915(b)	Brevard, Broward, Calhoun, Citrus, Dade, Duval, Escambia, Gadsden, Highlands, Hillsborough, Jefferson, Lake, Leon, Liberty, Madison, Manatee, Marion, Martin, Orange, Osceola, Palm Beach, Pasco, Pinellas, Polk, Putnam, Santa Rosa, Sarasota, Seminole, Volusia, Wakulla	179,142
FL	HealthEase (Reform)	Commercial MCO	Risk-based Capitation	1115	Duval	23,508
FL	HealthierFlorida (Pfizer Health Solutions, Inc.)	Disease Management PAHP	Non-risk Capitation	1915(b)	Statewide	10,171
FL	Healthy Palm Beaches	Medicaid MCO	Risk-based Capitation	1915(b)	Palm Beach	7,833
FL	Hemophilia of the Sunshine State	Disease Management PAHP	Non-risk Capitation	1915(b)	Statewide	130

Blank or 0 "Number of Enrollees" indicates Plan had not been implemented as of 6/30/2009

June 30, 2009

State	Plan	Managed Care Entity	Reimbursement Arrangement	Operating Authority	Geographic Area Served	Number of Enrollees
FL	Hope Life Care	Long Term Care PIHP	Risk-based Capitation	1915(a)/(c)	Charlotte, Collier, Hendry, Lee	203
FL	Hope Select Care	PACE	Risk-based Capitation	PACE	Lee	98
FL	Humana Family	Commercial MCO	Risk-based Capitation	1915(b)	Broward, Dade, Palm Beach	36,703
FL	Humana Family (Reform)	Commercial MCO	Risk-based Capitation	1115	Broward	15,063
FL	Humana Medical Plan	Long Term Care PIHP	Risk-based Capitation	1915(a)/(c)	Broward, Dade, Duval, Flagler, Hillsborough, Manatee, Nassau, Orange, Osceola, Palm Beach, Pasco, Pinellas, Polk, Sarasota, Seminole, St. Johns, Volusia	605
FL	Humana Senior's Choice	Long Term Care PIHP	Risk-based Capitation	1915(a)/(c)	Brevard, Broward, Dade, Indian River, Martin, Okeechobee, Palm Beach, St. Lucie	303
FL	JMH Health Plan	Commercial MCO	Risk-based Capitation	1915(b)	Dade	15,200
FL	Lakeview Center, Inc.	Mental Health PIHP	Risk-based Capitation	1915(b)	Escambia	31,116
FL	Little Havana Activities and Nutrition Centers	Long Term Care PIHP	Risk-based Capitation	1915(a)/(c)	Broward, Dade, Palm Beach	847
FL	Magellan Behavioral Health of Florida	Mental Health PIHP	Risk-based Capitation	1915(b)	Dade, Leon, Palm Beach, Volusia	213,091
FL	Managed Care of North America	Dental PAHP	Risk-based Capitation	1915(b)	Dade	6,228
FL	MediPass	PCCM	Fee-For-Service	1915(b)	Statewide	455,877
FL	Molina Health Care of Florida	Medicaid MCO	Risk-based Capitation	1915(b)	Broward (Reform), Dade, Hillsborough, Palm Beach, Pasco, Pinellas, Polk	23,731
FL	Molina Health Care of Florida (Reform)	Commercial MCO	Risk-based Capitation	1115	Broward County	5,023
FL	Neighborly Care Network	Long Term Care PIHP	Risk-based Capitation	1915(a)/(c)	Brevard, Broward, Citrus, Dade, Hernando, Hillsborough, Indian River, Manatee, Martin, Orange, Osceola, Palm Beach, Pasco, Pinellas, Polk, Sarasota, Seminole, St. Lucie	522

June 30, 2009

State	Plan	Managed Care Entity	Reimbursement Arrangement	Operating Authority	Geographic Area Served	Number of Enrollees
FL	NetPass	Medical-only PAHP	Risk-based Capitation	1915(b)	Baker, Brevard, Broward, Clay, Duval, Flagler, Hardee, Indian River, Manatee, Martin, Nassau, Okeechobee, Orange, Osceola, Palm Beach, Polk, Seminole, St. Johns, St. Lucia, Volusia	13,568
FL	NetPass (Reform)	Medical-only PIHP	FFS/Some Risk Capitation	1115	Broward	8,002
FL	North Florida Behavioral Health Partnership	Mental Health PIHP	Risk-based Capitation	1915(b)	Alachua	88,856
FL	Preferred Medical Plan	Commercial MCO	Risk-based Capitation	1915(b)	Broward, Dade	14,512
FL	Preferred Medical Plan (Reform)	Commercial MCO	Risk-based Capitation	1115	Broward	2,735
FL	Prestige Health Choice	Medicaid MCO	Risk-based Capitation	1915(b)	Dade, Hillsborough, Lee, Pinellas	16,327
FL	Project Independence at Home	Long Term Care PIHP	Risk-based Capitation	1915(a)/(c)	Dade	105
FL	Provider Service Network	*Shared Savings Model	FFS/Some Risk Capitation	1915(b)	Dade	9,045
FL	Public Health Trust of Dade County	Mental Health PIHP	Risk-based Capitation	1915(b)	Dade	47,332
FL	South Florida Community Care Network (Reform)	Medical-only PIHP	FFS/Some Risk Capitation	1115	Broward	17,792
FL	StayWell	Commercial MCO	Risk-based Capitation	1915(b)	Brevard, Broward, Dade, Hernando, Hillsborough, Lee, Manatee, Orange, Osceola, Palm Beach, Pasco, Pinellas, Polk, Sarasota, Seminole, St. Lucie, Sumter	178,605
FL	Sunshine State Health Plan	Medicaid MCO	Risk-based Capitation	1915(b)	Dade, Hillbourough, Pasco, Pinellas	22,298
FL	Total Health Choice	Commercial MCO	Risk-based Capitation	1915(b)	Broward, Dade	2,753
FL	Total Health Choice (Reform)	Commercial MCO	Risk-based Capitation	1115	Broward	18,819
FL	United Evercare	Commercial MCO	Risk-based Capitation	1915(b)	Broward, Dade	2,126

Blank or 0 "Number of Enrollees" indicates Plan had not been implemented as of 6/30/2009

June 30, 2009

State	Plan	Managed Care Entity	Reimbursement Arrangement	Operating Authority	Geographic Area Served	Number of Enrollees
FL	United Health Care	Commercial MCO	Risk-based Capitation	1915(b)	Brevard, Broward, Citrus, Dade, Duval, Hernando, Highlands, Hillsborough, Lake, Manatee, Marion, Osceola, Palm Beach, Pasco, Pinellas, Polk, Seminole, Volusia	80,591
FL	United Health Care (NHD)	Long Term Care PIHP	Risk-based Capitation	1915(a)/(c)	Brevard, Broward, Charlotte, Citrus, Dade, Duval, Hernando, Hillsborough, Lake, Lee, Manatee, Marion, Orange, Osceola, Palm Beach, Pasco, Pinellas, Polk, Sarasota, Seminole, St. Johns, Volusia	2,198
FL	United Health Care (Reform)	Commercial MCO	Risk-based Capitation	1115	Baker, Clay, Duval, Nassau	10,815
FL	United Home Care Services	Long Term Care PIHP	Risk-based Capitation	1915(a)/(c)	Dade	918
FL	Universal Health Care	Commercial MCO	Risk-based Capitation	1915(b)	Dade, Gadsden, Hernando, Hillsborough, Jefferson, Leon, Manatee, Palm Beach, Pasco, Pinellas, Polk, Sarasota, Wakulla	23,127
FL	Universal Health Care (NHD)	Long Term Care PIHP	Risk-based Capitation	1915(a)/(c)	Brevard, Charlotte, Citrus, Clay, Collier, Dade, Hernando, Hillsborough, Lake, Lee, Manatee, Marion, Orange, Osceola, Palm Beach, Pasco, Pinellas, Polk, Sarasota, Seminole	682
FL	Universal Health Care (Reform)	Commercial MCO	Risk-based Capitation	1115	Broward, Duval	7,003
FL	Urban Jacksonville	Long Term Care PIHP	Risk-based Capitation	1915(a)/(c)	Clay, Duval, St. Johns	96
FL	Vista Health Plan of South Florida	Commercial MCO	Risk-based Capitation	1915(b)	Dade	18,945
FL	Vista Independence Plan	Long Term Care PIHP	Risk-based Capitation	1915(a)/(c)	Broward, Dade, Palm Beach	1,233
FL	YourCare Brevard	Long Term Care PIHP	Risk-based Capitation	1915(a)/(c)	Brevard	62
GA	Amerigroup Community Care	Medicaid MCO	Risk-based Capitation	1932(a)	Atlanta Region, East Region, North Region, Southeast Region	177,441
GA	Georgia Better Health Care	PCCM	Fee-For-Service	1932(a)	Statewide	108,619
GA	Non-Emergency Transportation Brokerage Program	Transp PAHP	Risk-based Capitation	1902(a)(70)	Statewide	1,274,823
GA	Peach State Health Plan	Medicaid MCO	Risk-based Capitation	1932(a)	Atlanta Region, Central Region, Southwest Region	239,247

Blank or 0 "Number of Enrollees" indicates Plan had not been implemented as of 6/30/2009

June 30, 2009

State	Plan	Managed Care Entity	Reimbursement Arrangement	Operating Authority	Geographic Area Served	Number of Enrollees
GA	WellCare	Medicaid MCO	Risk-based Capitation	1932(a)	Atlanta Region, Central Region, East Region, North Region, Southeast Region, Southwest Region	421,656
н	Aloha Care	Medicaid MCO	Risk-based Capitation	1115	Statewide	68,037
н	Evercare	Commercial MCO	Risk-based Capitation	1115	Statewide	18,494
н	HMSA-Medical	Commercial MCO	Risk-based Capitation	1115	Big Island, Kauai, Oahu	97,164
HI	Kaiser Permanente	Commercial MCO	Risk-based Capitation	1115	Maui, Oahu	22,223
н	Maui PACE	PACE	Risk-based Capitation	PACE	Maui	17
HI	Ohana	Commercial MCO	Risk-based Capitation	1115	Maui	22,239
IA	Iowa Plan For Behavioral Health	MH/SUD PIHP	Risk-based Capitation	1915(b)	Statewide	329,897
ΙΑ	Medipass	PCCM	Fee-For-Service	1932(a)	Adair, Adams, Allamakee, Appanoose, Audubon, Benton, Black Hawk, Boone, Bremer, Buchanan, Buena Vista, Butler, Calhoun, Carroll, Cass, Cedar, Cerro Gordo, Cherokee, Chickasaw, Clarke, Clay, Clayton, Clinton, Crawford, Dallas, Davis, Decatur, Delaware, Dickinson, Dubuque, Emmet, Fayette, Floyd, Franklin, Fremont, Greene, Grundy, Guthrie, Hamilton, Hancock, Hardin, Harrison, Henry, Howard, Humboldt, Ida, Jackson, Jasper, Jefferson, Johnson, Jones, Keokuk, Kossuth, Lee, Linn, Lucas, Lyon, Madison, Mahaska, Marion, Marshall, Mills, Mitchell, Monona, Monroe, Montgomery, Muscatine, O'Brien, Osceola, Page, Palo Alto, Plymouth, Pocahontas, Polk, Pottawattamie, Sac, Scott, Shelby, Sioux, Story, Tama, Taylor, Union, Van Buren, Warren, Wayne, Webster, Winnebago, Winneshiek, Woodbury, Worth, Wright	170,659
IA	Siouxland PACE	PACE	Risk-based Capitation	PACE	Cherokee, Ida, Monona, Plymouth, Sioux, Woodbury	55
ID	Blue Cross of Idaho	Dental PAHP	Risk-based Capitation	1937	Statewide	129,308
ID	Healthy Connections	PCCM	Fee-for-Service	1937	Statewide	166,524

Blank or 0 "Number of Enrollees" indicates Plan had not been implemented as of 6/30/2009

June 30, 2009

State	Plan	Managed Care Entity	Reimbursement Arrangement	Operating Authority	Geographic Area Served	Number of Enrollees
ID	Medicare-Medicaid Coordinated Plan	Medical-only PAHP	Risk-based Capitation	1937	Ada, Bannock, Benewah, Boise, Bonner, Bonneville, Boundary, Canyon, Caribou, Cassia, Gem, Jefferson, Kootenai, Latah, Madison, Minidoka, Nez Perce, Oneida, Owyhee, Payette, Power, Shoshone, Twin Falls, Washington	1,030
IL	Family Health Network	Medicaid MCO	Risk-based Capitation	1915(a)	Cook	44,500
IL	Harmony Health Plan	Commercial MCO	Risk-based Capitation	1915(a)	Cook, Jackson, Kane, Madison, Perry, Randolph, St. Clair, Washington, Williamson	133,200
IL	Illinois Health Connect	PCCM	Fee-For-Service	1932(a)	Statewide	1,100,300
IL	Meridian Health Plan	Medicaid MCO	Risk-based Capitation	1915(a)	Adams, Brown, Henry, Mercer, Pike, Rock Island, Scott	200
IN	Advantage Health Solutions-Care Select	PCCM	Fee-For-Service	1915(b)	Statewide	28,691
IN	Anthem-Healthy Indiana Plan	Commercial MCO	Risk-based Capitation	1115	Statewide	29,232
IN	Anthem-Hoosier Healthwise	Commercial MCO	Risk-based Capitation	1115, 1915(b)	Statewide	148,426
IN	Enhanced Services Plan (ESP)-Healthy Indiana Plan	*High Risk Plan	Fee-For-Service	1115	Statewide	469
IN	Managed Health Services (MHS)-Hoosier Healthwise	Medicaid MCO	Risk-based Capitation	1115, 1915(b)	Statewide	191,413
IN	MDwise-Care Select	PCCM	Fee-For-Service	1915(b)	Statewide	35,498
IN	MDwise-Healthy Indiana Plan	Commercial MCO	Risk-based Capitation	1115	Statewide	15,127
IN	MDwise-Hoosier Healthwise	Commercial MCO	Risk-based Capitation	1115, 1915(b)	Statewide	262,780
KS	Children's Mercy's Family Health Partners	Medicaid MCO	Risk-based Capitation	1932(a)	Region 1 (NE/NCentral KS), Region 2 (SE/SCentral KS)	93,316
KS	HealthConnect Kansas	PCCM	Fee-For-Service	1932(a)	Statewide	24,050
KS	Kansas Health Solutions	Mental Health PAHP	Non-risk Capitation	1915(b)/(c)	Statewide	243,352
KS	Midland Care Services	PACE	Risk-based Capitation	PACE	Dogulas, Jackson, Jeffferson, Osage, Pottawatomie, Shawnee, Wabaunsee	54

Blank or 0 "Number of Enrollees" indicates Plan had not been implemented as of 6/30/2009

June 30, 2009

State	Plan	Managed Care Entity	Reimbursement Arrangement	Operating Authority	Geographic Area Served	Number of Enrollees
KS	UniCare Health Plan of Kansas, Inc.	Medicaid MCO	Risk-based Capitation	1932(a)	Statewide	47,684
KS	ValueOptions-Kansas	Substance Use Disorders PIHP	Risk-based Capitation	1915(b)/(c)	Statewide	243,352
KS	Via Christi Healthcare Outreach Programs for Elders	PACE	Risk-based Capitation	PACE	Sedgwick	173
KY	Human Service Transportation	Transp PAHP	Risk-based Capitation	1902(a)(70)	Statewide	638,083
KY	Kentucky Patient Access and Care (KenPAC)	PCCM	Fee-For-Service	1932(a)	Statewide	304,973
KY	Passport Health Plan	Medicaid MCO	Risk-based Capitation	1115	Jefferson County (Louisville) Kentucky and 15 surrounding counties	159,005
LA	Community Care	PCCM	Fee-For-Service	1932(a)	Statewide	729,219
LA	Greater New Orleans	PACE	Risk-based Capitation	PACE	70001, 70002, 70003, 70005, 70006, 70032, 70043, 70053, 70112, 70113, 70114, 70115, 70116, 70117, 70118, 70119, 70121, 70122, 70124, 70125, 70126, 70127, 70128, 70129, 70130, 70131	119
MA	Boston Medical Center HealthNet Plan	Medicaid MCO	Risk-based Capitation	1115	Boston/Greater Boston Region, Central Region, Southern Region, Western Region	181,342
MA	Elder Service Plan of Cambridge Health Alliance	PACE	Risk-based Capitation	PACE	Allston, Cambridge, Somerville	194
MA	Elder Service Plan of East Boston	PACE	Risk-based Capitation	PACE	East Boston	297
MA	Elder Service Plan of Harbor Health Services, Inc.	PACE	Risk-based Capitation	PACE	Greater Boston	293
MA	Elder Service Plan of the North Shore, Inc.	PACE	Risk-based Capitation	PACE	Northeastern MA	652
MA	Fallon Community Health Plan	Commercial MCO	Risk-based Capitation	1115	Central Region	12,259
MA	MA Behavioral Health Partnership	MH/SUD PIHP	Risk-based Capitation	1115	Statewide	304,821
MA	Neighborhood Health Plan	Commercial MCO	Risk-based Capitation	1115	Boston/Greater Region, Central/Western Region, Northeast/Southeast Region	135,287

Blank or 0 "Number of Enrollees" indicates Plan had not been implemented as of 6/30/2009

June 30, 2009

State	Plan	Managed Care Entity	Reimbursement Arrangement	Operating Authority	Geographic Area Served	Number of Enrollees
MA	Network Health	Medicaid MCO	Risk-based Capitation	1115	Boston/Greater Boston Region, Central/Western Region, Northeast/Southeast Region	107,286
MA	Primary Care Clinician Plan	PCCM	Fee-For-Service	1115	Statewide	284,404
MA	Summit Elder Care	PACE	Risk-based Capitation	PACE	Worchester	592
MA	Uphams Elder Service Plan	PACE	Risk-based Capitation	PACE	Boston	150
MD	AMERIGROUP - PAC	Medical-only PAHP	Risk-based Capitation	1115	Statewide except for Allegany and Washington Count	624
MD	AMERIGROUP Maryland Inc.	Medicaid MCO	Risk-based Capitation	1115	Statewide except Allegany and Wahington Counties	182,360
MD	Hopkins Elder Plus	PACE	Risk-based Capitation	PACE	21052, 21202, 21205, 21206, 21213, 21214, 21218, 21219, 21220, 21221, 21222, 21224, 21227, 21231, 21237	138
MD	JAI Medical System	Medicaid MCO	Risk-based Capitation	1115	Baltimore City, Baltimore County	11,012
MD	JAI Medical Systems - PAC	Medical-only PAHP	Risk-based Capitation	1115	Baltimore City, Baltimore County	6,136
MD	Maryland Physicians Care	Medicaid MCO	Risk-based Capitation	1115	Statewide except Cecil County	100,608
MD	Maryland Physicians Care - PAC	Medical-only PAHP	Risk-based Capitation	1115	Statewide	11,128
MD	Medstar Family Choice	Medicaid MCO	Risk-based Capitation	1115	Anne Arundel North, Baltimore City, Baltimore County, Harford	24,795
MD	Priority Partners - PAC	Medical-only PAHP	Risk-based Capitation	1115	Statewide	3,640
MD	Priority Partners MCO	Medicaid MCO	Risk-based Capitation	1115	Statewide except North and East Baltimore County and Cecil County	143,839
MD	The Diamond Plan	Medicaid MCO	Risk-based Capitation	1115	Baltimore City, Baltimore County, Cecil, Harford	7,870
MD	United Health Care	Medicaid MCO	Risk-based Capitation	1115	Statewide	119,056

Blank or 0 "Number of Enrollees" indicates Plan had not been implemented as of 6/30/2009

June 30, 2009

State	Plan	Managed Care Entity	Reimbursement Arrangement	Operating Authority	Geographic Area Served	Number of Enrollees
MD	United HealthCare - PAC	Medical-only PAHP	Risk-based Capitation	1115	Statewide	8,818
ME	MaineCare Primary Care Case Management	PCCM	Fee-For-Service	1932(a)	Statewide	178,353
MI	Access Alliance of Michigan	Mental Health PIHP	Risk-based Capitation	1915(b)	Arenac, Bay, Huron, Montcalm, Shiawassee, Tuscola	54,216
MI	BlueCaid of Michigan	Medicaid MCO	Risk-based Capitation	1915(b)	Livingston, Washtenaw, Wayne	20,128
MI	Care Resources	PACE	Capitation	PACE	Kent	154
MI	CareSource of Michigan	Medicaid MCO	Risk-based Capitation	1915(b)	Alcona, Allegan, Alpena, Antrim, Arenac, Benzie, Berrien, Calhoun, Cass, Charlevoix, Cheboygan, Crawford, Genesee, Gladwin, Grand Traverse, Ionia, Iosco, Kalamazoo, Kalkaska, Kent, Lake, Leelanau, Manistee, Mason, Mecosta, Missaukee, Montmorency, Newaygo, Oceana, Ogemaw, Osceola, Oscoda, Ottawa, Presque Isle, Roscommon, Saginaw, St. Joseph, Van Buren	48,143
MI	CMH Affiliation of Mid-Michigan	Mental Health PIHP	Risk-based Capitation	1915(b)	Benzie, Clinton, Eaton, Gratiot, Ingham, Ionia, Manistee, Newago	84,957
MI	CMH for Central Michigan	Mental Health PIHP	Risk-based Capitation	1915(b)	Clare, Gladwin, Isabella, Mecosta, Midland, Osceola	39,138
MI	CMHSA Network of West Michigan	Mental Health PIHP	Risk-based Capitation	1915(b)	Kent	88,718
MI	Comprehensive Senior Care Corporation	PACE	Risk-based Capitation	PACE	Calhoun	18
MI	Detroit-Wayne County CMH Agency	Mental Health PIHP	Risk-based Capitation	1915(b)	Wayne	400,370
MI	Genesee County CMH Services	Mental Health PIHP	Risk-based Capitation	1915(b)	Genesee	84,805
MI	Great Lakes Health Plan	Medicaid MCO	Risk-based Capitation	1915(b)	Allegan, Berrien, Branch, Calhoun, Cass, Hillsdale, Huron, Jackson, Kalamazoo, Lenawee, Livingston, Macomb, Oakland, Saginaw, Sanilac, St. Clair, St. Joseph, Tuscola, Van Buren, Wayne	193,811

June 30, 2009

State	Plan	Managed Care Entity	Reimbursement Arrangement	Operating Authority	Geographic Area Served	Number of Enrollees
МІ	Health Plan of Michigan	Medicaid MCO	Risk-based Capitation	1915(b)	Allegan, Barry, Berrien, Branch, Calhoun, Cass, Clinton, Crawford, Eaton, Genesee, Hillsdale, Huron, Jackson, Kalamazoo, Kent, Lenawee, Livingston, Macomb, Manistee, Mason, Mecosta, Monroe, Montcalm, Muskegon, Newago, Oakland, Oceana, Ogemaw, Osceola, Oscoda, Otsego, Ottawa, Roscommon, Saginaw, Sanilac, Shiawassee, St. Clair, St. Joseph, Tuscola, Van Buren, Wayne	202,710
MI	HealthPlus Partners, Inc.	Medicaid MCO	Risk-based Capitation	1915(b)	Bay, Genesee, Lapeer, Saginaw, Shiawassee, Tuscola	67,721
MI	Healthy Kids Dental	Dental PAHP	Risk-based Capitation	1915(b)	Alcona, Alger, Allegan, Alpena, Antrim, Arenac, Baraga, Barry, Benzie, Branch, Charlevoix, Cheboygan, Chippewa, Clare, Clinton, Crawford, Delta, Dickinson, Eaton, Emmet, Genesee, Gladwin, Gogebic, Gratiot, Hillsdale, Houghton, Huron, Ionia, Iosco, Iron, Isabella, Kalkaska, Keweenaw, Lake, Lapeer, Leelanau, Lenawee, Livingston, Luce, Mackinac, Manistee, Marquette, Menominee, Midland, Missaukee, Monroe, Montmorency, Ogemaw, Ontonagon, Oscoda, Otsego, Presque Isle, Roscommon, Saginaw, Sanilac, Schoolcraft, Shiawassee, St. Clair, St. Joseph, Tuscola, Van Buren	295,794
MI	Henry Ford Health System-Center for Senior Independence	PACE	Risk-based Capitation	PACE	48201, 48202, 48203, 48204, 48205, 48206, 48207, 48208, 48209, 48210, 48211, 48212, 48213, 48214, 48215, 48216, 48217, 48218, 48219, 48221, 48223, 48224, 48225, 48226, 48227, 48228, 48229, 48230, 48234, 48235, 48236, 48238, 48239, 48240	194
MI	Lakeshore Behavioral Health Alliance	Mental Health PIHP	Risk-based Capitation	1915(b)	Muskegon, Ottawa	58,964
MI	Life Circles	PACE	Risk-based Capitation	PACE	Muskegon, Ottawa	21
MI	LifeWays	Mental Health PIHP	Risk-based Capitation	1915(b)	Hillsdale, Jackson	31,591
MI	Macomb County CMH Services	Mental Health PIHP	Risk-based Capitation	1915(b)	Macomb	87,717
MI	McLaren Health Plan	Medicaid MCO	Risk-based Capitation	1915(b)	Arenac, Bay, Clinton, Crawford, Eaton, Genesee, Gratiot, Ingham, Ionia, Isabella, Lapeer, Macomb, Montcalm, Oakland, Ogemaw, Oscoda, Roscommon, Saginaw, Shiawassee, Tuscola	71,083
MI	Midwest Health Plan	Medicaid MCO	Risk-based Capitation	1915(b)	Livingston, Macomb, Oakland, St. Clair, Washtenaw, Wayne	66,934

Blank or 0 "Number of Enrollees" indicates Plan had not been implemented as of 6/30/2009

June 30, 2009

State	Plan	Managed Care Entity	Reimbursement Arrangement	Operating Authority	Geographic Area Served	Number of Enrollees
МІ	Molina Healthcare of Michigan	Medicaid MCO	Risk-based Capitation	1915(b)	Alcona, Allegan, Arenac, Bay, Benzie, Clare, Crawford, Genesee, Gladwin, Gratiot, Huron, Ionia, Iosco, Isabella, Kent, Lake, Macomb, Manistee, Mason, Mecosta, Midland, Missaukee, Monroe, Montcalm, Montmorency, Muskegon, Newaygo, Oakland, Oceana, Ogemaw, Osceola, Oscoda, Otsego, Ottawa, Presque Isle, Roscommon, Saginaw, Sanilac, St. Clair, Tuscola, Wayne, Wexford	205,469
MI	Northcare	Mental Health PIHP	Risk-based Capitation	1915(b)	Alger, Baraga, Chippewa, Delta, Dickinson, Gogebic, Houghton, Iron, Keeweenau, Luce, Mackinac, Marquette, Menominee, Ontonagon, Schoolcraft	41,636
MI	Northern Affiliation	Mental Health PIHP	Risk-based Capitation	1915(b)	Alcona, Alpena, Antrim, Charlevoix, Cheboygan, Emmet, Iosco, Kalkaska, Montmorency, Ogemaw, Oscoda, Otsego, Presque Isle	43,437
MI	Northern Lakes CMH Authority	Mental Health PIHP	Risk-based Capitation	1915(b)	Crawford, Grand Traverse, Lake, Leelanau, Mason, Missaukee, Oceana, Roscommon, Wexford	40,434
MI	Oakland County CMH Authority	Mental Health PIHP	Risk-based Capitation	1915(b)	Oakland	95,564
MI	Omnicare Health Plan	Medicaid MCO	Risk-based Capitation	1915(b)	Oakland, Wayne	54,184
MI	Physicians Health Plan of Mid-Michigan - Family Care	Medicaid MCO	Risk-based Capitation	1915(b)	Ingham, Ionia, Montcalm, Shiawassee	17,843
MI	Priority Health Government Programs, Inc.	Medicaid MCO	Risk-based Capitation	1915(b)	Allegan, Kent, Lake, Manistee, Mecosta, Montcalm, Muskegon, Oceana, Osceola, Ottawa	59,560
MI	ProCare Health Plan	Medicaid MCO	Risk-based Capitation	1915(b)	Wayne	1,113
MI	Saginaw County CMH Authority	Mental Health PIHP	Risk-based Capitation	1915(b)	Saginaw	38,276
MI	Southeast Partnership	Mental Health PIHP	Risk-based Capitation	1915(b)	Lenawee, Livingston, Monroe, Washtenaw	67,544
MI	Southwest Alliance	Mental Health PIHP	Risk-based Capitation	1915(b)	Allegan, Cass, Kalamazoo, St. Joseph	67,132
MI	Thumb Mental Health Alliance	Mental Health PIHP	Risk-based Capitation	1915(b)	Lapeer, Sanilac, St. Clair	41,820
MI	Total Health Care	Medicaid MCO	Risk-based Capitation	1915(b)	Genesee, Macomb, Oakland, Wayne	53,576

Blank or 0 "Number of Enrollees" indicates Plan had not been implemented as of 6/30/2009

June 30, 2009

State	Plan	Managed Care Entity	Reimbursement Arrangement	Operating Authority	Geographic Area Served	Number of Enrollees
MI	Upper Peninsula Health Plan	Medicaid MCO	Risk-based Capitation	1915(b)	Alger, Baraga, Chippewa, Delta, Dickinson, Gogebic, Houghton, Iron, Keewenaw, Luce, Mackinac, Marquette, Menominee, Ontonagon, Schoolcraft	26,540
MI	Venture Behavioral Health	Mental Health PIHP	Risk-based Capitation	1915(b)	Barry, Berrien, Branch, Calhoun, VanBuren	81,054
MN	Blue Plus	Commercial MCO	Risk-based Capitation	1115, 1932(a), 1915(a), 1915(b)/(c)	Aitkin, Anoka, Becker, Beltrami, Benton, Big Stone, Blue Earth, Brown, Carver, Cass, Chippewa, Chisago, Clay, Clearwater, Cottonwood, Crow Wing, Dakota, Dodge, Douglas, Faribault, Fillmore, Freeborn, Goodhue, Grant, Hennepin, Houston, Hubbard, Isanti, Itasca, Jackson, Kanabec, Kandiyohi, Kittson, Lac Qui Parle, Lake of the Woods, LeSueur, Lincoln, Lyon, Mahnomen, Marshall, Martin, Mcleod, Meeker, Mille Lacs, Morrison, Mower, Murray, Nicollet, Nobles, Norman, Olmsted, Otter Tail, Pennington, Pine, Pipestone, Polk, Pope, Ramsey, Red Lake, Redwood, Renville, Rice, Rock, Rouseau, Scott, Sherburne, Sibley, Stearns, Steele, Stevens, Swift, Todd, Traverse, Wabasha, Wadena, Waseca, Washington, Watonwan, Wilkin, Winona, Wright, Yellow Medicine	99,354
MN	First Plan Blue	Commercial MCO	Risk-based Capitation	1115, 1932(a), 1915(a), 1915(b)/(c)	Carlton, Cook, Koochiching, Lake, St. Louis	8,679
MN	Health Partners	Commercial MCO	Risk-based Capitation	1115, 1932(a), 1915(a), 1915(b)/(c)	Anoka, Benton, Carver, Chisago, Dakota, Hennepin, McLeod, Meeker, Ramsey, Scott, Sherburne, Stearns, Washington, Wright	45,170
MN	Itasca Medical Care	Medicaid MCO	Risk-based Capitation	1115, 1932(a), 1915(a), 1915(b)/(c)	Aitkin, Itasca, Koochiching	5,017
MN	Medica	Commercial MCO	Risk-based Capitation	1115, 1932(a), 1915(a), 1915(b)/(c)	Aitkin, Anoka, Becker, Benton, Carlton, Carver, Cass, Chisago, Clay, Crow Wing, Dakota, Hennepin, Isanti, Koochiching, Lake, Mahnomen, Mille Lacs, Morrison, Norman, Otter Tail, Pine, Polk, Ramsey, Rice, Scott, Sherburne, St. Louis, Stearns, Todd, Wadena, Washington, Wilkin, Wright	119,185
MN	Metropolitan Health Plan	Commercial MCO	Risk-based Capitation	1115, 1932(a), 1915(a), 1915(b)/(c)	Anoka, Carver, Hennepin, Mower, Polk, Scott	14,352

June 30, 2009

State	Plan	Managed Care Entity	Reimbursement Arrangement	Operating Authority	Geographic Area Served	Number of Enrollees
MN	PrimeWest Health System	Medicaid MCO	Risk-based Capitation	1115, 1932(a), 1915(a), 1915(b)/(c)	Beltrami, Big Stone, Clearwater, Douglas, Grant, Hubbard, McLeod, Meeker, Pipestone, Pope, Renville, Stevens, Traverse	18,248
MN	South Country Health Alliance	Medicaid MCO	Risk-based Capitation	1115, 1932(a), 1915(a), 1915(b)/(c)	Brown, Cass, Crow Wing, Dodge, Freeborn, Goodhue, Kanabec, Morrison, Sibley, Steele, Todd, Wabasha, Wadena, Waseca	27,698
MN	UCARE	Commercial MCO	Risk-based Capitation	1115, 1932(a), 1915(a), 1915(b)/(c)	Aitkin, Anoka, Benton, Big Stone, Blue Earth, Brown, Carlton, Carver, Cass, Chippewa, Chisago, Cook, Cottonwood, Crow Wing, Dakota, Dodge, Douglas, Faribault, Fillmore, Freeborn, Goodhue, Grant, Hennepin, Houston, Isanti, Jackson, Kanabec, Kandiyohi, Kittson, Koochiching, Lac Qui Parle, Lake, LeSueur, Lincoln, Lyon, Marshall, Martin, McLeod, Meeker, Mille Lacs, Morrison, Mower, Murray, Nicollet, Nobles, Norman, Olmsted, Otter Tail, Pennington, Pine, Pipestone, Polk, Pope, Ramsey, Red Lake, Redwood, Renville, Rice, Rock, Roseau, Scott, Sherburne, Sibley, St. Louis, Stearns, Steele, Stevens, Swift, Todd, Traverse, Wabasha, Wadena, Waseca, Washington, Watonwan, Winona, Wright, Yellow Medicine	88,306
МО	Alexian Brothers Community Services	PACE	Risk-based Capitation	PACE	St. Louis City, St. Louis County	183
МО	Blue Advantage Plus of Kansas City	Medicaid MCO	Risk-based Capitation	1915(b)	Cass, Clay, Henry, Jackson, Johnson, Lafayette, Platte, Ray, St. Clair	29,057
МО	Childrens Mercy Family Health Partners	Medicaid MCO	Risk-based Capitation	1915(b)	Bates, Cass, Cedar, Clay, Henry, Jackson, Johnson, Lafayette, Platte, Polk, Ray, St. Clair, Vernon	51,512
МО	Harmony Health Plan of Missouri	Medicaid MCO	Risk-based Capitation	1915(b)	Franklin, Jefferson, Lincoln, Madison, Perry, Pike, St. Charles, St. Francois, St. Louis, St. Louis City, Ste. Genevieve, Warren, Washington	15,318
МО	HealthCare USA	Medicaid MCO	Risk-based Capitation	1915(b)	Audrain, Bates, Benton, Boone, Callaway, Camden, Cass, Cedar, Chariton, Clay, Cole, Cooper, Franklin, Gasconade, Henry, Howard, Jackson, Jefferson, Johnson, Laclede, Lafayette, Lincoln, Linn, Macon, Maries, Marion, Miller, Moniteau, Monroe, Montgomery, Morgan, Osage, Pettis, Phelps, Pike, Platte, Polk, Pulaski, Ralls, Randolph, Ray, Saline, Shelby, St. Charles, St. Clair, St. Francois, St. Louis, St. Louis City, Ste. Genevieve, Vernon, Warren, Washington	187,157
MO	LogistiCare Solutions, LLC	Transp PAHP	Risk-based Capitation	1902(a)(70)	Statewide	481,926

Blank or 0 "Number of Enrollees" indicates Plan had not been implemented as of 6/30/2009

June 30, 2009

State	Plan	Managed Care Entity	Reimbursement Arrangement	Operating Authority	Geographic Area Served	Number of Enrollees
MO	Missouri Care	Medicaid MCO	Risk-based Capitation	1915(b)	Audrain, Benton, Boone, Callaway, Camden, Chariton, Cole, Cooper, Gasconade, Howard, Laclede, Linn, Macon, Maries, Marion, Miller, Moniteau, Monroe, Montgomery, Morgan, Osage, Pettis, Phelps, Pulaski, Ralls, Randolph, Saline, Shelby	40,763
МО	Molina Healthcare of Missouri	Medicaid MCO	Risk-based Capitation	1915(b)	Audrain, Bates, Benton, Boone, Callaway, Camden, Cass, Cedar, Chariton, Clay, Cole, Cooper, Franklin, Gasconade, Henry, Howard, Jackson, Jefferson, Johnson, Laclede, Lafayette, Lincoln, Linn, Macon, Madison, Maries, Marion, Miller, Moniteau, Monroe, Montgomery, Morgan, Osage, Perry, Pettis, Phelps, Pike, Platte, Polk, Pulaski, Ralls, Randolph, Ray, Saline, Shelby, St. Charles, St. Clair, St. Francois, St. Louis, St. Louis City, Ste. Genevieve, Vernon, Warren, Washington	77,507
MS	LogistiCare Soultions, LLC	Transp PAHP	Risk-based Capitation	1902(a)(70)	Statewide	512,796
MT	Billings Clinic	PACE	Risk-based Capitation	PACE	59002, 59006, 59015, 59024, 59037, 59044, 59047, 59064, 59079, 59088, 59101, 59102, 59105, 59106	24
MT	McKesson Health Solutions	Disease Management PAHP	Risk-based Capitation	1915(b)	Statewide	368
MT	Passport to Health	PCCM	Fee-For-Service	1915(b)	Statewide	371
NC	Carolina Access	PCCM	Fee-For-Service	1932(a)	Statewide	77,803
NC	Community Care of North Carolina (Access II/III)	PCCM	Fee-For-Service	1932(a)	Statewide	921,106
NC	Elderhaus	PACE	Risk-based Capitation	PACE	Brunswick, New Hanover	26
NC	Piedmont Cardinal Health Plan	MH/SUD PIHP	Risk-based Capitation	1915(b)/(c)	Rowan, Stanly, Davidson, Union and Cabarrus Counties	72,734
NC	Piedmont SeniorCare	PACE	Risk-based Capitation	PACE	Caswell, Yancy	24
ND	ExperienceHealth ND	Disease Management PAHP	Risk-based Capitation	1915(b)	Statewide	2,427
ND	Northland PACE	PACE	Risk-based Capitation	PACE	58501, 58502, 58503, 58504, 58554, 58558, 58601, 58602, 58652, 58655, 58656	25

Blank or 0 "Number of Enrollees" indicates Plan had not been implemented as of 6/30/2009

June 30, 2009

State	Plan	Managed Care Entity	Reimbursement Arrangement	Operating Authority	Geographic Area Served	Number of Enrollees
ND	Primary Care Case Management	PCCM	Fee-For-Service	1932(a)	Statewide	29,339
NE	Magellan Behavioral Health	*Specialty Physician Case Management (SPCM) Program	Fee-For-Service	1915(b)	Statewide	179,512
NE	Primary Care Plus	PCCM	Fee-For-Service	1915(b), 1932(a)	Douglas, Lancaster, Sarpy	38,623
NE	Share Advantage	Commercial MCO	Risk-based Capitation	1915(b), 1932(a)	Douglas, Lancaster, Sarpy	36,119
NH	McKesson Health Solutions	Disease Management PAHP	Risk-based Capitation	1915(b)	Statewide	96,553
NJ	AmeriChoice of New Jersey, Inc.	Commercial MCO	Risk-based Capitation	1915(b), 1932(a)	Statewide	222,083
NJ	AMERIGROUP New Jersey, Inc.	Medicaid MCO	Risk-based Capitation	1915(b), 1932(a)	Atlantic, Bergen, Burlington, Camden, Cape May, Cumberland, Essex, Gloucester, Hudson, Hunterdon, Mercer, Middlesex, Monmouth, Morris, Ocean, Passaic, Somerset, Sussex, Union, Warren	90,055
NJ	Health Net of New Jersey, Inc.	Medicaid MCO	Risk-based Capitation	1915(b), 1932(a)	Bergen, Burlington, Camden, Cumberland, Essex, Gloucester, Hudson, Mercer, Middlesex, Monmouth, Morris, Ocean, Passaic, Salem, Somerset, Union	41,914
NJ	Horizon NJ Health	Medicaid MCO	Risk-based Capitation	1915(b), 1932(a)	Statewide	324,911
NJ	Life at Loudes	PACE	Risk-based Capitation	PACE	08002, 08003, 08004, 08007, 08009, 08012, 08021, 08026, 08029, 08030, 08031, 08033, 08034, 08035, 08043, 08045, 08049, 08059, 08078, 08081, 08083, 08084, 08091, 08095, 08099, 08101, 08102, 08103, 08104, 08105, 08106, 08107, 08108, 08109, 08110	14
NJ	Life St. Francis	PACE	Risk-based Capitation	PACE	08505, 08518, 08554	17
NJ	University Health Plans, Inc.	Commercial MCO	Risk-based Capitation	1915(b), 1932(a)	Atlantic, Bergen, Burlington, Camden, Cumberland, Essex, Gloucester, Hudson, Hunterdon, Mercer, Middlesex, Monmouth, Morris, Ocean, Passaic, Salem, Somerset, Sussex, Union, Warren	46,651
NM	AMERIGROUP Community Care of New Mexico, Inc.	Commercial MCO	Risk-based Capitation	1915(b)/(c)	Statewide	19,080

Blank or 0 "Number of Enrollees" indicates Plan had not been implemented as of 6/30/2009

June 30, 2009

State	Plan	Managed Care Entity	Reimbursement Arrangement	Operating Authority	Geographic Area Served	Number of Enrollees
NM	Blue Cross Blue Shield of New Mexico	Commercial MCO	Risk-based Capitation	1915(b)	Statewide	9,560
NM	Evercare of New Mexico	Commercial MCO	Risk-based Capitation	1915(b)/(c)	Statewide	17,891
NM	Lovelace Community Health Plan	Commercial MCO	Risk-based Capitation	1915(b)	Statewide	80,679
NM	Molina Healthcare of New Mexico	Medicaid MCO	Risk-based Capitation	1915(b)	Statewide	69,035
NM	Presbyterian Health Plan	Commercial MCO	Risk-based Capitation	1915(b)	Statewide	148,732
NM	Total Community Care (PACE)	PACE	Risk-based Capitation	PACE	Bernalillo County, Sandoval County, Valencia County	376
NM	ValueOptions of New Mexico	Mental Health PIHP	Risk-based Capitation	1915(b)	Statewide	312,498
NV	Amerigroup Community Care	Medicaid MCO	Risk-based Capitation	1932(a)	Statewide	46,921
NV	Health Plan of Nevada	Commercial MCO	Risk-based Capitation	1932(a)	Clark, Washoe	59,381
NV	Logisticare	Transp PAHP	Risk-based Capitation	1932(a)	Statewide	178,711
NY	Affinity Health Plan	Medicaid MCO	Risk-based Capitation	1115	Bronx, Kings, Nassau, New York, Orange, Queens, Richmond, Rockland, Suffolk, Westchester	204,166
NY	Affinity/Medicaid Advantage	Commercial MCO	Risk-based Capitation	1115	Statewide	81
NY	Amerigroup	Medicaid MCO	Risk-based Capitation	1115	New York City, Putnam	98,618
NY	Amerigroup Community Connections	Long Term Care PIHP	Risk-based Capitation	1915(a)	New York City	585
NY	Broome County MC	PCCM	Fee-For-Service	1115	Broome	3,366
NY	Capital District Physicians Health Plan	Commercial MCO	Risk-based Capitation	1115	Albany, Broome, Columbia, Fulton, Greene, Montgomery, Rensselaer, Saratoga, Schenectady, Schoharie, Tioga, Washington	53,410

Blank or 0 "Number of Enrollees" indicates Plan had not been implemented as of 6/30/2009

June 30, 2009

State	Plan	Managed Care Entity	Reimbursement Arrangement	Operating Authority	Geographic Area Served	Number of Enrollees
NY	CCM Select	Long Term Care PIHP	Risk-based Capitation	1915(a)	Statewide	1,254
NY	Comprehensive Care Management (CCM)	PACE	Risk-based Capitation	PACE	New York City, Westchester	2,488
NY	Eddy Senior Care	PACE	Risk-based Capitation	PACE	Albany, Schenectady	113
NY	Excellus	Commercial MCO	Risk-based Capitation	1115	Broome, Chemung, Clinton, Essex, Franklin, Herkimer, Livingston, Madison, Monroe, Oneida, Onondaga, Ontario, Orleans, Oswego, Otsego, Seneca, St Lawrence, Wayne, Yates	105,454
NY	GHI	*PPO	Risk-based Capitation	1115	Statewide	6,148
NY	GHI HMO Select	Commercial MCO	Risk-based Capitation	1115	Albany, Bronx, Broome, Columbia, Delaware, Dutchess, Greene, Kings, Manhattan, Montgomery, Orange, Otsego, Putnam, Rensselaer, Richmond, Rockland, Saratoga, Schenectady, Sullivan, Ulster, Warren, Washington, Westchester	36,547
NY	GHI/Medicaid Advantage	Commercial MCO	Risk-based Capitation	1115	Statewide	940
NY	Guildnet	Long Term Care PIHP	Risk-based Capitation	1915(a)	New York City	6,522
NY	GuildNet/Medicaid Advantage Plus	Long Term Care PIHP	Risk-based Capitation	1915(a)	Statewide	162
NY	Health Advantage/Elant Choice	Long Term Care PIHP	Risk-based Capitation	1915(a)	Orange	136
NY	Health First	Medicaid MCO	Risk-based Capitation	1115	Bronx, Kings, Nassau, New York, Queens, Richmond, Suffolk	381,548
NY	Health Now	Commercial MCO	Risk-based Capitation	1115	Albany, Allegany, Cattauragus, Chautauqua, Clinton, Columbia, Erie, Essex, Fulton, Genesee, Greene, Montgomery, Niagara, Orleans, Rensselaer, Saratoga, Schenectady, Warren, Washington, Wyoming	39,462
NY	Health Now/Medicaid Advantage	Commercial MCO	Risk-based Capitation	1115	Statewide	166
NY	HealthPlus	Medicaid MCO	Risk-based Capitation	1115	Bronx, Kings, New York, Queens, Richmond	258,988

Blank or 0 "Number of Enrollees" indicates Plan had not been implemented as of 6/30/2009

June 30, 2009

State	Plan	Managed Care Entity	Reimbursement Arrangement	Operating Authority	Geographic Area Served	Number of Enrollees
NY	HHH Choices	Long Term Care PIHP	Risk-based Capitation	1915(a)	Statewide	754
NY	HIP Combined	Commercial MCO	Risk-based Capitation	1115	Bronx, Kings, Nassau, New York, Queens, Richmond, Suffolk, Westchester	255,511
NY	HIP Health Plan/Medicaid Advantage	Commercial MCO	Risk-based Capitation	1115	Statewide	1,950
NY	HomeFirst	Long Term Care PIHP	Risk-based Capitation	1915(a)	New York City	3,236
NY	Hudson Health Plan	Medicaid MCO	Risk-based Capitation	1115	Dutchess, Orange, Rockland, Sullivan, Ulster, Westchester	64,812
NY	Independent Care Systems	Long Term Care PIHP	Risk-based Capitation	1915(a)	New York City	1,369
NY	Independent Health/Hudson Valley&WNY	Commercial MCO	Risk-based Capitation	1115	Erie, Niagara	31,030
NY	Independent Living For Seniors	PACE	Risk-based Capitation	PACE	Monroe	253
NY	Liberty Health Advantage/Medicaid Advantage	Commercial MCO	Risk-based Capitation	1115	Statewide	703
NY	Managed Health Inc/Medicaid Advantage	Commercial MCO	Risk-based Capitation	1115	Statewide	51
NY	MetroPlus Health Plan	Medicaid MCO	Risk-based Capitation	1115	Bronx, Kings, New York, Queens	339,331
NY	MetroPlus Health Plan Special Needs	Medicaid MCO	Risk-based Capitation	1115	Bronx, Brooklyn, Manhattan, Queens	2,962
NY	MetroPlus/Medicaid Advantage	Commercial MCO	Risk-based Capitation	1115	Statewide	8
NY	MVP Health Plan	Commercial MCO	Risk-based Capitation	1115	Dutchess, Ulster	32,276
NY	Neighborhood Health Provider/Medicaid Advantage	Commercial MCO	Risk-based Capitation	1115	Statewide	195
NY	Neighborhood Health Providers	Medicaid MCO	Risk-based Capitation	1115	Bronx, Kings, New York, Queens, Richmond	199,517

Blank or 0 "Number of Enrollees" indicates Plan had not been implemented as of 6/30/2009

June 30, 2009

State	Plan	Managed Care Entity	Reimbursement Arrangement	Operating Authority	Geographic Area Served	Number of Enrollees
NY	NYPS Select Health Special Needs	Medicaid MCO	Risk-based Capitation	1115	Statewide	1,334
NY	NYS Catholic Health Plan 1199	Commercial MCO	Risk-based Capitation	1115	Statewide	4,219
NY	NYS Catholic Health Plan/Fidelis	Medicaid MCO	Risk-based Capitation	1115	Albany, Bronx, Broome, Cattauragus, Chautauqua, Clinton, Columbia, Cortland, Dutchess, Erie, Essex, Greene, Hamilton, Herkimer, Kings, Nassau, New York, Niagara, Oneida, Onondaga, Orleans, Oswego, Queens, Rensselaer, Richmond, Rockland, Saratoga, Schenectady, Suffolk, Warren, Washington, Westchester	393,919
NY	NYS Catholic Health Plan/Fidelis/Medicaid Advantage	Commercial MCO	Risk-based Capitation	1115	Statewide	240
NY	PACE CNY	PACE	Risk-based Capitation	PACE	Onondaga	340
NY	Partners In Community Care	Long Term Care PIHP	Risk-based Capitation	1915(a)	Orange, Rockland	270
NY	Physician Case Management Program	PCCM	Risk-based Capitation	1115	Erie	4,947
NY	SCHC TotalCare	Medicaid MCO	Risk-based Capitation	1115	Onondaga, Oswego, Tompkins	31,284
NY	Senior Health Partners	Long Term Care PIHP	Risk-based Capitation	1915(a)	New York City	1,599
NY	Senior Network Health	Long Term Care PIHP	Risk-based Capitation	1915(a)	Statewide	378
NY	Senior Whole Health Medicaid Advantage Plus	Long Term Care PIHP	Risk-based Capitation	1915(a)	Statewide	135
NY	Senior Whole Health/ Medicaid Advantage	Commercial MCO	Risk-based Capitation	1115	Statewide	599
NY	Southern Tier Pediatrics	PCCM	Risk-based Capitation	1115	Chemung, Steuben	4,050
NY	Southern Tier Priority	PCCM	Risk-based Capitation	1115	Chemung, Schuyler, Steuben	4,276
NY	Total Aging in Place	Long Term Care PIHP	Risk-based Capitation	1915(a)	Erie	147

Blank or 0 "Number of Enrollees" indicates Plan had not been implemented as of 6/30/2009

June 30, 2009

State	Plan	Managed Care Entity	Reimbursement Arrangement	Operating Authority	Geographic Area Served	Number of Enrollees
NY	Total Senior Care	PACE	Risk-based Capitation	PACE	Cattaraugus	16
NY	Touchstone/Prestige/Medicaid Advantage	Commercial MCO	Risk-based Capitation	1115	Statewide	551
NY	United Healthcare	Commercial MCO	Risk-based Capitation	1115	Bronx, Kings, Nassau, Queens, Richmond, Suffolk	209,812
NY	Univera Community Health	Medicaid MCO	Risk-based Capitation	1115	Allegany, Cattaraugus, Chautauqua, Erie	36,123
NY	VidaCare Inc. Special Needs	Medicaid MCO	Risk-based Capitation	1115	Bronx, Brooklyn, Manhattan, Queens, Staten Island	1,374
NY	VNS Choice	Long Term Care PIHP	Risk-based Capitation	1915(a)	New York City	7,375
NY	VNS Choice Plus/Medicaid Advantage Plus	Long Term Care PIHP	Risk-based Capitation	1915(a)	Statewide	21
NY	Wellcare	Commercial MCO	Risk-based Capitation	1115	Albany, Bronx, Columbia, Dutchess, Greene, Kings, New York, Orange, Queens, Rensselaer, Rockland, Sullivan, Ulster	89,419
NY	WellCare Advantage Plus/Medicaid Advantage Plus	Long Term Care PIHP	Risk-based Capitation	1915(a)	Statewide	127
NY	WellCare Advocate	Long Term Care PIHP	Risk-based Capitation	1915(a)	Statewide	283
OH	Amerigroup Ohio	Medicaid MCO	Risk-based Capitation	1932(a)	Southwest, West Central	59,762
ОН	Buckeye Community Health Plan	Medicaid MCO	Risk-based Capitation	1932(a)	East Central, Northeast, Northwest, Southwest	140,296
OH	CareSource	Medicaid MCO	Risk-based Capitation	1932(a)	Central, East Central, Northeast, Northeast Central, Northwest, Southeast, Southwest, West Central	689,818
OH	Concordia Care	PACE	Risk-based Capitation	PACE	Cuyahoga	238
ОН	Molina Healthcare of Ohio	Medicaid MCO	Risk-based Capitation	1932(a)	Central, Southeast, Southwest, West Central	201,551
ОН	Paramount Advantage	Medicaid MCO	Risk-based Capitation	1932(a)	Northwest	76,841

Blank or 0 "Number of Enrollees" indicates Plan had not been implemented as of 6/30/2009

June 30, 2009

State	Plan	Managed Care Entity	Reimbursement Arrangement	Operating Authority	Geographic Area Served	Number of Enrollees
ОН	TriHealth Senior Link	PACE	Risk-based Capitation	PACE	Butler, Clermont, Hamilton, Warren	454
ОН	Unison Health Plan of Ohio	Medicaid MCO	Risk-based Capitation	1932(a)	East Central, Northeast Central, Southeast	108,213
ОН	WellCare of Ohio	Medicaid MCO	Risk-based Capitation	1932(a)	Northeast	97,347
OK	Cherokee Elder Care	PACE	Risk-based Capitation	PACE	74347, 74352, 74364, 74368, 74401, 74423, 74427, 74434, 74441, 74451, 74452, 74464, 74471	49
OK	SoonerCare American Indian PCCM	PCCM	Fee-For-Service	1115	Statewide	11,831
ОК	SoonerCare PCCM	PCCM	Fee-For-Service	1115	Statewide	400,642
OK	SoonerRide	Transp PAHP	Risk-based Capitation	1902(a)(70)	Statewide	553,385
OR	Accountable Behavioral Health	Mental Health PIHP	Risk-based Capitation	1115	Benton, Crook, Deschutes, Jefferson, Lincoln	30,076
OR	Capitol Dental Care Inc.	Dental PAHP	Risk-based Capitation	1115	Benton, Clackamas, Clatsop, Columbia, Hood River, Jackson, Josephine, Klamath, Lane, Lincoln, Linn, Marion, Morrow, Multnomah, Polk, Umatilla, Union, Wasco, Washington, Yamhill	131,921
OR	Care Oregon	Medicaid MCO	Risk-based Capitation	1115	Clackamas, Clatsop, Columbia, Coos, Douglas, Jackson, Klamath, Marion, Morrow, Multnomah, Polk, Umatilla, Washington, Yamhill	114,606
OR	Cascade Comprehensive Care	Medicaid MCO	Risk-based Capitation	1115	Klamath	6,678
OR	Central Oregon Independent Health Solutions	Medicaid MCO	Risk-based Capitation	1115	Crook, Deschutes, Grant, Harney, Hood River, Jefferson, Klamath, Lake, Sherman, Wasco, Wheeler	22,859
OR	Clackamas County Mental Health	Mental Health PIHP	Risk-based Capitation	1115	Clackamas, Gilliam, Hood River, Marion, Sherman, Wasco	27,427
OR	Deschutes County CDO	Substance Use Disorders PAHP	Risk-based Capitation	1115	Deschutes	15,615
OR	Doctors of the Oregon Coast South	Medicaid MCO	Risk-based Capitation	1115	Coos	8,444
OR	Douglas County IPA	Commercial MCO	Risk-based Capitation	1115	Douglas	12,369

Blank or 0 "Number of Enrollees" indicates Plan had not been implemented as of 6/30/2009

June 30, 2009

State	Plan	Managed Care Entity	Reimbursement Arrangement	Operating Authority	Geographic Area Served	Number of Enrollees
OR	FamilyCare (Mental Health)	Mental Health PIHP	Risk-based Capitation	1115	Clackamas, Multnomah, Washington	12,727
OR	FamilyCare Health Plans	Commercial MCO	Risk-based Capitation	1115	Clackamas, Jackson, Josephine, Morrow, Multnomah, Umatilla, Washington	23,132
OR	Greater Oregon Behavioral Health, Inc.	Mental Health PIHP	Risk-based Capitation	1115	Baker, Clatsop, Columbia, Grant, Harney, Lake, Malheur, Morrow, Umatilla, Union, Wallowa, Wheeler	46,127
OR	Hayden Family Dentistry	Dental PAHP	Risk-based Capitation	1115	Benton, Clackamas, Coos, Crook, Deschutes, Douglas, Gilliam, Grant, Harney, Jackson, Jefferson, Klamath, Lake, Lane, Lincoln, Linn, Marion, Morrow, Multnomah, Polk, Sherman, Umatilla, Wasco, Wheeler	60,900
OR	Inter-Community Health Network	Medicaid MCO	Risk-based Capitation	1115	Benton, Linn	17,999
OR	Jefferson Behavioral Health	Mental Health PIHP	Risk-based Capitation	1115	Coos, Curry, Douglas, Jackson, Josephine, Klamath	55,904
OR	Kaiser Permanente Oregon Plus	Medicaid MCO	Risk-based Capitation	1115	Clackamas, Marion, Multnomah, Polk	6,355
OR	Lane Care MHO	Mental Health PIHP	Risk-based Capitation	1115	Lane	38,210
OR	Lane Individual Practice Association	Medicaid MCO	Risk-based Capitation	1115	Benton, Lane, Linn	31,541
OR	Managed Dental Care of Oregon	Dental PAHP	Risk-based Capitation	1115	Benton, Clackamas, Clatsop, Columbia, Hood River, Jackson, Josephine, Linn, Marion, Multnomah, Polk, Tillamook, Washington, Yamhill	10,509
OR	Marion Polk Community Health Plan	Medicaid MCO	Risk-based Capitation	1115	Benton, Clackamas, Linn, Marion, Polk, Yamhill	45,642
OR	Mid Valley Behavioral Care Network	Mental Health PIHP	Risk-based Capitation	1115	Linn, Marion, Polk, Tillamook, Yamhill	79,755
OR	Mid-Rogue Independent Practice Assoc.	Medicaid MCO	Risk-based Capitation	1115	Douglas, Jackson, Josephine	12,880
OR	Multicare Dental	Dental PAHP	Risk-based Capitation	1115	Clackamas, Multnomah, Washington	28,057
OR	Multnomah County Verity	Mental Health PIHP	Risk-based Capitation	1115	Multnomah	74,430

Blank or 0 "Number of Enrollees" indicates Plan had not been implemented as of 6/30/2009

June 30, 2009

State	Plan	Managed Care Entity	Reimbursement Arrangement	Operating Authority	Geographic Area Served	Number of Enrollees
OR	Northwest Dental Services	Dental PAHP	Risk-based Capitation	1115	Baker, Coos, Crook, Curry, Deschutes, Douglas, Grant, Harney, Hood River, Jackson, Jefferson, Josephine, Klamath, Lake, Lane, Malheur, Sherman, Umatilla, Union, Wallowa, Wasco, Wheeler	58,028
OR	ODS Community Health Inc.	Medicaid MCO	Risk-based Capitation	1115	Baker, Deschutes, Jackson, Malheur, Union, Wallowa	7,232
OR	Oregon Dental Service	Dental PAHP	Risk-based Capitation	1115	Baker, Benton, Clackamas, Clatsop, Columbia, Crook, Deschutes, Grant, Hood River, Jackson, Jefferson, Josephine, Lane, Linn, Malheur, Marion, Multnomah, Polk, Tillamook, Umatilla, Wasco, Washington, Yamhill	48,745
OR	Oregon Health Management Service	Medicaid MCO	Risk-based Capitation	1115	Douglas, Jackson, Josephine	4,351
OR	PCCM	PCCM	Fee-For-Service	1115	Statewide	12,207
OR	Providence Elder Place	PACE	Risk-based Capitation	PACE	97009, 97010, 97014, 97019, 97024, 97030, 97034, 97035, 97056, 97060, 97080, 97124, 97133, 97201, 97202, 97203, 97204, 97205, 97206, 97209, 97210, 97211, 97212, 97213, 97215, 97216, 97217, 97218, 97219, 97220, 97221, 97222, 97225, 97227, 97229, 97230, 97231, 97232, 97233, 97236, 97239, 97258, 97266	555
OR	Providence Health Assurance	Medicaid MCO	Risk-based Capitation	1115	Clackamas, Multnomah, Washington, Yamhill	17,183
OR	Tuality Health Care	Medicaid MCO	Risk-based Capitation	1115	Washington	7,276
OR	Washington County Health (Mental Health)	Mental Health PIHP	Risk-based Capitation	1115	Washington	34,889
OR	Willamette Dental	Dental PAHP	Risk-based Capitation	1115	Benton, Clackamas, Deschutes, Douglas, Jackson, Josephine, Lane, Lincoln, Linn, Marion, Multnomah, Polk, Tillamook, Washington	56,673
ΡΑ	Access Plus Program	PCCM	Fee-For-Service	1915(b)	Bedford, Blair, Bradford, Cambria, Cameron, Carbon, Centre, Clarion, Clearfield, Clinton, Columbia, Crawford, Elk, Erie, Forest, Franklin, Fulton, Huntingdon, Jefferson, Juniata, Lackawanna, Luzerne, Lycoming, McKean, Mercer, Mifflin, Monroe, Montour, Northumberland, Pike, Potter, Schuylkill, Snyder, Somerset, Sullivan, Susquehanna, Tioga, Union, Venango, Warren, Wayne, Wyoming	262,583
PA	Albright LIFE	Medical-only PIHP	Risk-based Capitation	1915(a)	Clinton, Lancaster, Lycoming	46

Blank or 0 "Number of Enrollees" indicates Plan had not been implemented as of 6/30/2009

June 30, 2009

State	Plan	Managed Care Entity	Reimbursement Arrangement	Operating Authority	Geographic Area Served	Number of Enrollees
PA	AmeriChoice of Pennsylvania	Commercial MCO	Risk-based Capitation	1915(b)	Bucks, Chester, Delaware, Montgomery, Philadelphia	57,378
PA	AmeriHealth HMO, Inc./AmeriHealth Mercy Health Plan	Commercial MCO	Risk-based Capitation	1915(b)	Adams, Berks, Cumberland, Dauphin, Lancaster, Lebanon, Lehigh, Northampton, Perry, York	87,673
PA	AmeriHealth HMO, Inc./AmeriHealth Mercy Health Plan - VOL	Commercial MCO	Risk-based Capitation	1915(a)	Carbon, Lackawanna, Luzerne, Monroe, Pike	2,262
PA	Community Care Behavioral Health - North Central	MH/SUD PIHP	Risk-based Capitation	1915(b)	Bradford, Cameron, Centre, Clarion, Clearfield, Columbia, Elk, Forest, Huntingdon, Jefferson, Juniat	121,194
PA	Community Care Behavioral Health - Northeast	MH/SUD PIHP	Risk-based Capitation	1915(b)	Lackawanna, Luzerne, Susquehanna, Wyoming	74,059
ΡΑ	Community LIFE	PACE	Risk-based Capitation	PACE	14145, 15014, 15018, 15020, 15024, 15025, 15028, 15030, 15032, 15034, 15035, 15037, 15045, 15047, 15049, 15051, 15065, 15075, 15076, 15084, 15088, 15102, 15104, 15110, 15112, 15120, 15122, 15129, 15131, 15132, 15133, 15135, 15137, 15139, 15140, 15144, 15146, 15147, 15148, 15206, 15207, 15208, 15215, 15217, 15218, 15221, 15227, 15232, 15234, 15235, 15236, 15238, 15239	298
PA	Counties of Armstrong/Indiana - Value Behavioral Health of PA	MH/SUD PIHP	Risk-based Capitation	1915(b)	Armstrong, Indiana	17,134
PA	Counties of Bedford/Somerset - Community Behavioral Healthcare Network of Pennsylvania	MH/SUD PIHP	Risk-based Capitation	1915(b)	Bedford	13,280
PA	Counties of Carbon/Monroe/Pike - Community Care Behavioral Health	MH/SUD PIHP	Risk-based Capitation	1915(b)	Carbon, Monroe, Pike	30,595
PA	Counties of Crawford/Mercer/Venango - Value Behavioral Health	MH/SUD PIHP	Risk-based Capitation	1915(b)	Crawford, Mercer, Venango	35,594
PA	Counties of Franklin/Fulton - Community Behavorial Healthcare Network of Pennsylvania	MH/SUD PIHP	Risk-based Capitation	1915(b)	Franklin, Fulton	13,874
PA	Counties of Lycoming/Clinton - Community Behavioral Healthcare Network of Pennsylvania	MH/SUD PIHP	Risk-based Capitation	1915(b)	Clinton, Lycoming	18,341
PA	County of Adams - Community Care Behavioral Health	MH/SUD PIHP	Risk-based Capitation	1915(b)	Adams	6,971
PA	County of Allegheny - Community Care Behavioral Health	MH/SUD PIHP	Risk-based Capitation	1915(b)	Allegheny	133,123

Blank or 0 "Number of Enrollees" indicates Plan had not been implemented as of 6/30/2009

June 30, 2009

State	Plan	Managed Care Entity	Reimbursement Arrangement	Operating Authority	Geographic Area Served	Number of Enrollees
PA	County of Beaver - Value Behavioral Health of PA	MH/SUD PIHP	Risk-based Capitation	1915(b)	Beaver	19,792
PA	County of Berks - Community Care Behavioral Health	MH/SUD PIHP	Risk-based Capitation	1915(b)	Berks	48,242
PA	County of Blair County - Community Behavioral Healthcare Network of PA	MH/SUD PIHP	Risk-based Capitation	1915(b)	Blair	17,435
PA	County of Bucks - Magellan Behavioral Health	MH/SUD PIHP	Risk-based Capitation	1915(b)	Bucks	35,983
PA	County of Butler - Value Behavioral Health of PA	MH/SUD PIHP	Risk-based Capitation	1915(b)	Butler	13,462
PA	County of Cambria - Value Behavioral Health	MH/SUD PIHP	Risk-based Capitation	1915(b)	Cambria	17,308
PA	County of Chester - Community Care Behavioral Health	MH/SUD PIHP	Risk-based Capitation	1915(b)	Chester	24,311
PA	County of Cumberland - Community Behavioral Healthcare Network of PA, Inc.	MH/SUD PIHP	Risk-based Capitation	1915(b)	Cumberland	13,100
PA	County of Dauphin - Community Behavioral Healthcare Network of PA, Inc.	MH/SUD PIHP	Risk-based Capitation	1915(b)	Dauphin	30,360
PA	County of Delaware - Magellan Behavioral Health	MH/SUD PIHP	Risk-based Capitation	1915(b)	Delaware	56,058
PA	County of Erie - Value Behavioral Health	MH/SUD PIHP	Risk-based Capitation	1915(b)	Erie	39,483
PA	County of Fayette - Value Behavioral Health of PA	MH/SUD PIHP	Risk-based Capitation	1915(b)	Fayette	24,132
PA	County of Lancaster - Community Behavioral Healthcare Network of PA, Inc.	MH/SUD PIHP	Risk-based Capitation	1915(b)	Lancaster	44,157
PA	County of Lawrence - Value Behavioral Health of PA	MH/SUD PIHP	Risk-based Capitation	1915(b)	Lawrence	12,361
PA	County of Lebanon - Community Behavioral Healthcare Network of PA, Inc.	MH/SUD PIHP	Risk-based Capitation	1915(b)	Lebanon	12,248
PA	County of Lehigh - Magellan Behavioral Health	MH/SUD PIHP	Risk-based Capitation	1915(b)	Lehigh	41,315

Blank or 0 "Number of Enrollees" indicates Plan had not been implemented as of 6/30/2009

June 30, 2009

State	Plan	Managed Care Entity	Reimbursement Arrangement	Operating Authority	Geographic Area Served	Number of Enrollees
PA	County of Montgomery - Magellan Behavioral Health	MH/SUD PIHP	Risk-based Capitation	1915(b)	Montgomery	47,007
PA	County of Northampton - Magellan Behavioral Health	MH/SUD PIHP	Risk-based Capitation	1915(b)	Northampton	25,482
PA	County of Perry - Community Behavioral Healthcare Network of PA, Inc.	MH/SUD PIHP	Risk-based Capitation	1915(b)	Perry	3,517
PA	County of Philadelphia - Community Behavioral Health	MH/SUD PIHP	Risk-based Capitation	1915(b)	Philadelphia	353,115
PA	County of Washington - Value Behavioral Health of PA	MH/SUD PIHP	Risk-based Capitation	1915(b)	Washington	20,798
PA	County of Westmoreland - Value Behavioral Health of PA	MH/SUD PIHP	Risk-based Capitation	1915(b)	Westmoreland	35,123
PA	County of York - Community Care Behavioral Health	MH/SUD PIHP	Risk-based Capitation	1915(b)	York	37,574
PA	Everyday LIFE	PACE	Risk-based Capitation	PACE	Lehigh, Northampton	5
PA	Gateway Health Plan, Inc.	Commercial MCO	Risk-based Capitation	1915(b)	Adams, Allegheny, Armstrong, Beaver, Berks, Butler, Cumberland, Dauphin, Fayette, Greene, Indiana, Lancaster, Lawrence, Lebanon, Lehigh, Northampton, Perry, Washington, Westmoreland, York	192,419
PA	Gateway Health Plan, IncVOL	Commercial MCO	Risk-based Capitation	1915(a)	Blair, Cambria, Carbon, Clarion, Columbia, Erie, Franklin, Jefferson, Lackawanna, Luzerne, Mercer, Monroe, Montour, Northumberland, Pike, Schuylkill, Somerset, Susquehanna, Wyoming	19,681
PA	Health Partners of Philadelphia	Commercial MCO	Risk-based Capitation	1915(b)	Bucks, Chester, Delaware, Montgomery, Philadelphia	124,518
PA	Keystone Mercy Health Plan	Commercial MCO	Risk-based Capitation	1915(b)	Bucks, Chester, Delaware, Montgomery, Philadelphia	263,884
PA	LIFE - Beaver County	PACE	Risk-based Capitation	PACE	Beaver	122
PA	LIFE - Geisinger	PACE	Risk-based Capitation	PACE	Lackawanna, Luzerne, Montour, Northumberland, Schuylkill, Snyder, Union, Wyoming	98

Blank or 0 "Number of Enrollees" indicates Plan had not been implemented as of 6/30/2009

June 30, 2009

State	Plan	Managed Care Entity	Reimbursement Arrangement	Operating Authority	Geographic Area Served	Number of Enrollees
ΡΑ	LIFE - Pittsburgh	PACE	Risk-based Capitation	PACE	15006, 15007, 15015, 15017, 15031, 15044, 15046, 15056, 15064, 15071, 15082, 15086, 15090, 15091, 15101, 15106, 15108, 15116, 15126, 15127, 15136, 15142, 15143, 15201, 15202, 15203, 15204, 15205, 15209, 15210, 15211, 15212, 15213, 15214, 15216, 15219, 15220, 15222, 15223, 15224, 15225, 15226, 15228, 15229, 15233, 15237, 15241, 15243	320
PA	LIFE - University of Pennsylvania	PACE	Risk-based Capitation	PACE	19103, 19104, 19121, 19130, 19131, 19139, 19142, 19143, 19151, 19153	341
PA	LIFE at Home	PACE	Risk-based Capitation	PACE	Chester, Delaware	59
PA	LIFE Butler County	Medical-only PIHP	Risk-based Capitation	1915(a)	Butler	16
PA	LIFE Lutheran Services	PACE	Risk-based Capitation	PACE	Franklin	15
PA	LIFE NWPA	Medical-only PIHP	Risk-based Capitation	1915(a)	Erie	28
PA	Logisticare Solutions, LLC	Transp PAHP	Risk-based Capitation	1902(a)(70)	Philadelphia	406,732
PA	McKesson Health Solutions	Disease Management PAHP	Risk-based Capitation	1915(b)	Bedford, Blair, Bradford, Cambria, Cameron, Carbon, Centre, Clarion, Clearfield, Clinton, Columbia, Crawford, Elk, Erie, Forest, Franklin, Fulton, Huntington, Jefferson, Juniata, Lackwanna, Luzerne, Lycoming, McKean, Mercer, Mifflin, Monroe, Montour, Northumberland, Pike, Potter, Schuylkill, Snyder, Somerset, Sullivan, Susquehanna, Tioga, Union, Venango, Warren, Wayne, Wyoming	50,788
PA	Mercy LIFE	PACE	Risk-based Capitation	PACE	19106, 19107, 19111, 19114, 19115, 19116, 19123, 19124, 19125, 19134, 19135, 19136, 19137, 19145, 19146, 19147, 19148, 19149, 19152, 19154	234
PA	New Courtland LIFE	Medical-only PIHP	Risk-based Capitation	1915(a)	Philadelphia County zip codes 19118, 19119, 19120, 19126, 19127, 19128, 19129, 19132, 19138, 19141,	113
PA	Senior LIFE Johnstown	PACE	Risk-based Capitation	PACE	Blair, Cambria, Dauphin, Somerset County zip codes 15531, 15928, 15935, 15953 and 15963, Westmoreland County zip codes 15944 and 15954, York	145
PA	Unison Health Plan / MedPLUS	Commercial MCC	Risk-based Capitation	1915(b)	Adams, Allegheny, Armstrong, Beaver, Berks, Butler, Cumberland, Dauphin, Fayette, Greene, Indiana, Lancaster, Lawrence, Lebanon, Lehigh, Northampton, Perry, Washington, Westmoreland, York	90,679

Blank or 0 "Number of Enrollees" indicates Plan had not been implemented as of 6/30/2009

June 30, 2009

State	Plan	Managed Care Entity	Reimbursement Arrangement	Operating Authority	Geographic Area Served	Number of Enrollees
ΡΑ	Unison Health Plan/MedPlus - VOL	Commercial MCO	Risk-based Capitation	1915(a)	Blair, Bradford, Cambria, Carbon, Clarion, Columbia, Crawford, Erie, Forest, Franklin, Jefferson, Lackawanna, Luzerne, Mercer, Monroe, Montour, Pike, Schuylkill, Somerset, Sullivan, Susquehanna, Warren, Wyoming	30,188
PA	UPMC Health Plan, Inc./UPMC for You	Commercial MCO	Risk-based Capitation	1915(b)	Allegheny, Armstrong, Beaver, Butler, Fayette, Greene, Indiana, Lawrence, Washington, Westmoreland	90,899
PA	UPMC Health Plan, Inc./UPMC for You - VOL	Commercial MCO	Risk-based Capitation	1915(a)	Bedford, Blair, Cambria, Clearfield, Crawford, Mercer, Somerset, Venango	5,607
PA	Value Behavioral Health of PA (Greene County)	MH/SUD PIHP	Risk-based Capitation	1915(b)	Greene	5,998
PR	American Health Medicare	Commercial MCO	Risk-based Capitation	1915(a)	Adjuntas, Aguada, Aguadilla, Aguas Buenas, Aibonito, Añasco, Arecibo, Arroyo, Barceloneta, Barranquitas, Bayamón, Cabo Rojo, Caguas, Camuy, Canovanas, Carolina, Cataño, Cayey, Ceiba, Ciales, Cidra, Coamo, Comerio, Corozal, Culebra, Dorado, Fajardo, Florida, Guanica, Guayama, Guayanilla, Guaynabo, Gurabo, Hatillo, Hormigueros, Humacao, Isabela, Jayuya, Juana Díaz, Juncos, Lajas, Lares, Las Marias, Las Piedras, Lioza, Luquillo, Manatí, Maricao, Maunabo, Mayagüez, Moca, Morovis, Naguabo, Naranjito, Orocovis, Patillas, Peñuelas, Ponce, Quebradillas, Rincon, Río Grande, Sabana Grande, Salinas, San German, San Juan, San Lorenzo, San Sebastian, Santa Isabel, Toa Alta, Toa Baja, Trujillo Alto, Utuado, Vega Alta, Vega Baja, Vieques, Villalba, Yabucoa, Yauco	14,134
PR	APS Healthcare	MH/SUD PIHP	Risk-based Capitation	1915(a)	Aguas Buenas, Arecibo, Barceloneta, Caguas, Camuy, Canovanas, Carolina, Cayey, Ceiba, Ciales, Cidra, Culebra, Fajardo, Florida, Gurabo, Hatillo, Humacao, Juncos, Lares, Las Piedras, Loiza, Luquillo, Manati, Morovis, Naguabo, Quebradillas, Rio Grande, San Lorenzo, Trujillo Alto, Utuado, Vega Baja, Vieques, Yabucoa	323,126
PR	FHC Healthcare	MH/SUD PIHP	Risk-based Capitation	1915(a)	Adjuntas, Aibonito, Arroyo, Barranquitas, Coamo, Guanica, Guayama, Guayanilla, Jayuya, Juana Diaz, Maunabo, Orocovis, Patillas, Penuelas, Ponce, Salinas, Santa Isabel, Villalba, Yauco	182,176
PR	Humana Health Plans of Puerto Rico, Inc.	Commercial MCO	Risk-based Capitation	1915(a)	Aguas Buenas, Aibonito, Arroyo, Barranquitas, Caguas, Cayey, Cidra, Coamo, Guayama, Gurabo, Humacao, Juana Diaz, Juncos, Las Piedras, Maunabo, Naguabo, Orocovis, Patillas, Salinas, San Lorenzo, Santa Isabel, Villalba, Yabucoa	210,422

Blank or 0 "Number of Enrollees" indicates Plan had not been implemented as of 6/30/2009

June 30, 2009

State	Plan	Managed Care Entity	Reimbursement Arrangement	Operating Authority	Geographic Area Served	Number of Enrollees
PR	Humana Puerto Rico	Commercial MCO	Risk-based Capitation	1915(a)	Adjuntas, Aguada, Aguadilla, Aguas Buenas, Aibonito, Añasco, Arecibo, Arroyo, Barceloneta, Barranquitas, Bayamón, Cabo Rojo, Caguas, Camuy, Canóvanas, Carolina, Cataño, Cayey, Ceiba, Ciales, Cidra, Coamo, Comerío, Corozal, Culebra, Dorado, Fajardo, Florida, Guanica, Guayama, Guayanilla, Guaynabo, Gurabo, Hatillo, Hormigueros, Humacao, Isabela, Jayuya, Juana Díaz, Juncos, Lajas, Lares, Las Marias, Las Piedras, Loíza, Luquillo, Manatí, Maricao, Maunabo, Mayaguëz, Moca, Morovis, Naguabo, Naranjito, Orocovis, Patillas, Peñuelas, Ponce, Quebradillas, Rincon, Río Grande, Sabana Grande, Salinas, San German, San Juan, San Lorenzo, San Sebastian, Santa Isabel, Toa Alta, Toa Baja, Trujillo Alto, Utuado, Vega Alta, Vega Baja, Vieques, Villalba, Yabucoa, Yauco	8,338
PR	MCS Advantage	Commercial MCO	Risk-based Capitation	1915(a)	Adjuntas, Aguada, Aguadilla, Aguas Buenas, Aibonito, Añasco, Arecibo, Arroyo, Barceloneta, Barranquitas, Bayamón, Cabo Rojo, Caguas, Camuy, Canovanas, Carolina, Cataño, Cayey, Ceiba, Ciales, Cidra, Coamo, Comerio, Corozal, Culebra, Dorado, Fajardo, Florida, Guanica, Guayama, Guayanilla, Gurabo, Gyanabo, Hatillo, Hormigueros, Humacao, Isabela, Jayuya, Juana Díaz, Juncos, Lajas, Lares, Las Marías, Las Piedras, Loiza, Luquillo, Manatí, Maricao, Maunabo, Mayagüez, Moca, Morovis, Naguabo, Naranjito, Orocovis, Patillas, Peñuelas, Ponce, Quebradillas, Rincón, Río Grande, Sabana Grande, Salinas, San German, San Juan, San Lorenzo, San Sebastián, Santa Isabel, Toa Alta, Toa Baja, Trujillo Alto, Utuado, Vega Alta, Vega Baja, Vieques, Villalba, Yabucoa, Yauco	40,124
PR	MCS Health Management Options, Inc.	Commercial MCO	Risk-based Capitation	1915(a)	Aguada, Aguadilla, Añasco, Cabo Rojo, Canovanas, Carolina, Ceiba, Culebra, Fajardo, Hormigueros, Isabela, Lajas, Las Marias, Loiza, Luquillo, Maricao, Mayaguez, Moca, Rincon, Rio Grande, Sabana Grande, San German, San Juan, San Sebastian, Trujillo Alto, Vieques	260,470

Blank or 0 "Number of Enrollees" indicates Plan had not been implemented as of 6/30/2009

June 30, 2009

State	Plan	Managed Care Entity	Reimbursement Arrangement	Operating Authority	Geographic Area Served	Number of Enrollees
PR	MMM Healthcare Inc.	Commercial MCO	Risk-based Capitation	1915(a)	Adjuntas, Aguada, Aguadilla, Aguas Buenas, Aibonito, Añasco, Arecibo, Arroyo, Barceloneta, Barranquitas, Bayamón, Cabo Rojo, Caguas, Camuy, Canovanas, Carolina, Cataño, Cayey, Ceiba, Ciales, Cidra, Coamo, Comerio, Corozal, Culebra, Dorado, Fajardo, Florida, Guanica, Guayama, Guayanilla, Guaynabo, Gurabo, Hatillo, Hormigueros, Humacao, Isabela, Jayuya, Juana Díaz, Juncos, Lajas, Lares, Las Marías, Las Piedras, Lioza, Luquillo, Manatí, Maricao, Maunabo, Mayaguëz, Moca, Morovis, Naguabo, Naranjito, Orocovis, Patillas, Peñuelas, Ponce, Quebradillas, Rincón, Río Grande, Sabana Grande, Salinas, San German, San Juan, San Lorenzo, San Sebastián, Santa Isabel, Toa Alta, Toa Baja, Trujillo Alto, Utuado, Vega Alta, Vega Baja, Vieques, Villalba, Yabucoa, Yauco	48,755
PR	PMC Medicare Choice	Commercial MCO	Risk-based Capitation	1915(a)	Adjuntas, Aguada, Aguadilla, Aguas Buenas, Aibonito, Añasco, Arecibo, Arroyo, Barceloneta, Barranquitas, Bayamón, Cabo Rojo, Caguas, Camuy, Canovanas, Carolina, Cataño, Cayey, Ceiba, Ciales, Cidra, Coamo, Comerio, Corozal, Culebra, Dorado, Fajardo, Florida, Guanica, Guayama, Guayanilla, Guaynabo, Gurabo, Hatillo, Hormigueros, Humacao, Isabela, Jayuya, Juana Díaz, Juncos, Lajas, Lares, Las Marías, Las Piedras, Lioza, Luquillo, Manatí, Maricao, Maunabo, Mayaguëz, Moca, Morovis, Naguabo, Naranjito, Orocovis, Patillas, Peñuelas, Ponce, Quebradillas, Rincón, Río Grande, Sabana Grande, Salinas, San German, San Juan, San Lorenzo, San Sebastián, Santa Isabel, Toa Alta, Toa Baja, Trujillo Alto, Utuado, Vega Alta, Vega Baja, Vieques, Villalba, Yabucoa, Yauco	32,093
PR	Salud Dorada con Medicare	Commercial MCO	Risk-based Capitation	1915(a)	Adjuntas, Aguada, Aguadilla, Aguas Buenas, Aibonito, Añasco, Arecibo, Arroyo, Barceloneta, Barranquitas, Bayamon, Cabo Rojo, Caguas, Camuy, Canovanas, Carolina, Cataño, Cayey, Ceiba, Ciales, Cidra, Coamo, Comerio, Corozal, Culebra, Dorado, Fajardo, Florida, Guanica, Guayama, Guayanilla, Guaynabo, Gurabo, Hatillo, Hormigueros, Humacao, Isabela, Jayuya, Juana Díaz, Juncos, Lajas, Lares, Las Marías, Las Piedras, Loiza, Luquillo, Manatí, Maricao, Maunabo, Mayagüez, Moca, Morovis, Naguabo, Naranjito, Orocovis, Patillas, Peñuelas, Ponce, Quebradillas, Rincón, Río Grande, Sabana Grande, Salinas, San German, San Juan, San Lorenzo, San Sebastián, Santa Isabel, Toa Alta, Toa Baja, Trujillo Alto, Utuado, Vega Alta, Vega Baja, Vieques, Villalba, Yabucoa, Yauco	3,292

Blank or 0 "Number of Enrollees" indicates Plan had not been implemented as of 6/30/2009

June 30, 2009

State	Plan	Managed Care Entity	Reimbursement Arrangement	Operating Authority	Geographic Area Served	Number of Enrollees
PR	Triple S	Commercial MCO	Risk-based Capitation	1915(a)	Adjuntas, Aguada, Aguadilla, Aguas Buenas, Aibonito, Añasco, Arecibo, Arroyo, Barceloneta, Barranquitas, Bayamón, Cabo Rojo, Caguas, Camuy, Canovanas, Carolina, Cataño, Cayey, Ceiba, Ciales, Cidra, Coamo, Comerio, Corozal, Culebra, Dorado, Fajardo, Florida, Guanica, Guayama, Guayanilla, Guaynabo, Gurabo, Hatillo, Hormigueros, Humacao, Isabela, Jayuya, Juana Díaz, Juncos, Lajas, Lares, Las Marías, Las Piedras, Lioza, Luquillo, Manatí, Maricao, Maunabo, Mayaguëz, Moca, Morovis, Naguabo, Naranjito, Orocovis, Patillas, Peñuelas, Ponce, Quebradillas, Rincón, Río Grande, Sabana Grande, Salinas, San German, San Juan, San Lorenzo, San Sebastián, Santa Isabel, Toa Alta, Toa Baja, Trujillo Alto, Utuado, Vega Alta, Vega Baja, Vieques, Villalba, Yabucoa, Yauco	18,405
PR	Triple-S, Inc.	Commercial MCO	Risk-based Capitation	1915(a)	Adjuntas, Arecibo, Barceloneta, Bayamón, Camuy, Cataño, Ciales, Comerío, Corozal, Dorado, Florida, Guanica, Guayanilla, Guaynabo, Hatillo, Jayuya, Lares, Manati, Morovis, Naranjito, Penuelas, Ponce, Quebradillas, Toa Alta, Toa Baja, Utuado, Vega Alta, Vega Baja, Yauco	323,026
RI	Blue Cross & Blue Shield of Rhode Island	Commercial MCO	Risk-based Capitation	1115	Statewide	13,638
RI	Neighborhood Health Plan of Rhode Island	Medicaid MCO	Risk-based Capitation	1115	Statewide	74,027
RI	PACE Organization of Rhode Island	PACE	Risk-based Capitation	PACE	Statewide except for Zip Codes Block Island 02807	164
RI	United HealthCare Dental - RIte Smiles	Dental PAHP	Risk-based Capitation	1115	Statewide	41,717
RI	United HealthCare of New England	Commercial MCO	Risk-based Capitation	1115	Statewide	32,578
SC	Absolute Total Care	Medicaid MCO	Risk-based Capitation	1915(a)	Aiken, Allendale, Anderson, Bamberg, Barnwell, Beaufort, Berkely, Calhoun, Charleston, Cherokee, Chester, Chesterfield, Clarendon, Colleton, Darlington, Dillon, Dorchester, Edgefield, Fairfield, Florence, Greenville, Hampton, Horry, Jasper, Kershaw, Lancaster, Laurens, Lee, Lexington, Marion, Marlboro, Newberry, Oconee, Orangeburg, Pickens, Richland, Saluda, Spartanburg,	46,270

Sumter, Union, Williamsburg, York

Blank or 0 "Number of Enrollees" indicates Plan had not been implemented as of 6/30/2009

June 30, 2009

State	Plan	Managed Care Entity	Reimbursement Arrangement	Operating Authority	Geographic Area Served	Number of Enrollees
SC	BlueChoice Health Plan	Medicaid MCO	Risk-based Capitation	1915(a)	Abbeville, Allendale, Anderson, Bamberg, Barnwell, Beaufort, Berkeley, Calhoun, Charleston, Cherokee, Chester, Chesterfield, Clarendon, Colleton, Darlington, Dorchester, Fairfield, Florence, Greenville, Hampton, Jasper, Kershaw, Lancaster, Laurens, Lee, Lexington, Newberry, Oconee, Orangeburg, Pickens, Richland, Spartanburg, Sumter, Union, Williamsburg, York	19,464
SC	Carolina Crescent Health Plan	Medicaid MCO	Risk-based Capitation	1915(a)	Abbeville, Aiken, Allendale, Anderson, Bamberg, Barnwell, Beaufort, Berkeley, Calhoun, Charleston, Cherokee, Chester, Chesterfield, Clarendon, Colleton, Darlington, Dillon, Dorchester, Edgefield, Fairfield, Florence, Georgetown, Greenville, Greenwood, Hampton, Horry, Jasper, Kershaw, Lancaster, Laurens, Lee, Lexington, Marion, Marlboro, McCormick, Newberry, Oconee, Orangeburg, Pickens, Richland, Saluda, Spartanburg, Sumter, Union, Williamsburg, York	33,867
SC	CHCcares of South Carolina	Medicaid MCO	Risk-based Capitation	1915(a)	Aiken, Bamberg, Barnwell, Berkley, Calhoun, Cherokee, Chester, Chesterfield, Clarendon, Colleton, Dorchester, Edgefield, Fairfield, Kershaw, Lancaster, Lexington, McCormick, Newberry, Orangeburg, Richland, Saluda, Sumter, Union, York	4,254
SC	First Choice by Select Health of South Carolina, Inc.	Medicaid MCO	Risk-based Capitation	1915(a)	Abbeville, Aiken, Allendale, Anderson, Bamberg, Barnwell, Beaufort, Berkeley, Calhoun, Charleston, Cherokee, Chester, Chesterfield, Clarendon, Colleton, Darlington, Dillon, Dorchester, Edgefield, Fairfield, Florence, Georgetown, Greenville, Greenwood, Hampton, Horry, Jasper, Kershaw, Lancaster, Laurens, Lee, Lexington, Marion, Marlboro, McCormick, Newberry, Oconee, Orangeburg, Pickens, Richland, Saluda, Spartanburg, Sumter, Union, Williamsburg, York	184,059
SC	Logisticare	Transp PAHP	Risk-based Capitation	1902(a)(70)	Region 3, Region 4, Region 5, Region 6	508,817
SC	Medical Transportation Management (MTM)	Transp PAHP	Risk-based Capitation	1902(a)(70)	Region 1, Region 2	254,408
SC	Medically Fragile Children	Medical-only PAHP	Risk-based Capitation	1915(a)	Anderson, Berkeley, Charleston, Dorchester, Greenville, Lexington, Oconee, Pickens, Richland	142
SC	Palmetto SeniorCare (PACE)	PACE	Risk-based Capitation	PACE	Lexington, Richland	375
SC	South Carolina Solutions	PCCM	Fee-For-Service	1932(a)	Statewide	90,136

Blank or 0 "Number of Enrollees" indicates Plan had not been implemented as of 6/30/2009

June 30, 2009

State	Plan	Managed Care Entity	Reimbursement Arrangement	Operating Authority	Geographic Area Served	Number of Enrollees
SC	The Oaks PACE	PACE	Risk-based Capitation	PACE	Orangeburg County	32
SC	Unison Health Plan of SC	Medicaid MCO	Risk-based Capitation	1915(a)	Abbeville, Aiken, Allendale, Anderson, Bamberg, Barnwell, Beaufort, Berkeley, Calhoun, Chester, Chesterfield, Clarendon, Colleton, Darlington, Dillon, Dorchester, Edgefield, Fairfield, Florence, Georgetown, Greenville, Hampton, Horry, Jasper, Kershaw, Lancaster, Laurens, Lee, Lexington, Marion, Marlboro, Newberry, Oconee, Orangeburg, Pickens, Richland, Saluda, Sumter, Union, Williamsburg, York	53,868
SD	PRIME	PCCM	Fee-For-Service	1932(a)	Statewide	85,476
TN	Alexian Brothers Community Services	PACE	Risk-based Capitation	PACE	Hamilton	309
TN	AmeriChoice - East TN	Medicaid MCO	Risk-based Capitation	1115	East Tennessee	172,670
TN	AmeriChoice - Middle TN	Medicaid MCO	Risk-based Capitation	1115	Middle Tennessee	189,868
TN	AmeriChoice - West TN	Medicaid MCO	Risk-based Capitation	1115	West Tennessee	162,647
TN	AmeriGroup Community Care	Medicaid MCO	Risk-based Capitation	1115	Middle Tennessee	189,937
TN	Doral Dental of Tennessee, LLC	*Dental Benefit Manager	Administrative Services Fee	1115	Statewide	678,776
TN	Premier Behavioral Systems of TN	MH/SUD PIHP	Risk-based Capitation	1115	Statewide	71,661
TN	SXC Health Solution Corperation	*Pharmacy Benefit Manager	Administrative Services Fee	1115	Statewide	1,230,750
TN	Volunteer State Health Plan (Bluecare) - East	Medicaid MCO	Risk-based Capitation	1115	East Tennessee	249,726
TN	Volunteer State Health Plan (Bluecare) - West	Medicaid MCO	Risk-based Capitation	1115	West Tennessee	194,241

Blank or 0 "Number of Enrollees" indicates Plan had not been implemented as of 6/30/2009

June 30, 2009

State	Plan	Managed Care Entity	Reimbursement Arrangement	Operating Authority	Geographic Area Served	Number of Enrollees
TN	Volunteer State Health Plan (TennCare Select)	*Prepaid Inpatient Health Plan (PIHP), partial risk, partial capitation	Partial Capitation	1115	Statewide	71,661
ТХ	Aetna	Commercial MCO	Risk-based Capitation	1915(b)	Atascosa, Bexar, Comal, Denton, Guadalupe, Hood, Johnson, Kendall, Medina, Parker, Tarrant, Wilson, Wise	38,597
ТХ	Amerigroup (STAR)	Medicaid MCO	Risk-based Capitation	1915(b)	Bastrop, Brazoria, Burnet, Caldwell, Collin, Dallas, Denton, Ellis, Fort Bend, Galveston, Harris, Hays, Hood, Hunt, Johnson, Kaufman, Lee, Montgomery, Navarro, Parker, Rockwell, Tarrant, Travis, Waller, Williamson, Wise	351,524
ТХ	Amerigroup (STAR+PLUS)	Medicaid MCO	Risk-based Capitation	1915(b), 1915(b)/(c)	Atascosa, Bastrop, Bexar, Blanco, Brazoria, Burnet, Caldwell, Comal, Fort Bend, Galveston, Guadalupe, Harris, Hays, Kendall, Lee, Medina, Montgomery, Travis, Waller, Williamson, Wilson	54,887
ТХ	Bienvivir Senior Health Service	PACE	Risk-based Capitation	PACE	79901, 79902, 79903, 79904, 79905, 79907, 79915, 79924, 79925, 79930, 79935, 79936	761
ТХ	Community First	Commercial MCO	Risk-based Capitation	1915(b)	Atascosa, Bexar, Comal, Guadalupe, Kendall, Medina, Wilson	72,332
ТХ	Community Health Choice	Medicaid MCO	Risk-based Capitation	1915(b)	Brazoria, Fort Bend, Galveston, Harris, Montgomery, Waller	98,795
ТХ	Cook Children's	Medicaid MCO	Risk-based Capitation	1915(b)	Denton, Hood, Johnson, Parker, Tarrant, Wise	40,990
ТХ	Driscoll	Medicaid MCO	Risk-based Capitation	1915(b)	Aransas, Bee, Calhoun, Jim Wells, Kleberg, Nueces, Refugio, San Patricio, Victoria	36,982
ТХ	El Paso First Premier	Commercial MCO	Risk-based Capitation	1915(b)	El Paso	39,914
тх	Evercare	Medicaid MCO	Risk-based Capitation	1915(b), 1915(b)/(c)	Bastrop, Blanco, Brazoria, Burnet, Caldwell, Crosby, Floyd, Fort Bend, Galveston, Garza, Hale, Harris, Hays, Hockley, Lamb, Lee, Lubbock, Lynn, Montgomery, Terry, Travis, Waller, Williamson	54,488
тх	First Care	Commercial MCO	Risk-based Capitation	1915(b)	Crosby, Floyd, Garza, Hale, Hockley, Lamb, Lubbock, Lynn, Terry	24,937
ТХ	Jan Werner Adult Day Care Center	PACE	Risk-based Capitation	PACE	79015, 79101, 79102, 79103, 79104, 79106, 79107, 79108, 79109, 79110, 79111, 79118, 79119, 79121, 79124	128

Blank or 0 "Number of Enrollees" indicates Plan had not been implemented as of 6/30/2009

June 30, 2009

State	Plan	Managed Care Entity	Reimbursement Arrangement	Operating Authority	Geographic Area Served	Number of Enrollees
ТХ	McKesson Health Solutions	Disease Management PAHP	Risk-based Capitation	1915(b)	Statewide	54,794
ТХ	Molina (STAR)	Medicaid MCO	Risk-based Capitation	1915(b)	Brazoria, Fort Bend, Galveston, Harris, Montgomery, Waller	10,145
ТХ	Molina (STAR+Plus)	Medicaid MCO	Risk-based Capitation	1915(b), 1915(b)/(c)	Atascosa, Bexar, Brazoria, Comal, Fort Bend, Galveston, Guadalupe, Harris, Kendall, Medinal, Montgomery, Waller, Wilson	17,079
ТХ	Parkland Community Health Plan	Medicaid MCO	Risk-based Capitation	1915(b)	Collin, Dallas, Ellis, Hunt, Kaufman, Navarro, Rockwall	122,684
ΤΧ	PCCM	PCCM	Fee-For-Service	1932(a)	Anderson, Andrews, Angelina, Archer, Armstrong, Austin, Bailey, Bandera, Baylor, Bell, Bordon, Bosque, Bowie, Brazos, Brewster, Briscoe, Brooks, Brown, Burleson, Callahan, Cameron, Camp, Carson, Cass, Castro, Chambers, Cherokee, Childress, Clay, Cochran, Coke, Coleman, Collingsworth, Colorado, Comanche, Concho, Cooke, Coryell, Cottle, Crane, Crockett, Dallam, Dawson, Deaf Smith, Delta, DeWitt, Dickens, Dimmit, Donley, Duval, Eastland, Ector, Edwards, Erath, Falls, Fannin, Fayette, Fisher, Foard, Franklin, Freestone, Frio, Gaines, Gillespie, Glasscock, Goliad, Gonzales, Gray, Grayson, Gregg, Grimes, Hall, Hamilton, Hansford, Hardeman, Hardin, Harrison, Hartley, Haskell, Hemphill, Henderson, Hildalgo, Hill, Hopkins, Houston, Howard, Hutchinson, Irion, Jack, Jackson, Jasper, Jeff Davis, Jefferson, Jim Hogg, Jones, Karnes, Kenedy, Kent, Kerr, Kimble, King, Kinney, Knox, La Salle, Lamar, Lampasas, Lavaca, Leon, Liberty, Limestone, Lipscomb, Live Oak, Llano, Loving, Madison, Marion, Martin, Mason, Matagorda, Maverick, McCulloch, McLennan, McMullen, Menard, Midland, Milam, Mills, Mitchell, Montague, Moore, Morris, Motley, Nacogdoches, Newton, Nolan, Ochiltree, Oldham, Orange, Palo Pinto, Panola, Parmer, Pecos, Polk, Potter, Presidio, Rains, Randall, Reagan, Real, Red River, Reeves, Roberts, Robertson, Runnels, Sabine, San Augustine, San Jacinto, San Saba, Schleicher, Scurry, Shackelford, Shelby, Sherman, Smith, Somervell, Starr, Stephens, Sterling, Stonewall, Sutton, Swisher, Taylor, Terrell, Throckmorton, Titus, Tom Green, Trinity, Tyler, Upshur, Upton, Uvalde, Val Verde, Van Zandt, Walker, Ward, Washington, Webb, Wharton, Wheeler, Wichita, Wilbarger, Willacy, Winkler, Wood, Yoakum, Young, Zapata, Zavala	732,219

June 30, 2009

State	Plan	Managed Care Entity	Reimbursement Arrangement	Operating Authority	Geographic Area Served	Number of Enrollees
тх	Superior HealthPlan (STAR Health)	Medicaid MCO	Risk-based Capitation	1915(a)	Statewide	29,508
ТХ	Superior HealthPlan (STAR)	Medicaid MCO	Risk-based Capitation	1915(b)	Atascosa, Bastrop, Bexar, Burnet, Caldwell, Comal, Crosby, El Paso, Floyd, Garza, Guadalupe, Hale, Hays, Hockley, Hudspeth, Kendall, Lamb, Lee, Lubbock, Lynn, Medina, Terry, Travis, Williamson, Wilson	211,806
ТХ	Superior HealthPlan (STAR+Plus)	Medicaid MCO	Risk-based Capitation	1915(b), 1915(b)/(c)	Aransas, Atascosa, Bee, Bexar, Calhoun, Comal, Guadalupe, Jim Wells, Kendall, Kleberg, Medina, Nueces, Refugio, San Patricio, Victoria, Wilson	35,680
ТХ	Texas Children's Health Plan	Medicaid MCO	Risk-based Capitation	1915(b)	Brazoria, Fort Bend, Galveston, Harris, Montgomery, Waller	153,468
ТХ	Unicare	Commercial MCO	Risk-based Capitation	1915(b)	Collin, Dallas, Ellis, Hunt, Kaufman, Navarro, Rockwall	23,699
ТХ	United	Commercial MCO	Risk-based Capitation	1915(b)	Brazoria, Fort Bend, Galveston, Harris, Montgomery, Waller	10,587
ТХ	ValueOptions	MH/SUD PIHP	FFS/Some Risk Based Capitation	1915(b)	Collin County, Dallas County, Ellis County, Hunt County, Kaufman County, Navarro County, Rockwall County	306,513
UT	Bear River Mental Health	Mental Health PIHP	Risk-based Capitation	1115, 1915(b)	Box Elder, Cache, Rich	12,284
UT	Central Utah Counseling Center	Mental Health PIHP	Risk-based Capitation	1115, 1915(b)	Juab, Millard, Piute, Sanpete, Sevier, Wayne	7,115
UT	Davis Behavioral Health	Mental Health PIHP	Risk-based Capitation	1115, 1915(b)	Davis	16,430
UT	Four Corners Community Behavioral Health	Mental Health PIHP	Risk-based Capitation	1115, 1915(b)	Carbon, Emery, Grand	4,544
UT	Healthy U	Medical-only PIHP	Non-risk Capitation	1115, 1915(b)	Davis County, Salt Lake County, Utah County, Weber County	29,338
UT	Molina Healthcare of Utah (Molina)	Medical-only PIHP	Non-risk Capitation	1115, 1915(b)	Davis, Salt Lake, Utah, Weber	42,116
UT	Non-Emergency Medical Transportation	Transp PAHP	Risk-based Capitation	1915(b)	Statewide	176,036
UT	Northeastern Counseling Center	Mental Health PIHP	Risk-based Capitation	1115, 1915(b)	Daggett, Duchesne, Uintah	4,207

Blank or 0 "Number of Enrollees" indicates Plan had not been implemented as of 6/30/2009

June 30, 2009

State	Plan	Managed Care Entity	Reimbursement Arrangement	Operating Authority	Geographic Area Served	Number of Enrollees
UT	Select Access	PCCM	Fee-For-Service	1115, 1915(b)	Davis County, Salt Lake County, Utah County, Weber County	58,484
UT	Southwest Behavioral Health Services	Mental Health PIHP	Risk-based Capitation	1115, 1915(b)	Beaver, Garfield, Iron, Kane, Washington	18,006
UT	Valley Mental Health	Mental Health PIHP	Risk-based Capitation	1115, 1915(b)	Salt Lake, Summit, Tooele	83,812
UT	Wasatch Mental Health	Mental Health PIHP	Risk-based Capitation	1115, 1915(b)	Utah County	34,822
UT	Weber Human Services	Mental Health PIHP	Risk-based Capitation	1115, 1915(b)	Morgan, Weber	20,342
VA	AllCare for Seniors	PACE	Risk-based Capitation	PACE	Buchanan, Dickerson, Russell, Tazewell	27
VA	AmeriGroup Community Care	Medicaid MCO	Risk-based Capitation	1915(b)	Alexandria City, Arlington County, Fairfax City, Fairfax County, Falls Church City, Fauquier County, Loudoun County, Manassas City, Manassas Park City, Prince William County	24,889
VA	Anthem Healthkeepers Plus	Commercial MCO	Risk-based Capitation	1915(b)	Accomack County, Albemarle County, Alexandria City, Amelia County, Arlington County, Brunswick County, Buckingham County, Caroline County, Charles City County, Charlottesville City, Chesapeake City, Chesterfield County, Clarke County, Colonial Heights City, Cumberland County, Dinwiddie County, Emporia City, Essex County, Fairfax City, Fairfax County, Falls Church City, Fauquier County, Fluvanna County, Franklin City, Frederick County, Fredericksburg City, Gloucester County, Goochland County, Greene County, Greensville County, Halifax County, Hampton City, Hanover County, Henrico County, Hopewell City, Isle of Wight County, James City County, King and Queen County, King George County, King William County, Lancaster County, Loudoun County, Louisa County, Lunenburg County, Madison County, Manassas City, Manassas Park City, Mathews County, Mecklenburg County, Niddlesex County, Nelson County, New Kent County, Northumberland County, Nottoway County, Orange County, Petersburg City, Poquoson City, Portsmouth City, Powhatan County, Prince Edward County, Prince George County, Southampton County, Spotsylvania County, Stafford County, Suffolk City, Surry County, Sussex County, Virginia Beach City, Warren County, Westmoreland County, Williamsburg City, Winchester City, York County	163,028

June 30, 2009

State	Plan	Managed Care Entity	Reimbursement Arrangement	Operating Authority	Geographic Area Served	Number of Enrollees
VA	LogistiCare Solutions	Transp PAHP	Risk-based Capitation	1902(a)(70)	Statewide	520,773
VA	MEDALLION	PCCM	Fee-For-Service	1915(b)	Alleghany County, Bath County, Bland County, Bristol City, Buchanan County, Carroll County, Covington City, Craig County, Dickenson County, Galax, Grayson County, Highland County, Lee County, Norton, Russell, Scott County, Smyth County, Tazewell County, Washington County, Wise County	54,101
VA	Mountain Empire	PACE	Risk-based Capitation	PACE	Lee, Norton, Scott, Wise	48
VA	Optima Family Care	Commercial MCO	Risk-based Capitation	1915(b)	Accomack County, Albemarle County, Amelia County, Amherst County, Appomattox County, Augusta County, Brunswick County, Buckingham County, Campbell County, Caroline County, Charles City County, Charlotte County, Charlottesville City, Chesapeake City, Chesterfield County, Clarke County, Colonial Heights City, Cumberland County, Danville City, Dinwiddie County, Emporia City, Essex County, Fluvanna County, Franklin City, Frederick County, Gloucester County, Goochland County, Greene County, Greensville County, Halifax County, Hampton City, Hanover County, Harrisonburg City, Henrico County, Hopewell City, Isle of Wight County, James City County, King and Queen County, King William County, Madison County, Louisa County, Lunenburg County, Madison County, Nelson County, Mecklenburg County, Northumberland County, Nottoway County, Orange County, Page County, Petersburg City, Pittsylvania County, Prince Edward County, Prince George County, Rapahannock County, Shenandoah County, Southampton County, Staunton City, Suffolk City, Surry County, Roskingham County, Shenandoah County, Waynesboro City, Westmoreland County, Williamsburg City, Waynesboro City, Westmoreland County, Williamsburg City, Winchester City, York County	130,954
VA	Riverside Peninsula	PACE	Risk-based Capitation	PACE	Hampton, Newport News, Poquoson, Southeastern portion of York County	114
VA	Sentara Senior Community Care	PACE	Risk-based Capitation	PACE	Chesapeake, Norfolk, Portsmouth, Virginia Beach	126

Blank or 0 "Number of Enrollees" indicates Plan had not been implemented as of 6/30/2009

June 30, 2009

State	Plan	Managed Care Entity	Reimbursement Arrangement	Operating Authority	Geographic Area Served	Number of Enrollees
VA	Southern Health CareNet	Commercial MCO	Risk-based Capitation	1915(b)	Albemarle County, Amelia County, Amherst County, Appomattox County, Augusta County, Buckingham County, Campbell County, Caroline County, Charles City County, Charlottesville, Chesterfield County, Colonial Heights City, Cumberland County, Dinwiddie County, Essex County, Fluvanna County, Goochland County, Greene County, Hanover County, Henrico County, Hopewell City, King and Queen County, King William County, Lancaster County, Louisa County, Lunenburg County, Lynchburg, Mathews County, Mecklenburg County, Middlesex County, Nelson County, New Kent County, Northumberland County, Nottoway County, Orange County, Petersburg City, Powhatan County, Staunton, Surry County, Sussex County, Waynesboro, Westmoreland County	18,896
VA	Virginia Premier Health Plan	Medicaid MCO	Risk-based Capitation	1915(b)	Accomack County, Albemarle County, Amelia County, Appomattox County, Augusta County, Bedford City, Bedford County, Botetourt County, Brunswick County, Buckingham County, Buena Vista City, Campbell County, Caroline County, Charles City County, Charlotte County, Charlottesville City, Chesapeake City, Chesterfield County, Clarke County, Colonial Heights City, Culpeper County, Clarke County, Colonial Heights City, Culpeper County, Cumberland County, Danville, Dinwiddie County, Emporia City, Floyd County, Fluvanna County, Franklin City, Franklin County, Frederick County, Fredericksburg City, Giles County, Goochland County, Greene County, Greensville County, Halifax County, Hampton City, Hanover County, Harrisonburg City, Henrico County, Henry County, Hopewell City, King George County, King William County, Lexington City, Louisa County, Lunenburg County, Lynchburg City, Madison County, Martinsville City, Mecklenburg County, Montgomery County, Nelson County, New Kent County, Newport News City, Norfolk City, Northampton County, Netwatan County, Orange County, Page County, Patrick County, Petersburg City, Prince Edward County, Prince George County, Richmond City, Roanoke City, Roanoke County, Rockbridge County, Rockingham County, Salem City, Shenandoah County, Southampton County, Spotsylvania County, Stafford County, Staunton City, Suffolk City, Surry County, Sussex County, Virginia Beach City, Warren County, Waynesboro City, Westmoreland County, Winchester City, Wythe County	128,905
VT	Global Committment to Health	Medicaid MCO	Risk-based Capitation	1115	Statewide	137,385

Blank or 0 "Number of Enrollees" indicates Plan had not been implemented as of 6/30/2009

June 30, 2009

State	Plan	Managed Care Entity	Reimbursement Arrangement	Operating Authority	Geographic Area Served	Number of Enrollees
VT	Vermont PACE	PACE	Risk-based Capitation	PACE	Chittereden, Dorset, Grand Isle, Manchester, Rupert, South Hero	76
WA	Asuris Northwest Health	Commercial MCO	Risk-based Capitation	1932(a)	Spokane County	2,003
WA	City of Seattle Human Services	Disease Management PAHP	Risk-based Capitation	1932(a)	King	8,386
WA	Columbia United Providers	Commercial MCO	Risk-based Capitation	1932(a)	Clark	37,848
WA	Community Health Plan	Commercial MCO	Risk-based Capitation	1932(a)	Adams, Benton, Chelan, Clark, Cowlitz, Douglas, Ferry, Franklin, Grant, Grays Harbor, Island, Jefferson, King, Kitsap, Klickitat, Lewis, Lincoln, Mason, Okanogan, Pacific, Pend Oriellle, Pierce, San Juan, Skagit, Skamania, Snohomish, Spokane, Stevens, Thurston, Wahkiakum, Walla Walla, Whatcom, Yakima	189,559
WA	Group Health Cooperative	Commercial MCO	Risk-based Capitation	1932(a)	King, Kitsap, Pierce, Snohomish, Spokane, Thurston	20,656
WA	Kaiser Foundation Health Plan	Commercial MCO	Risk-based Capitation	1932(a)	Clark, Cowlitz	876
WA	Molina Healthcare	Commercial MCO	Risk-based Capitation	1932(a)	Adams, Asotin, Benton, Chelan, Clallam, Clark, Columbia, Cowlitz, Douglas, Ferry, Franklin, Garfield, Grant, Grays Harbor, King, Kitsap, Kittitas, Lewis, Lincoln, Mason, Okanogan, Pacific, Pend Orielle, Pierce, San Juan, Skagit, Snohomish, Spokane, Stevens, Thurston, Walla Walla, Whatcom, Whitman, Yakima	291,562
WA	Molina Healthcare (WMIP)	Commercial MCO	Risk-based Capitation	1932(a)	Snohomish	2,990
WA	PCCM Tribal Clinics	PCCM	Fee-For-Service	1932(a)	Statewide	4,495
WA	Providence ElderPlace - Seattle	PACE	Risk-based Capitation	PACE	King	319
WA	Regence Blue Shield	Commercial MCO	Risk-based Capitation	1932(a)	Clallam, Grays Harbor, Island, Pacific, Pierce, San Juan, Skagit, Snohomish, Yakima	36,093
WA	Regional Support Network	Mental Health PIHP	Risk-based Capitation	1915(b)	Statewide	949,263

Blank or 0 "Number of Enrollees" indicates Plan had not been implemented as of 6/30/2009

June 30, 2009

State	Plan	Managed Care Entity	Reimbursement Arrangement	Operating Authority	Geographic Area Served	Number of Enrollees
WI	Abri Health Plan Medicaid HMO	Commercial MCO	Risk-based Capitation	1932(a)	Brown, Dodge, Jefferson, Kenosha, Kewaunee, Milwaukee, Outagamie, Ozaukee, Racine, Washington, Waukesha, Waupace, Winnebago	14,403
WI	Abri Health Plan SSI	Commercial MCO	Risk-based Capitation	1932(a)	Brown, Dodge, Jefferson, Kenosha, Kewaunee, Milwaukee, Outagamie, Ozaukee, Racine, Washington, Waukesha, Waupace, Winnebago	1,783
WI	Care Wisconsin First, Inc.	Long Term Care PIHP	Risk-based Capitation	1915(b)/(c)	Columbia, Dodge, Green Lake, Jefferson, Marquette, Washington, Waukesha, Waushara	2,774
WI	Care Wisconsin Health Plan, Inc. (Partnership)	Medicaid MCO	Risk-based Capitation	1932(a)/1915(c)	Dane County	1,115
WI	Children's Community Health Plan - Medicaid HMO	Commercial MCO	Risk-based Capitation	1932(a)	Columbia, Dane, Iowa, Kenosha, Milwaukee, Ozaukee, Racine, Walworth, Washington, Waukesha	21,705
WI	CHP-LTS, Inc.	Long Term Care PIHP	Risk-based Capitation	1915(b)/(c)	Chippewa, Dunn, Eau Claire, Pierce, St. Croix	922
WI	Community Care Health Plan, Inc.	Commercial MCO	Risk-based Capitation	1932(a)/1915(c)	Milwaukee	1,147
WI	Community Care of Central Wisconsin	Long Term Care PIHP	Risk-based Capitation	1915(b)/(c)	Marathon, Portage, Wood	6,122
WI	Community Care Organization (PACE)	PACE	Risk-based Capitation	PACE	Milwaukee	577
WI	Community Care, Inc.	Long Term Care PIHP	Risk-based Capitation	1915(b)/(c)	Calumet, Kenosha, Milwaukee, Ozaukee, Racine, Sheboygan, Walworth, Washington, Waukesha	3,803
WI	Community Health Partnership Partnership	Commercial MCO	Risk-based Capitation	1932(a)	Chippewa, Dunn, Eau Claire	935
WI	Compcare Medicaid HMO	Commercial MCO	Risk-based Capitation	1932(a)	Adams, Ashland, Barron, Bayfield, Buffalo, Burnett, Chippewa, Crawford, Douglas, Dunn, Eau Claire, Grant, Green, Jackson, Juneau, La Crosse, Marquette, Monroe, Pepin, Pierce, Polk, Richland, Rusk, Sauk, Sawyer, St. Croix, Trempealeau, Vernon, Washburn	29,955
WI	Dane County Human Services Department CCF	MH/SUD PIHP	Risk-based Capitation	1915(a)	Dane	134
WI	Dean Health Plan Medicaid HMO	Commercial MCO	Risk-based Capitation	1932(a)	Columbia, Dane, Dodge, Grant, Green, Jefferson, Kenosha, Milwaukee, Ozaukee, Racine, Rock, Sauk, Walworth, Waukesha	41,704

Blank or 0 "Number of Enrollees" indicates Plan had not been implemented as of 6/30/2009

June 30, 2009

State	Plan	Managed Care Entity	Reimbursement Arrangement	Operating Authority	Geographic Area Served	Number of Enrollees
WI	Group Health Cooperative Of Eau Claire Medicaid HMO	Commercial MCO	Risk-based Capitation	1932(a)	Ashland, Barron, Bayfield, Buffalo, Burnett, Chippewa, Clark, Columbia, Crawford, Douglas, Dunn, Eau Claire, Grant, Green, Iowa, Jackson, Juneau, Lafayette, Lincoln, Marathon, Pepin, Pierce, Polk, Price, Rusk, Sauk, Sawyer, St. Croix, Taylor, Trempealeau, Washburn	30,529
WI	Group Health Cooperative of Eau Claire County SSI	Commercial MCO	Risk-based Capitation	1932(a)	Buffalo, Jackson, La Crosse, Monroe, Trempealeau, Vernon	760
WI	Group Health Cooperative Of South Central WI Medicaid HMO	Commercial MCO	Risk-based Capitation	1932(a)	Dane, Monroe, Vernon	3,867
WI	Gundersen Lutheran Health Plan - Medicaid HMO	Commercial MCO	Risk-based Capitation	1932(a)	Buffalo, Crawford, Grant, Jackson, Juneau, La Crosse, Monroe, Trempealeau, Vernon	13,317
WI	Health Tradition Health Plan Medicaid HMO	Commercial MCO	Risk-based Capitation	1932(a)	Buffalo, Crawford, Grant, La Crosse, Monroe, Trempealeau, Vernon	8,069
WI	Independent Care (iCare) - Medicaid HMO	Medicaid MCO	Risk-based Capitation	1932(a)	Kenosha, Milwaukee, Ozaukee, Racine, Sheboygan, Washington, Waukesha	5,200
WI	Independent Care Health Plan SSI	Medicaid MCO	Risk-based Capitation	1932(a)	Kenosha, Milwaukee, Ozaukee, Racine, Sheboygan, Washington, Waukesha	8,372
WI	Lakeland Care District	Long Term Care PIHP	Risk-based Capitation	1915(b)/(c)	Fond du Lac	1,040
WI	Managed Health Services Medicaid HMO	Medicaid MCO	Risk-based Capitation	1932(a)	Brown, Calumet, Clark, Dodge, Fond du lac, Green Lake, Jefferson, Kenosha, Langlade, Manitowoc, Marathon, Marquette, Menominee, Milwaukee, Oconto, Oneida, Outagamie, Ozaukee, Portage, Racine, Rock, Shawano, Sheboygan, Taylor, Vilas, Walworth, Washington, Waukesha, Waupaca, Waushara, Winnebago, Wood	76,347
WI	Managed Health Services SSI	Medicaid MCO	Risk-based Capitation	1932(a)	Kensosha, Milwaukee, Racine, Waukesha	4,751
WI	MercyCare Insurance Company Medicaid HMO	Commercial MCO	Risk-based Capitation	1932(a)	Dane, Green, Jefferson, Rock, Walworth	13,309
WI	Milwaukee County Department on Aging	Long Term Care PIHP	Risk-based Capitation	1915(b)/(c)	Milwaukee	6,796
WI	Milwaukee County Human Services Department Wraparound Milwaukee	MH/SUD PIHP	Risk-based Capitation	1915(a)	Milwaukee	771

Blank or 0 "Number of Enrollees" indicates Plan had not been implemented as of 6/30/2009

June 30, 2009

State	Plan	Managed Care Entity	Reimbursement Arrangement	Operating Authority	Geographic Area Served	Number of Enrollees
WI	Network Health Plan Medicaid HMO	Commercial MCO	Risk-based Capitation	1932(a)	Brown, Calumet, Clark, Dodge, Fond du lac, Forest, Green Lake, Jefferson, Kenosha, Langlade, Lincoln, Manitowoc, Marathon, Marquette, Menominee, Milwaukee, Oconto, Oneida, Outagamie, Ozaukee, Portage, Racine, Rock, Shawano, Sheboygan, Taylor, Vilas, Walworth, Washington, Waukesha, Waupaca, Waushara, Winnebago, Wood	47,302
WI	Network Health Plan - SSI	Commercial MCO	Risk-based Capitation	1932(a)	Kenosha, Milwaukee, Racine, Waukesha	2,657
WI	Northern Bridges	Long Term Care PIHP	Risk-based Capitation	1915(b)/(c)	Ashland, Barron, Bayfield, Burnett, Douglas, Iron, Polk, Price, Rusk, Sawyer, Washburn	870
WI	Partnership Health Plan, Inc.	Commercial MCO	Risk-based Capitation	1932(a)/1915(c)	Chippewa, Dunn, Eau Claire	1,884
WI	Physicians Plus Health Plan - Medicaid HMO	Commercial MCO	Risk-based Capitation	1932(a)	Dane	4,573
WI	Security Health Plan Medicaid HMO	Commercial MCO	Risk-based Capitation	1932(a)	Adams, Ashland, Barron, Chippewa, Clark, Eau Claire, Forest, Iron, Jackson, Juneau, Langlade, Lincoln, Marathon, Oneida, Polk, Portage, Price, Rusk, Sawyer, Shawano, Taylor, Vilas, Washburn, Waupaca, Wood	40,823
WI	Southwest Family Care Alliance	Long Term Care PIHP	Risk-based Capitation	1915(b)/(c)	Crawford, Green, Juneau, Lafayette, Richland, Sauk	917
WI	UnitedHealthcare of WI Medicaid HMO	Commercial MCO	Risk-based Capitation	1932(a)	Ashland, Bayfield, Brown, Burnett, Calumet, Dodge, Douglas, Fond du Lac, Green Lake, Jefferson, Kenosha, Kewaunee, Langlade, Manitowoc, Marathon, Marquette, Menominee, Milwaukee, Oconto, Outagamie, Ozaukee, Polk, Portage, Racine, Rock, Shawano, Sheboygan, Walworth, Washburn, Washington, Waukesha, Waupaca, Waushara, Winnebago, Wood	187,573
WI	UnitedHealthcare of WI SSI	Commercial MCO	Risk-based Capitation	1932(a)	Ashland, Bayfield, Brown, Burnett, Calumet, Dodge, Douglas, Fond du lac, Green Lake, Jefferson, Kenosha, Kewaunee, Langlade, Manitowoc, Marathon, Marquette, Menominee, Milwaukee, Oconto, Outagamie, Ozaukee, Polk, Portage, Racine, Rock, Shawano, Sheboygan, Taylor, Walworth, Washburn, Washington, Waukesha, Waupace, Waushara, Winnebago, Wood	7,346
WI	Unity Health Insurance Medicaid HMO	Commercial MCO	Risk-based Capitation	1932(a)	Columbia, Dane, Dodge, Green, Jefferson, Sauk	11,130
WI	Western Wisconsin Cares	Long Term Care PIHP	Risk-based Capitation	1915(b)/(c)	Buffalo, Clark, Jackson, La Crosse, Monroe, Pepin, Trempealeau, Vernon	3,067

Blank or 0 "Number of Enrollees" indicates Plan had not been implemented as of 6/30/2009

June 30, 2009

State	Plan	Managed Care Entity	Reimbursement Arrangement	Operating Authority	Geographic Area Served	Number of Enrollees
WV	Carelink Health Plan	Commercial MCO	Risk-based Capitation	1915(b), 1937	Boone, Brooke, Clay, Fayette, Hancock, Jackson, Kanawha, Lincoln, Logan, Marshall, Mingo, Nicholas, Ohio, Pleasants, Putnam, Raleigh, Tyler, Webster, Wetzel, Wirt, Wood	45,168
WV	Health Plan of the Upper Ohio Valley	Commercial MCO	Risk-based Capitation	1915(b), 1937	Barbour, Brooke, Doddridge, Gilmer, Hancock, Harrison, Lewis, Marion, Marshall, Monongalia, Ohio, Pleasants, Preston, Randolph, Ritchie, Taylor, Tucker, Tyler, Upshur, Wetzel, Wirt, Wood	29,142
WV	Physician Assured Access System	PCCM	Fee-For-Service	1915(b)	Statewide	14,747
WV	Unicare Health Plan of WV	Commercial MCO	Risk-based Capitation	1915(b), 1937	Barbour, Berkeley, Boone, Braxton, Calhoun, Clay, Doddridge, Fayette, Gilmer, Greenbrier, Hampshire, Harrison, Jackson, Jefferson, Kanawha, Lewis, Lincoln, Logan, Marion, Marshall, McDowell, Mercer, Mineral, Mingo, Monongalia, Monroe, Morgan, Nicholas, Ohio, Pleasants, Pocahontas, Preston, Putnam, Raleigh, Randolph, Ritchie, Roane, Summers, Taylor, Tucker, Tyler, Upshur, Webster, Wetzel, Wirt, Wood, Wyoming	75,384
					TOTAL NUMBER OF ENROLLEES:	50,224,705

- Arizona The State Medicaid Enrollment increase was due to the economy. Bridgeway² is now providing family planning services for the SOBRA family planning population.
- Georgia The State Medicaid Enrollment increase was due to the economy.
- Hawaii APS BHS, Child & Adolescent Mental Health Division, Department, and Early Intervention Programs, Department of Health are no longer valid mental PHIP plans under the Hawaii Quest Expanded (QEx) due to the removal of their mental health carve-out portion of their Hawaii Quest Expanded (QEx). The mental health portion is now under the fee-for-service model.
- Massachusetts The State Medicaid Enrollment increase was due to the economy and the unemployment rate.
- Michigan North Country CMH⁶ is now Northern Affiliation⁶.
- Mississippi Due to the inclusion of the 1902(a)(70) NEMT program, the State has managed care enrollment.
- Missouri Mercy Care Plus² is now Molina Healthcare of Missouri². The State Medicaid Managed Care Enrollment is higher than normal due to the inclusion of the 1902(a)(70) NEMT program.
- Nebraska Mercy Care Plus plan² is now Molina Healthcare of Missouri².
- New Jersey The State Medicaid Enrollment increase was due to the economy and unemployment rate.
- New York The 1115 Expansion Enrollment decrease was due to the State aligning the Medicaid Resource Level to the Family Health Plus (FHP) Level from \$3,000 to \$13,000. The State Medicaid Enrollment increase was due to the economy. Care Plus Health Plan² is now AmeriGroup². CarePlus Connections¹⁴ is now AmeriGroup Community Connections¹⁴. Suffolk Health Plan² was bought out by Neighborhood Health Providers².
- North Carolina The State Medicaid Enrollment and State Medicaid Managed Care Enrollment increases
 were due to statewide outreach efforts, the economy, and the inclusion of the CHIP Expansion enrollment.
- Ohio The State Medicaid Enrollment increase was due to economy and the unemployment rate. Buckeye Community Health Plan¹, CareSource¹, Molina Healthcare of Ohio¹, Unison Health Plans of Ohio¹, and WellCare of Ohio¹ were defined as Medicaid MCO but changed their status to Commercial MCO.
- Pennsylvania The total transportation enrollment for Logisticare Solutions, LLC¹¹ of 34,978 for 2008 reporting period was incorrectly.
- Rhode Island Neighborhood Health Plan of Rhode Island² was operating under 1115(a) and 1915(a) authorities but it's currently only operating under 1115(a).
- South Carolina Total Carolina Care Inc.² is now Absolute Total Care². Amerigroup Community Care² merged with Absolute Total Care². Logisticare and MTM are the two transportation brokers under the 1902(a)(70). The State was unable to accurately separate the number of enrollees in Logisticare and MTM; therefore, the total number of enrollees of 683,966 were divided with 2/3 in LogistiCare and 1/3 in MTM.

- South Dakota The South Dakota Dental Program does not operate under any waiver authority or managed care entity type. This program solely operates under the authority of the South Dakota State Plan. At the State's request, it will no longer be reported in this report.
- Tennessee Volunteer State Health Plan (BlueCare)¹ was divided into 2 separate regions Volunteer State Health Plan (BlueCare)² East and Volunteer State Health Plan (BlueCare)² West. AmeriGroup Community Care², Volunteer State Health Plan (Bluecare) East², Volunteer State Health Plan (Bluecare) West² were defined as Commercial-only MCO but changed their status to Medicaid-only MCO. TennCare Select⁴ is now Volunteer State Health Plan (TennCare Select)⁴. For reporting purposes, TennCare Select plan enrollment is incorporated under the Medical-only PIHP category.
- Texas The State Medicaid Enrollment increase was due partly to the Women's Health Program and normal growth.
- ¹ Commercial MCO
 ² Medicaid-only MCO
 ³ PCCM
 ⁴ Medical-only PIHP
 ⁵ Medical-only PAHP
 ⁶ Mental Health PIHP
 ⁷ Mental Health PAHP
 ⁸ Dental PAHP
 ⁹ PACE
 ¹⁰ Disease Management PAHP
 ¹¹Transportation PAHP
 ¹² Other
 ¹³MH/SUD PIHP
 ¹⁴ Long-Term-Care PIHP

- Arkansas Total Life Healthcare⁹ is a new PACE organization.
- California Life Circles⁹ and Comprehensive Senior Care Corporation⁹ are new PACE organizations.
- Colorado Rocky Mountain PACE⁹ and VOANS PACE⁹ are new PACE organizations.
- District of Columbia Medical Transportation Management¹¹ is a new transportation PAHP under the Non-Emergency Medical Transportation Program.
- Florida Prestige Health Choice² and Molina Health Care of Florida² are new MCO plans under the Managed Health Care program. Alternative Medicine Integration¹⁰, CareMark¹⁰, and Hemophilia of the Sunshine State¹⁰ are new Disease Management PAHP plans under the Managed Health Care program. Managed Care of North America⁸ is a new Dental PAHP under the Managed Health Care Program. Molina Health Care of Florida (Reform)¹ is a new plan under Florida Medicaid Reform program.
- Hawaii Maui PACE⁹ is a new PACE organization. Evercare¹ and Ohana¹ are new MCO plans.
- Illinois Meridian Health Plan² is a new MCO plan under the Voluntary Managed Care program.
- Iowa Sioux PACE⁹ is a new PACE organization.
- Maryland AMERIGROUP-PAC⁵ and Priority Partners –PAC⁵ are new medical-only PAHP plans under the HealthChoice program.
- Michigan Health Kids Dental⁸ is a new Dental PAHP plan under Healthy Kids Dental program.
- Montana Billings Clinic ⁹ is a new PACE organization.
- Nevada Amerigroup Community Care² is a new MCO plan under the Mandatory Health Maintenance Program.
- New Jersey LIFE St. Francis⁹ and LIFE at Lourdes⁹ are new PACE organizations.
- New Mexico AMERIGROUP Community Care of New Mexico, Inc.¹ and Evercare of New Mexico¹ are new MCO plans under the Coordinated Long-term Care Services program. Blue Cross Blue Shield of New Mexico¹ is a new MCO plan under the NEW MEXICO SALUD! program.
- New York Senior Whole Health/Medicaid Advantage Plus¹⁴ is a new LTC PIHP under the F-SHRP Medicaid Advantage program. Total Senior Care⁹ is a new PACE Organization. Health Plus² is a new MCO plan under the Federal-State Health Reform Partnership (F-SHRP) program. NYPS Catholic Health Plan 1199¹ is a new MCO plan under the Partnership Plan Medicaid Managed Care Program.
- North Dakota Northland PACE⁹ is a new PACE organization.
- North Carolina Piedmont Senior Care⁹ and Elderhaus⁹ are new PACE organizations.
- Oklahoma Cherokee Elder Care⁹ is a new PACE organization.

- Tennessee SXC Health Solutions¹² is a new plan under TennCare program. Volunteer State Health Plan (Bluecare) was broken into regions – AmeriChoice – West TN² and Volunteer State Health Plan (Bluecare) – East² are new plans under TennCare program.
- Wisconsin Gundersen Lutheran Health Plan¹ and Physicians Plus Health Plan¹ are new MCO plans under the BadgerCare Plus program. Care Wisconsin First, Inc.¹⁴, CHP-LTS, Inc., Community Care of Central Wisconsin¹⁴, Community Care, Inc.¹⁴, Lakeland Care District¹⁴, Milwaukee County Dept. on Aging¹⁴, Northern Bridges¹⁴, Southern Family Care Alliance¹⁴, and Western Wisconsin Cares¹⁴ are new Long Term Care PIHP plans under the Family Care program. Partnership Health Plan Inc.¹ is a new MCO plan under the Wisconsin Partnership Program.

¹ Commercial MCO
 ² Medicaid-only MCO
 ³ PCCM
 ⁴ Medical-only PIHP
 ⁵ Medical-only PAHP
 ⁶ Mental Health PIHP
 ⁷ Mental Health PAHP
 ⁸ Dental PAHP
 ⁹ PACE
 ¹⁰ Disease Management PAHP
 ¹¹ Transportation PAHP
 ¹² Other
 ¹³ MH/SUD PIHP
 ¹⁴ Long-Term Care PIHP

- Florida Pediatric Associates (Reform)⁴ terminated under the Florida Medicaid Reform program. Vista Health Plan of South Florida¹, Community Based Care Partnership⁶, and Buena Vista¹ were terminated under the Managed Health Care program. StayWell (Reform)¹ was terminated under the Florida Medicaid Reform program.
- Hawaii Summerlin¹ was terminated under the Hawaii Quest Expanded (QEx) program.
- Iowa Coventry HealthCare¹ plan was terminated under the Iowa Medicaid Managed Care program.
- Nevada Anthem Blue Cross Blue Shield Partnership¹ plan was terminated under the Mandatory Health Maintenance program.
- New York Manhattan PHSP/CenterCare², NY Presbyterian Hospital Health Plan¹, and Preferred Care¹ were terminated under the Federal-State Health Reform Partnership (FSHRP), Partnership-Family Health Plus, and Partnership Plan Medicaid Managed Care Program.
- Ohio Anthem Blue Cross Blue Shield Partnership Plan² was terminated under the State Plan Amendment for Ohio's Full-Risk Managed Care Program.
- Puerto Rico COSVIMed¹ and MAPFRE¹ were terminated under the Medicare Platino program.
- Tennessee First Health Services Corporation¹², Preferred health Partnership/PHP², TLC Family Healthplan², Unison Health Plan-BHHP¹, UAHC Health Plan of Tennessee², Inc, Tennessee Behavioral Health¹³ plans were terminated under the TennCare program.
- Texas Evercare of Texas² was terminated under ICM program.
- Washington United Healthcare Services Inc.¹⁰ was terminated under the Chronic Care Management Program (CCMP).

- ² Medicaid-only MCO
- ³ PCCM
- ⁴ Medical-only PIHP
- ⁵ Medical-only PAHP
- ⁶ Mental Health PIHP
- ⁷Mental Health PAHP
- ⁸ Dental PAHP
- ⁹ PACE
- ¹⁰Disease Management PAHP
- ¹¹Transportation PAHP
- ¹² Other
- ¹³MH/SUD PIHP
- ¹⁴ Long-Term Care PIHP

¹ Commercial MCO

Medicaid Managed Care Enrollment Report Glossary as of June 30, 2009

Terms used in "Managed Care Entity" column

- Primary Care Case Management (PCCM) Provider is a provider (usually a physician, physician group practice, or an entity employing or having other arrangements with such physicians, but sometimes with such physicians, but sometimes also including nurse practitioners, nurse midwives, or physician assistants who contracts directly with the State to locate, coordinate, and monitor covered primary care (and sometimes additional services). This category also includes those PIHPs that contract with the State as "primary care case managers."
- Commercial Managed Care Organization (MCO) A Commercial MCO is a health maintenance organization, an eligible organization with a contract under §1876 or a Medicare+Choice organization, a provider sponsored organization or any other private or public organization, which meets the requirements of §1902(w). A Commercial MCO provides comprehensive services to both Medicaid and commercial and/or Medicare.
- Medicaid-only Managed Care Organization (MCO) A Medicaid-only MCO provides comprehensive services to only Medicaid beneficiaries, not to commercial or Medicare enrollees.
- Health Insuring Organization (HIO) A HIO is a managed care entity which, by law, is exempt from certain rules governing MCO program operation such as the requirement for beneficiaries to have a choice of at least two managed care entities in mandatory programs.
- Prepaid Inpatient Health Plan (PIHP) A PIHP is a prepaid inpatient health plan that provides less than comprehensive services on an at-risk or other than state plan reimbursement basis; and provides, arranges for, or otherwise has responsibility for the provision of any inpatient hospital or institutional services. {Comprehensive services are define in 42 CFR 438.2} There are several types of PIHPs that States use to deliver a range of services. For example, a Mental Health (MH) PIHP is a managed care entity that provides only mental health services.
- Prepaid Ambulatory Health Plan (PAHP) A PAHP is a prepaid ambulatory health plan that provides less than comprehensive services on an at-risk or other than state plan reimbursement basis, and does not provide, arrange for, or otherwise have responsibility for the provision of any inpatient hospital or institutional services. {Comprehensive services are defined in 42 CFR 438.2} There are several types of PAHPs that States use to deliver a range of services. For example, a Dental PAHP is a managed care entity that provides only dental services.
- **Program for All-inclusive Care for the Elderly (PACE)** program that provides prepaid, capitated comprehensive, health care services to the frail elderly.
- **Other** The structure of the managed care plan is not considered a PCCM, PIHP, PAHP, Commercial MCO, Medicaid-only MCO, HIO, or PACE.

Terms used in "Reimbursement Arrangement" Column

- **Risk-based Capitation** –The managed care entity is paid for providing services to enrollees primarily through capitation. (There may be other payments under the contract such as incentive arrangements or risk sharing.)
- Non-risk Capitation The managed care entity is paid for providing services to enrollees through capitation, but payments are settled at the end of the year at amounts that do not exceed the FFS cost for services actually provided, plus an amount for administration.
- Fee-For-Service (FFS) The managed care entity is paid for providing services to enrollees solely through fee-for service payments plus in most cases, a case management fee.
- **Other** The managed care entity is providing services to enrollees through means other than through capitation or fee-for-service reimbursements.